

# CPA

**Certified Public Accountant Examination** 

Stage: Foundation F1

Subject Title: F1.3 Financial Accounting

Study Manual





# **BLANK**

# INSTITUTE OF CERTIFIED PUBLIC ACCOUNTANTS OF RWANDA

# Foundation F1

## F1.3 FINANCIAL ACCOUNTING

#### First Edition 2012

This study manual has been fully revised and updated in accordance with the current syllabus.

It has been developed in consultation with experienced lecturers.

#### © iCPAR

#### All rights reserved.

The text of this publication, or any part thereof, may not be reproduced or transmitted in any form or by any means, electronic or mechanical, including photocopying, recording, storage in an information retrieval system, or otherwise, without prior permission of the publisher.

Whilst every effort has been made to ensure that the contents of this book are accurate, no responsibility for loss occasioned to any person acting or refraining from action as a result of any material in this publication can be accepted by the publisher or authors. In addition to this, the authors and publishers accept no legal responsibility or liability for any errors or omissions in relation to the contents of this book.

# **BLANK**

# **Contents**

Study Unit	Title		Page
	Introduction to	the Course	9
	<b>SECTION 1:</b>	GENERAL FRAMEWORK OF ACCOUNTING	
1		work of Accounting	13
	Introduction		14
		f Financial Statements	14
	Users of Financi		14
		Economic Decisions	15
	_	Characteristics of Financial Information	15
	-	Financial Statements	16
		f Financial Position	16 16
		f Comprehensive Income f Changes in Equity	16
	The Cash Flow S		17
		ancial Statements	17
		Financial Statements	18
	_	Financial Statements	18
		ost Convention/System	19
		Profession and the Role of the Accountant	20
2	Regulatory & N	Jon Regulatory Framework	23
	Generally Accep	eted Accounting Policies (GAAP)	24
	-	Framework – Non Statutory	24
	The Regulatory	Framework – Statutory	28
	<b>SECTION 2:</b>	BOOK-KEEPING	
3	Double Entry,	Trial Balance, Statement of Financial Position	31
	Books of Origina	•	32
	Nominal Ledger		37
	Double Entry		39
	The Accounting	•	39
		f Comprehensive Income	41
		f Financial Position	43
		ransaction on a Statement of Financial Position	44 52
	• •	ture and Revenue Expenditure	53 54
	Questions / Solu	HOIIS	54
4	Accruals and P	= 7	73
	Accruals and Pro	- ·	74
	Questions / Solu	tions	77

<b>Study Unit</b>	Title	Page
5	Trade Receivables, Bad Debts and Provisions	81
	Provisions	82
	Trade Receivables, Bad Debts, Bad Debts Recovered and Provisions	82
	Other Provisions	87
	Provisions for Discounts Allowed	87
	Provisions for Discounts Received Questions / Solutions	88 91
6	Control Accounts	95
v	Control Accounts	96
	Trade Receivables Control Account	97
	Trade Payables Control Account	99
	Questions / Solutions	100
7	Bank Reconciliation Statements	107
	The Cash Book and Bank reconciliation Statement	108
	Bank Reconciliations Questions / Solutions	111
	Questions / Solutions	113
8	Suspense Accounts	119
	Suspense Accounts	120
	Example	120
	Errors not affecting the Trial Balance	121
	Questions / Solutions	121
	The Journal Operations / Solutions	123 125
	Questions / Solutions	123
	SECTION 3: ACCOUNTING TREATMENT OF IDENTIFIED IAS'S	
9	IAS 1 – Presentation of Financial Statements	131
	Objective	133
	Purpose of Financial Statements	133
	Components of Financial Statements	133
	Financial Review by Management	133
	Structure, Content and Reporting	134
	Definitions	134
	Statement of Financial Position Format	134
	Example 1 – Statement of Financial Position	136
	The Statement of Comprehensive Income	137
	Function of Expenditure Method	137
	Nature of Expenditure Method Changes in Inventories of Finished Goods and Work in Progress	137 138
	A DADVES OF HIVEHOLIES OF FILISHED CHOODS AND WORK IN PROGRESS	וארו

<b>Study Unit</b>	Title	Page
	Raw Materials and Consumables Used	138
	Information to be presented either on the face of the Statement of Comprehensive Income or in the notes	139
	Statement of Changes in Equity	142
	Statement of Recognised Income and Expense	142
	Disclosure of Significant Accounting Policies	143
	Questions / Solutions	143
10	IAS 2 – Inventories	149
	Introduction - Inventories	150
	Definitions	150
	Measurement	151
	Disclosure	151
	Methods of Costing	152
11	IAS 8 – Accounting Policies, Changes in Accounting Estimates & Errors	155
	Introduction	156
	Definitions	156
	Accounting Policies	156
	Changes in Accounting Policies	157
	Disclosure – Change in Accounting Policies	157
	Changes in Accounting Estimates	158
	Disclosure – Changes in Accounting Estimates	159
	Errors	159
	Disclosure – Prior Period Errors	159
12	IAS 10 – Events after the Reporting Period	161
	Objective	162
	Definitions	162
	Recognition & Measurement	162
	Dividends	163
	Going Concern	163
	Disclosure	163
13	IAS 16 – Property, Plant and Equipment	165
	Objective	166
	Definitions	166
	Depreciation	166
	Accounting for Depreciation	167
	Disposal of Property, Plant and Equipment	171
	Ledger Accounts and Journal Entries	171
	Recognition & Measurement	174
	Disclosure	176
	Examples	177

<b>Study Unit</b>	Title	Page
14	IAS 18 - Revenue	181
	Objective	182
	Definitions	182
	Recognition & Measurement	182
	Sale of Goods	183
	Rendering of Services	183
	Interest, Royalties and Dividends	183
	Disclosure	184
15	IAS 20 – Government Grants	185
	Objective	186
	Basic Concepts	186
	Definitions	186
	Types of Grant Available	187
	Accounting Treatment	187
	Disclosure	189
	Repayment of Grants	189
	Grant Recognition	190
16	IAS 37 – Provisions, Contingent Liabilities and Contingent Assets	191
	Objective	192
	Definition	192
	Recognition	193
	Measurement	193
	Changes in Provisions	194
	Uses of Provisions	194
	Application of Recognition and Measurement Rules	194
	Disclosure	195
	Examples – Recognition	196
17	IAS 38 – Intangible Assets	199
	Objective	200
	Definition	200
	Recognition and Measurement	200
	Internally Generated Intangible Asset	200
	Acquisition of Intangible Assets	201
	Accounting for Development Expenditure	201
	Accounting for Research Expenditure	201
	Amortisation	202
	Disclosure	202
18	IAS 40 – Investment Property	203
	Objective	204
	Definitions	204
	Recognition	204

Study Unit	Title	Page
	Measurement at Recognition	204
	Measurement after Recognition	204
	Transfers	205
	Disclosure	205
	SECTION 4: PREPARATION OF FINANCIAL STATEMENTS FOR DIFFERENT FORMS OF BUSINESS ENTITY	
19	Sole Traders	207
	Preparing Financial Statements for Different Forms of Business Entity	208
	Sole Trader Accounts - Introduction	209
	Two Approaches in Preparing Accounts	210
	Double Entry Approach	210
	Question / Solution	214
	Single Entry Approach	217
	Question / Solution	217
	Use of Ratios	219
	Question / Solution	220
20	Company Accounts 1	225
	Introduction – Statement of Comprehensive Income	226
	Dividends	227
	Transfer to Reserve	227
	Statement of Financial Position	227
	Share Capital	227
	Corporation Tax / Income Tax Expense	228
	Issue of Shares	230
	Ultra Vires	235
	Returns, Statutory Books, Director's Reports, Notices, Resolutions and Accounts to be Filed	236
21	Company Accounts	243
	Introduction	244
	Preparation of Limited Company Accounts	257
	Sample Questions / Solutions	258
	Questions / Solutions	264
22	Income and Expenditure	279
	Introduction – Income and Expenditure Accounts	280
	Sources of Income	280
	Expenditure	283
	Statement of Financial Position	283
	Question / Solution	283

<b>Study Unit</b>	Title	Page
	SECTION 5: INTERPRETATION OF FINANCIAL STATEMENTS	
23	IAS 7 – Cash Flow Statements	287
	Objective	288
	Operating Activities	288
	Investing Activities	288
	Financing Activities	289
	Reporting Cash Flows from Operating Activities	289
	Worked Examples	291
	Disposal of a Tangible Net Asset	297
	Taxation	298
	Dividends	298
	Worked Example	298
24	Ratio Analysis & Interpretation of Financial Statement	303
	General	304
	Ratios on Return on Capital	305
	Ratios of Profitability	305
	Ratios of Activity	307
	Ratios of Liquidity	310
	Ratios of Leverage / Gearing	311
	Limitations of Ratio Analysis	313
	Summary	313
	Checklist	314
25	Manufacturing Accounts	317
	General	318
	Divisions of Costs	318
	Worked Example	319
26	IPSAS – International Public Sector Accounting Standards	323
	Introduction	324
	IPSAS 1	326
	IPSAS 2	327
	IPSAS 12	328
	IPSAS 3	329
	IPSAS 14	330
	IPSAS 17	331
	IPSAS 31	334
	IPSAS 16	335
	IPSAS 19	336
	IPSAS 9 & 23	337

## INTRODUCTION TO THE COURSE

**Stage:** Foundation F1.3

**Subject Title:** Financial Accounting

#### Aim

The aim of this subject is to ensure that students understand the role, function and basic principles of financial accounting and master the rules of double entry bookkeeping. They also develop the ability to prepare, analyse and report on financial statements for basic reporting entities in accordance with International Financial Reporting Standards (IFRSs).

Financial Accounting as an Integral Part of the Syllabus:

The concepts and principles learnt in this subject are an essential foundation for the later studies of *Financial Reporting, Advanced Financial Reporting, Auditing and Audit Practice and Assurance Services*.

#### **Learning Outcomes**

On successful completion of this subject students should be able to:

- Identify the users of financial accounts and explain their requirements.
- Discuss and explain accountancy concepts and principles.
- Apply the principles and procedures of double entry bookkeeping.
- Prepare and present financial statements for sole traders, limited companies, and other organisations in accordance with current standards.
- Discuss, explain and apply the accounting treatment of non-current assets, current assets, events after the reporting period and contingencies in accordance with IFRS.
- Prepare and present statements of cash flow and interpret and reconcile the movements in cash balances.
- Analyse and interpret financial statements and prepare accounting information for management control and decision-making.

## Syllabus:

#### 1. Accounting Framework

- Terminology, concepts, conventions. The purpose of accounting information and its communication.
- The users of financial accounts, statements and their requirements.
- Nature, principles and scope of financial accounting and its limitations.
- The accounting profession and the role of the accountant.
- The ethics and independence of the accounting profession.
- The regulatory environment.
- The nature, role and significance of IASs, IFRSs and IPSAS.

#### 2. Book-Keeping

- Principles and procedures.
- Original entry, double entry, supporting records, bank accounts and reconciliation statements. Cash accounts, control accounts, trial balance, adjusting journal entries.
- Allocation of expenditure and income between capital and revenue, and the treatment of reserves, provisions, accrued expenditure and payments in advance.

#### 3. Accounting, Treatment of the following IAS's:

- International Accounting Standards:-
  - Presentation of Financial Statements
  - Inventories
  - Accounting Policies, changes in accounting estimates and errors
  - Events after the Reporting Period
  - Property, Plant & Equipment
  - Revenue
  - Government Grants
  - Provisions, Contingent Liabilities and Contingent Assets
  - Intangible Assets
  - Investment Property
  - Cash Flow Statements

# 4. Preparing Financial Statements for Different Forms of Business Entities

- Limited companies in a form suitable for publication or internal use
- Unlimited companies
- Sole Traders- including incomplete record situations.
- Companies
  - Allotments, issue of shares.
  - Preparation of limited company accounts to include statements of comprehensive income and statements of financial position in accordance with standard international accounting practice.
- Preparation of accounts in relation to:
  - Clubs or Societies
  - Government organisations
  - Non profit-making organisations
  - Manufacturing Accounts

## 5. Interpretation of Financial Statements

- Statements of cash flow (for single entities only). Construction interpretation and reconciliation of movements in cash balances in accordance with the IFRS regime.
- Analysis and interpretation of financial statements and drafting reports thereon. Preparation of accounting information for management control and decision-making.

# **BLANK**

## **Study Unit 1**

## The General Framework of Accounting

#### **Contents**

A.	Introduction
В.	The Objective of Financial Statements
C.	Users of Financial Statements
D.	Stewardship and Economic Decisions
Е.	The Qualitative Characteristics of Financial Information
F.	Components of Financial Statements
G.	The Statement of Financial Position
н.	The Statement of Comprehensive Income
I.	The Statement of Changes in Equity
J.	The Cash Flow Statement
K.	Elements of Financial Statement
L.	Recognition in Financial Statements
М.	Measurement in Financial Statements
N.	The Historical Cost Convention/System
О.	The Accounting Profession and the Role of the Accountant

#### A. INTRODUCTION

Financial accounting is a branch of economics. It involves gathering, recording, summarising and presenting information to the various users of financial information.

#### B. THE OBJECTIVE OF FINANCIAL STATEMENTS

The objective of financial statements is to provide information about the financial position, performance and changes in financial position of an entity that is useful to a wide range of users in making economic decisions.

**Financial position** reveals information about the economic resources that an entity controls, its financial structure, its liquidity and solvency and its ability to change. This information is contained in the Statement of Financial Position. Changes in financial position are revealed in a Cash Flow Statement.

**Financial Performance** means the return obtained on the resources which the entity controls. This information can be extracted from the profit and loss account. In International Accounting the profit and loss account is referred to as the Statement of Comprehensive Income.

#### **The Reporting Entity**

Financial Statements report on all of the activities and resources under the control of the entity that has prepared them whether it is a sole trader, a club or society or a limited company.

#### C. USERS OF FINANCIAL STATEMENTS

Users of financial statements include the following:

#### (a) Existing and potential shareholders

Information is required in relation to profit, dividends, trends and prospects in connection with share price.

#### (b) Loan Creditors

Information is required in relation to liquidity and to highlight the risk of non-payment.

(c) **Business Contact Group** i.e. suppliers, customers, competitors and merger/acquisition situations. Information is required to ensure ability to pay debts, continuity of supply and trade information.

#### (d) Analysts and investors

Information on performance, trends and prospects is required for clients

#### (e) Government

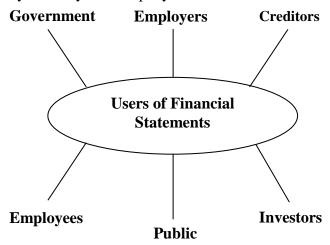
Information is required as a base for taxation and to ensure compliance with company law

#### (f) **Employees**

Information about employment security and to assist with collective pay bargaining

#### (g) Public

Any member of the public may require details of the contribution to the local and national economy made by the company and the environmental impact.



#### D. STEWARDSHIP AND ECONOMIC DECISIONS

Stewardship entails the safekeeping and proper use of an entity's resources and their efficient and profitable use. Existing investors assess <u>management's stewardship</u> in order to decide whether to seek a change in management or to change the level of their shareholding in the entity.

# E. THE QUALITATIVE CHARACTERISTICS OF FINANCIAL INFORMATION

In deciding what information should be included in financial statements, when it should be included and how it should be presented, the aim is to ensure that financial statements yield useful information. Financial information is useful if it is:

Relevant

- If it has the ability to influence the economic decisions of users and is provided in time to influence those decisions

Reliable

- Reliability is characterised by:
  - Faithful representation
  - Substance over form recognition of the economic substance of a transaction over its legal form
  - Neutrality free from bias
  - Prudence a degree of caution in making estimates in conditions of uncertainty
  - Completeness an omission can cause information to be false or misleading

#### Comparable

- It enables users to discern and evaluate similarities in, and differences between, the nature and effects of transactions and other events over time and across different reporting entities.

# Understandable - Its significance can be perceived by users who have a <u>reasonable knowledge</u> of business and economic activities and accounting and a willingness to study with reasonable diligence the information provided.

If a conflict arises between these characteristics, a trade-off needs to be found that still enables the objective of financial statements to be met. For example, if the information that is the most relevant is not the most reliable and vice versa, it will usually be appropriate to use the item of information that is the most relevant of those that are reliable.

Financial information with the above characteristics will be most useful to the users of financial statements. In deciding whether to present financial information separately in the financial statements the accountant must assess the information's ability to influence economic decisions it is considered to be material and should be presented separately in the financial statements.

#### F. COMPONENTS OF FINANCIAL STATEMENTS

The primary financial statements are currently:

- (a) Trading Profit and Loss Account/the Statement of Comprehensive Income
- (b) A Statement of Changes in Equity
- (c) The Statement of Financial Position
- (d) The Cash Flow Statement

Notes to these primary financial statements are used to amplify and explain the primary statements. The notes on primary financial statements form an integral part of the financial statements.

#### G. THE STATEMENT OF FINANCIAL POSITION

This is a financial statement of the assets, liabilities and ownership interests drawn up at a particular point in time. This point in time for the annual financial statement is referred to as the entity's year end.

# H. THE STATEMENT OF COMPREHENSIVE INCOME (PROFIT & LOSS)

The Statement of Comprehensive Income details the trading results for the period. It details the Revenue earned and the expenses incurred.

#### I. THE STATEMENT OF CHANGES IN EQUITY

A statement of changes in equity shows the following items:

Net profit/loss for the period

- Gains/losses recognised directly in equity e.g. surplus on revaluation of land and buildings
- Cumulative effect of changes in accounting policy and the correction of fundamental errors (per IAS 8, which will be dealt with in a later chapter)
- Capital transactions with owners, for example, dividend payments share issue.
- Accumulated profit/loss
  - At start of the year
  - Movement for year
  - At end of year
- Reconciliation between carrying amount at the start and end of the year for:
  - Each class of equity
  - Share premium
  - Each reserve

#### J. THE CASH FLOW STATEMENT

This statement shows the increase or decrease in the amount of cash/cash equivalents the entity has generated since the previous year end.

#### K. ELEMENTS OF FINANCIAL STATEMENTS

Financial statements need to reflect the effects of transactions and other events on the reporting entity's financial performance and financial position. This involves a high degree of classification and aggregation. Order is imposed on this process by specifying and defining the classes of items – the elements – that encapsulate the key aspects of the effects of those transactions and other events. The main elements and their definitions are as follows:

- **Assets** a resource controlled by an entity as a result of past events from which future economic benefits are expected to flow. Assets are broken down between current assets and non-current assets (formerly known as fixed assets).
- **Liabilities** present obligations of the entity arising from past events, settlement of which is expected to result in an outflow of resources embodying economic benefits. Liabilities are broken down between current liabilities and non-current liabilities.
- **Equity** the residual interest in the assets of the entity after deducting all its liabilities.
- **Income** increases in economic benefits in the form of inflows of assets or decreases of liabilities that result in increases in equity.
- **Expenses** decreases in economic benefits in the form of outflows of assets or incurrence of liabilities that result in decreases in equity.

#### > Assets

<u>Future Economic Benefits</u> – If an item does not generate future economic benefits it is not an asset. There must be evidence that cash will be received in the future.

<u>Controlled by an Entity</u> – Though ownership is not essential control is a vital element. Control means the ability to restrict use.

<u>Past Transactions or Events</u> – The transaction or event must be in the past before an asset can arise. Access to economic benefits obtained after the Statement of Financial Position date cannot constitute an asset.

#### Liabilities

<u>Obligations</u> – These may be legal or constructive. A legal obligation derives from a contract, legislation or other operation of law. A constructive obligation derives from the entity's actions e.g. refunds to dis-satisfied customers.

<u>Transfer of Economic Benefits</u> – This normally represents a transfer of cash but could involve the exchange of an asset e.g. trade in of a motor vehicle.

Obligations that are not expected to result in a transfer of economic benefits e.g. the guarantee of a loan, are referred to as contingent liabilities

Past Transactions or Events – The transaction or event must be in the past.

#### L. RECOGNITION IN FINANCIAL STATEMENTS

The objective of financial statements is achieved to a large extent by showing in the primary financial statements, in words and by a monetary amount, the effects that transactions and other events have on the elements. This process is known as recognition.

For example, if the effect of a transaction is to create a new asset or liability or to add to an existing asset or liability, that new asset or liability or addition will be recognised in the Statement of Financial Position if there is sufficient evidence that it exists and it can be measured reliably enough as a monetary amount. A gain or loss will be recognised at the same time, unless there has been no change in the total net assets or the whole of the change is the result of capital contributions or distributions.

#### M. MEASUREMENT IN FINANCIAL STATEMENTS

In order that an asset or liability can be recognised, it needs to be assigned a monetary carrying amount. Two measurement bases could be used for this purpose:

- <u>Historical Cost</u> which is the <u>lower</u> of cost and recoverable amount (as defined below) *Or*
- Current Value which is the lower amount of replacement cost and recoverable amount.

Most assets and liabilities arise from arm's length transactions. In such circumstances and regardless of the measurement basis used, the carrying amount assigned on initial recognition will be the transaction cost.

The carrying amounts derived from the two bases will usually change after initial recognition, making it necessary to decide which basis to use. The approach adopted by many entities involves measuring some Statement of Financial Position categories at historical cost and some at current value. Although this is often referred to as the modified historical cost basis, it is more accurately referred to as the mixed measurement system.

It is envisaged that the measurement basis used for a category of assets or liabilities will be determined by reference to factors such as the objective of financial statements, the nature of the assets or liabilities concerned and the particular circumstances involved. It is also envisaged that a separate decision as to the appropriate measurement basis will be taken for each Statement of Financial Position category. That decision will need to be kept under review as accounting thought, access to markets, and circumstances change.

Whatever the measurement base chosen, the carrying amount may need to be changed from time to time. This process is known as re-measurement.

- When historical cost measure is used, re-measurements are necessary to ensure that items are stated at the lower of cost and recoverable amount.
- When a current value is used, re-measurements are necessary to ensure that items are stated at up to date current value.

Re-measurements will be recognised only if there is sufficient evidence that the monetary amount has changed and the new amount can be measured with sufficient reliability.

Recoverable amount is the higher of realisable value and value in use. Realisable value is the amount that could be obtained by selling the asset in an orderly disposal. Value in use is the present discounted value of the future cash flows obtainable as a result of an asset's continued use, including those resulting from its ultimate disposal.

#### N. THE HISTORICAL CONVENTION/SYSTEM

Conventionally, financial accounts are based on historical cost – which is assets/liabilities recorded in the Statement of Financial Position at their cost of acquisition. Expenses are charged against revenues in determining profit based upon historic cost of assets used in generation of the revenues.

#### **Advantages of Historical Cost Accounting:**

- (a) Consistent with fundamental accounting concepts
- (b) Objective and the information it produces is easily verified.
- (c) Simple and inexpensive to record the information.
- (d) Easily understood by the users of financial statements.

#### **Disadvantages of Historical Cost Accounting:**

- (a) Assets values unrealistic, in particular land and buildings.
- (b) Comparisons over time meaningless.

(c) Maintenance of the physical substance of business ignored.

# O. THE ACCOUNTING PROFESSION AND THE ROLE OF THE ACCOUNTANT

Professional independence is a concept fundamental to the accountancy profession. It is essentially an attitude of mind characterised by **integrity** and an objective approach to professional work. A practising member should both be and appear to be, in each professional assignment he undertakes, free of any interest, which might be regarded, whatever its actual effect, as being incompatible with objectivity. The fact that this is self-evident in the exercise of the reporting function must not obscure its relevance in respect of other professional work. Accountants cannot avoid external pressures on their integrity and objectivity in the course of their professional work, but they are expected to resist these pressures. They must, in fact, retain their integrity and objectivity in all phases of their practice and, when expressing "opinions" on financial statements avoid involvement in situations that would impair the credibility of their independence in the minds of reasonable people familiar with the facts.

The accountancy profession exists to ensure that all interested parties entitled to knowledge of certain facts have those facts presented objectively. That is the essence of high professional standards and is as appropriate to the accountant in commerce and industry as to the accountant in public practice. Anything, which tends to impair or might appear to impair objectivity, in relation to any particular assignment or client must cast grave doubt on the propriety of the accountant acting in the assignment for the client in question. Examples of undesirable financial involvement are

- An accountant should not make a loan to a client or guarantee a client's overdraft
- A loan should not be accepted from a client
- An accountant should not give advice to a client, where such advice, if acted upon
  would result in receipt of commission by the accountant, unless the client is made aware
  of the receipt of such commission

It is undesirable that a practice should derive too great a part of its professional income from one client or group of connected clients. A practice, therefore, should endeavour to ensure that the recurring fees paid by one client or group of connected clients do not exceed 10% of the gross fees of the practice or, in the case of a member practising part-time, 10% of his gross earned income. It is recognised that a new practice seeking to establish itself or an old practice running itself down may well not, in the short term, be able to comply with this criterion. If a member is dependent for his income on the profits of any one office within a practice and the gross income of that office is regularly dependent on one client or a group of connected clients for more than 10% of its gross fees, a partner from another office of the practice should take final responsibility for any report made by the practice on the affairs of that client.

The conduct towards which an accountant should strive is embodied in six broad principles stated as affirmative *Ethical Principles*:-

#### 1. Independence, Integrity and Objectivity

An accountant should maintain his/her integrity and objectivity and, when engaged in the practice of public accounting, be independent of those he/she serves

#### 2. Competence and Technical Standards

An accountant should observe the profession's technical standards and strive continually to improve this competence and the quality of his/her services

#### 3. Responsibilities to Clients

An accountant should be fair and candid with his/her clients and serve them to the best of his/her ability, with professional concern for their best interests, consistent with his/her responsibilities to the public

#### 4. Responsibilities to Colleagues

An accountant should conduct himself/herself in a manner, which will promote cooperation and good relations among members of the profession

#### 5. Other Responsibilities and Practice

An accountant should conduct himself/herself in a manner, which will enhance the stature of the profession and its ability to serve the public

#### 6. Responsibility of Members Not In Practice

An accountant not in practice must uphold the standards and etiquette of the profession

The foregoing Ethical Principles are intended as a broad guideline. They constitute the philosophical foundation upon which the professional conduct of accountants is based.

# **BLANK**

# **Study Unit 2**

# Regulatory & Non-Regulatory Framework

#### **Contents**

- A. Generally Accepted Accounting Principles (GAAP)
- B. The Regulatory Framework Non Statutory
- **C.** The Regulatory Framework Statutory

#### A. GENERALLY ACCEPTED ACCOUNTING PRINCIPLES (GAAP)

The phrase Generally Accepted Accounting Principles is a technical accounting term that encompasses the conventions, rules and procedures necessary to define accepted accounting practice at a particular time. It includes not only broad guidelines of general application, but also detailed practices and procedures. These conventions, rules and procedures provide a standard by which to measure financial presentations.

GAAP includes the requirements of the Companies Acts and accounting standards. It also includes acceptable accounting treatments whether or not they are set out in law and accounting standards.

#### **Sources of GAAP**

The main sources of GAAP are:

- (a) Company Law
- (b) International and Local Accounting Standards
- (c) Stock Exchange Requirements
- (d) The International Framework for the preparation and presentation of financial statements.
- (e) Any other generally accepted concepts and principles e.g. the money measurement concept.

#### B. THE REGULATORY FRAMEWORK – NON STATUTORY

Accounting rules and regulations in certain jurisdictions for example (Ireland, UK) are governed by a Financial Reporting Council (FRC). The FRC (UK & Ireland) has two divisions – the Accounting Standards Board (ASB) and the Review Panel. There are 25 members on the council plus some observers, comprising a chairman and three deputy chairmen. Member representation is from both users and preparers and from auditors and drawn from three broad establishments – the accountancy profession, the financial community and the world of business and administration at large. The council meets approximately three times a year.

The main functions of a Financial Reporting Council (FRC) are to:

- Provide funding for its two divisions the ASB and the Review Panel.
- Enforce compliance with standards currently in issue and in particular to the Review Panel it is the FRC which takes companies to court to enforce changes to accounts where a company has refused to make changes recommended by the review panel.
- Set a general work programme for the ASB.
- Give guidance to the ASB and the Review Panel to ensure their work is carried out efficiently and economically.
- Provide a forum for public debate and support of accounting standards.

Prior to the creation of the FRC (UK & Ireland) accounting rules and regulations were governed by the Accounting Standards Committee (ASC). In total the ASC issued 25 Statements of Standard Accounting Practice (SSAP) covering such areas as stocks and long term contracts research and development and post balance sheet events.

**In Rwanda:** The Companies Act, Law No 7/2009 of 27/4/2009 Relating to Companies (Article 254 and others) mandates the application of International Accounting Standards with regard to financial reporting by the registered companies. At present, the banks and other financial institutions are required by the National Bank of Rwanda to follow IFRS. The newly established **ICPAR** has been legally mandated to prepare accounting and auditing standards consistent with IFRS and ISA respectively.

**International Accounting Standards Board (IASB):** In April 2001 the International Accounting Standards Board was formed to take over the work of the International Accounting Standards Committee (IASC).

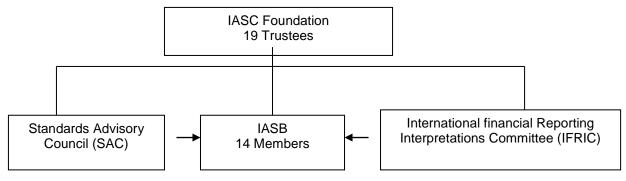
The International Accounting Standards Committee was set up in 1973. The role of this body was to formulate and publish accounting standards to be observed in the presentation of financial statements and to promote their world-wide acceptance and observance and to work for the improvement and harmonisation of regulations, accounting standards and procedures relating to the presentation of financial reporting.

#### **Objectives of the IASB**

The objectives of the IASB are set out in its mission statement:

- "To develop, in the public interest a single set of high quality, understandable and enforceable global accounting standards that require high quality transparent and comparable information in financial statements."
- To promote the use of rigorous application of these standards.
- To work actively with actual standard-setters to achieve conveyance of accounting standards around the world.

#### Structure



#### **Foundation Trustees**

These are 19 individuals from different geographical and functional backgrounds.

Among their functions are the appointment of the Council, The Board and The Interpretation Committee. Also they monitor the effectiveness of the IASB, secure funding and approve budgets and have responsibility for constitutional change.

#### **IASB**

This comprises 14 members (12 full time) who are appointed by the trustees for an initial term of three to five years. The Board's responsibilities include:

- Develop and publish discussion documents for public comment
- Prepare and issue exposure drafts
- Setting up procedures for reviewing comments received on documents published for comment
- Preparation and issue of International Accounting Standards

#### **Standards Advisory Council (SAC)**

About 45 members make up the Standards Advisory Council. It meets in public at least three times a year with the Board. It advises the Board on agenda decisions and priorities.

#### **International Financial Reporting Interpretations Committee (IFRIC)**

The committee is made up of accounting experts from different countries. The objective of IFRIC is to develop conceptually sound and practicable interpretations of International Accounting Standards to be applied on a global basis.

These interpretations are developed for financial reporting issues not specifically addressed by the International Accounting Standard and where unsatisfactory conflicting interpretations of a standard have developed. These pronouncements have the same force as an International Accounting Standard.

#### **Discussion Documents**

The IASB develops and publishes discussion documents. These represent a study of a financial reporting issue. They present alternative solutions to the issue under consideration and set out arrangements and implications relative to each. Following the receipt of comments IASB develops and publishes on Exposure Draft.

#### Exposure Draft

An exposure draft is a proposed accounting standard. The IASB invites comments thereon. After a reasonable time period, normally 120 days, an accounting standard is produced.

#### **International Accounting Standards/International Financial Reporting Standards**

The International Accounting Standards Committee (IASC) produced accounting standards called International Accounting Standards (IAS). It has published 41 International Accounting Standards some of which are no longer in force.

The International Accounting Standards Board, which took over from the IASC produces accounting standards called International Financial Reporting Standards IFRS. To date it has produced five of these.

#### **Rwandan Stock Exchange**

Public limited companies (Ltd) are required to observe requirements as set by the Rwandan Stock Exchange. Most of its requirements are covered by compliance with company law.

#### **Statements of Recommended Practice (SORPs)**

Statements of Recommended Practice are developed in the public interest and set out current best accounting practice. The primary aims in issuing SORPs are to narrow the areas of difference and variety in the accounting treatment of the matters with which they deal and to enhance the usefulness of published accounting information. SORPs are issued on subjects on which it is not considered appropriate to issue an accounting standard at the time.

SORPs may be developed and issued by the Accounting Standards Board or they may be developed and issued by an "industry" group which is representative of the industry concerned for the purpose of the developing SORPs specific to that industry and is recognised as such by the ASR. Such SORPs are sent for approval and franking by the ASB and are referred to as "franked SORPs". Before approving and franking a franked SORP, the ASB will review the proposed statement and the procedures involved in its development.

Although SORPs are not mandatory, entities falling within their scope are encouraged to follow them and to state in their accounts that they have done so. They are also encouraged to disclose any departure from the recommendations and the reasons for it. The provisions need not be applied to immaterial items.

#### **Advantages of Standards**

- (a) Provide the accounting profession with a manual of useful working rules
- (b) Forces improvements in the quality of the work of the accountant
- (c) Strengthen the accountant's resistance against pressure from directors to use an accounting policy which may be suspect
- (d) Ensure that the users of financial statements get more complete and clearer information on a consistent basis from period to period
- (e) Help in the comparison users may make between the financial statements of one organisation and another
- (f) Direct financial statements towards establishing the economic truth of the entity's performance

#### **Disadvantages of Standards**

- (a) The working rules are bureaucratic and lead to rigidity
- (b) The quality of the work is restricted because firms and industries differ and change, as do the environments within which they operate. Standards, which are based on averages, lead to rigidity and reduce the scope for professional judgements.
- (c) Official acceptance reduces the accountant's strength to resist the application of an inappropriate standard when the directors wish to follow it
- (d) Users are likely to think that the financial statements produced using accounting standards are infallible

- (e) Although providing formulae, standards are still low for the figures used as inputs are selected with some subjectivity, which reduces the possible benefits of comparison between firms, when the input base may not be known
- (f) They have been derived through social or political pressures which may reduce the freedom and lead to manipulation of the profession
- (g) They impair the development of critical thought
- (h) The more standards there are the more costly the financial statements are to produce **True and Fair**

True relates to the correctness of an item in the financial statements. Fair is a judgmental characteristic relating to the description and measurement of an item in the financial statements. Consider the following sentence: A motor vehicle cost RWF15,000,000 and its expected useful life is five years, the cost of RWF15,000,000 can be verified, it is true, however the useful life of five years is an estimate which can be regarded as fair. If the expected life was stated as 50 years this would not be regarded as fair.

Compliance with accounting standards is taken as the best indication that the financial statements show a true and fair view.

#### Framework for the Presentation and Preparation of Financial Statements

An accounting standard-setter's conceptual framework or statement of principles describes the accounting model that it uses as the conceptual underpinning for its work. The Statement describes the standard-setter's views on:

- The activities that should be reported on in financial statements
- The aspects of those activities that should be highlighted
- The attributes that information needs to have if it is to be included in the financial statements
- How information should be presented in those financial statements

#### The Purpose of the Framework

The framework documents can have a variety of roles. The main role of the Framework is to provide conceptual input into the IASB's work on the preparation and appraisal of accounting standards. The Framework is not, therefore, an accounting standard, nor does it contain any requirements on how financial statements are to be prepared.

A number of the principles in the Framework play fundamental roles in existing accounting standards, for example, several draw on the statement's definitions of assets and liabilities; IAS 37: Provisions, Contingent Liabilities and Contingent Assets.

The Framework therefore plays a very important role in the standard-setting process, although it is only one of the factors that the ASB takes into account when setting standards. Other factors include legal requirements, cost-benefit considerations, industry-specific issues, and the desirability of evolutionary change and implementation issues.

#### C. THE REGULATORY FRAMEWORK – STATUTORY

#### **Company Law**

The main law governing financial statements is the Companies Act Law no. 7/2009 of 27/4/2009 relating to companies.

- 1. It applies to companies both private and public.
- 2. All companies should file accounts with the Office of Registrar General.
- 3. All accounts must show a true and fair view.
- 4. IFRS and IASB standards must be adhered to.

#### **CONCEPTS**

Prior to the introduction of the Framework the following accounting concepts were used:

**Going Concern** Continuity of the entity in its present form for the foreseeable

future/there is no intention to put the company into liquidation

or to drastically cut back the scale of operations

**Prudence** Cautious presentation of the entity's financial position. Profits

are recognised only when realised while losses are provided for

as soon as they are foreseen

Accruals Revenue earned in the period matched with costs incurred in

earning it, not as money is received or paid

**Consistency** There is similar accounting treatment of like items within each

accounting period and from one period to the next

**Entity** That the accounts recognise the business as a distinct separate

entity from its owners

**Money Measurement** Accounts only deal with those items to which a monetary value

can be attributed

Materiality If omission, misstatement or non-disclosure affects the view

given, the item is material and disclosure is required

Substance over Legal

Form

Recognises economic substance from legal form e.g. assets

acquired on hire purchase

**Stable Monetary Unit** That the value of the monetary unit used is consistent over time

**Accounting Periods** Accounts are prepared for discrete time periods

# **BLANK**

# Study Unit 3

# **Double Entry, Trial Balance, Statement of Financial Position**

Con	tents
Α.	Books of Original Entry
В.	Nominal Ledger
C.	Double Entry
D.	The Accounting Equation
Е.	The Statement of Comprehensive Income
F.	The Statement of Financial Position
G.	The Effects of Transactions on a Statement of Financial Position
н.	Capital Expenditure and Revenue Expenditure
I.	Questions/Solutions

# A. BOOKS OF ORIGINAL ENTRY/BOOKS OF PRIME ENTRY/BOOKS OF FIRST ENTRY

In order to extract a trial balance, an Statement of Comprehensive Income and Statement of Financial Position, the information must be posted to the accounting books. These accounting books are known by a number of names - the books of original entry, the books of prime entry or the books of first entry. The books of original entry comprise the following books:

- Sales Book
- Sales Return Book
- Cash Receipts Book
- Debtors (Trade Receivables)Ledger
- Purchases Book
- Purchases Return Book
- Cheque Payment Book
- Creditors (Trade Payables) Ledger
- Petty Cash Book

#### **SALES BOOK: Written from Sales Invoice**

Each sales <u>invoice</u> should be entered in the sales book as follows:

- (a) Date of invoice
- (b) Customers name
- (c) Invoice number all sales invoices should be sequentially numbered at the printers
- (d) Total amount of invoice
- (e) Trade Receivables ledger account
- (f) Cash sale amount if not a credit sale
- (g) Analysis columns appropriate to the various different types of sales including VAT analysis columns showing net goods and VAT for the respective rates and then the analysis excluding VAT. Analysis columns can be specifically tailored to the nature of the entity's business and transactions type. Analysis headings should only be set up for items, which are expected to recur regularly. All other items should be analysed under a sundry column with a brief narrative as to their nature beside that item.

The sales book should be totalled and ruled off monthly. The total should agree with the cross tot of the analysis columns. Each month should be commenced on a new page.

A separate section should be opened in the sales book for all sales credit notes issued and these should be dealt with in the same fashion as above in relation to recording sales invoices. This can be a separate book, if required, known as the sales returns book.

A sales summary may be prepared at the back of the sales book by entering the totals of both invoices and credit notes for each month.

Example Layout of Sales Day Book:

Sales Day Book						
Date	Details	Folio No.	Total	VAT	NET	

#### CASH RECEIPTS BOOK

This book should record all monies received and lodged to the bank accounts. Each receipt will be entered into the cash receipt book as follows:

- (a) Date received
- (b) Details of receipt i.e. from whom received
- (c) The amount of the receipt
- (d) Analysis of receipts i.e. debtors receipt, cash sales receipt and miscellaneous receipts. Miscellaneous receipts should have a written narrative beside such receipts for identification purposes e.g. VAT refunds etc. These miscellaneous receipts will have no corresponding entry in the debtors' ledger. Cash sales will be analysed in the sales book both for the type of transaction and VAT analysis
- (e) Lodgement column This should be the last column and should record all lodgements made to the bank

The total of all the analysis columns at the end of each month should be equal to the total column - excluding the lodgement column. The total column ought to agree with the total of the lodgement column, provided daily lodgements are being made. The cash receipts book should be totalled and ruled off monthly and each month should be commenced on a new page.

Bank stamped lodgement slips should be retained and kept on a special file.

Example Layout of Cash Receipt Book:

Cash Receipt Book						
Date	Details Sundry Receipts	Total	Receipts A/C Ref From DRS	VAT	Analysis of Col.	
			D 22			

#### PURCHASES BOOK

On receipt of a purchase invoice, the invoice should be assigned an internal sequential number. This number has no relevance to the supplier but it is a method of filing and retrieving it, if required. All calculations, additions and extensions on the purchase invoice should be checked. It is also a means to check that all invoices are entered into the "books". I.e. numbers should be sequential and it is easier to check if any are missing from the relevant books and analysis sheets.

Each invoice should be entered in the purchase book detailing the following:

- (a) Date of invoice i.e. date received and entered
- (b) Supplier's name
- (c) Internal sequential number of invoice
- (d) Total amount
- (e) Creditor's ledger amount if applicable
- (f) Analysis columns for purchase of materials by category e.g. capital expenditure, subcontract work, travel, entertainment, sundry, etc. including VAT analysis columns. The analysis columns should show net goods and VAT at the respective rates and the analysis excluding VAT. The VAT analysis columns will be split between items for resale and non-re-sale items and any further analysis required for the annual VAT returns. Analysis columns will be specifically tailored to the nature of the entity's business and the transactions type. Analysis headings should only be set up for items which are expected to recur regularly. All other items should be analysed under a sundry column and a brief narrative as to their nature beside that item.

The purchase book should be totalled and ruled off monthly. The total column must agree with the cross total of the analysis columns plus the VAT column. Each month should be commenced on a new page.

A separate section should be opened in the purchases book for all purchases credit notes received and these should be dealt with in the same fashion as noted above related to recording purchase invoices. This can be kept as a separate book, if necessary and called the purchase returns book.

A purchase summary should be prepared at the back of the purchases book by entering the total of the invoices and credit notes for each month.

Example Layout of Purchases Day Book:

Purchases Day Book						
Date	Details	No.	Total	VAT	NET	

## **CHEQUE PAYMENTS BOOK**

<u>This records all payments made through the bank accounts</u>. Each payment amount will be entered into the cheque payments book as follows:

- (a) Date of cheque
- (b) Details of payment i.e. to whom payable and for what
- (c) Cheque number
- (d) Cheque total
- (e) Analysis of payment i.e. creditors payments, salaries, wages, motor expenses, etc. Apart from payment to creditors, other payments will be made directly by cheque i.e. no corresponding entry will exist in the purchase book or creditors ledger. The exact analysis of items other than payments processed through the payments relating to purchases book and the creditors' ledger will be dependent on the nature of the company's business and transactions. Analysis headings should only be set up for items, which are expected to recur regularly. All other times should be analysed under a sundry column with a brief narrative as to their nature beside that item.

It is essential that when cheques are being presented for signature that they must be accompanied by the supporting documentation i.e. invoice, goods received note and/or supplier's statement. On payment, the supporting documentation should be stamped "Paid" and initialled by the cheque signatory in order to prevent re-payment. All cheques should be crossed "Account Payee only - non-negotiable". Suppliers' statements should be agreed with invoices to hand and if applicable, the creditors' ledger balances.

The total of all the analysis columns at the end of the month should be equal to the total column. The cheque payments should be totalled and ruled off monthly and each month should be commenced on a new page.

Example Layout of Cheque Payments Book:

Cheque Payments Book								
Date	Ch. No.	Payee	Total Payments	Payments to Creditors	A/C Ref	O	Bank Interest Charges	Other Analysis Columns

## DEBTORS (Trade Receivables) LEDGER/SALES LEDGER

A debtors' (trade receivables) ledger is used to keep a record of all amounts due to the company in respect of sales made. A loose-leaf type ledger would be the appropriate form to operate. An account should be maintained for each debtor (trade receivables) - including debtors (trade receivables) in foreign currencies, if any. An index at the front of the ledger can record the debtors' name.

All sales to customers should be posted from the sales book to the DEBIT side of the individual accounts involved. Each entry should show the date, the description i.e. goods or services, the invoice number, the sales book reference and the amount - including VAT.

All returns from customers should be posted from the sales return book on the CREDIT side of the individual accounts involved. Each entry should show the date, the description, the credit note number, the sales returns book reference and the amount, including VAT.

Any receipts from debtors (trade receivables) should be posted from the debtors' (trade receivables) columns in the cash receipts book on the CREDIT side of the individual accounts involved. Each entry should show the date received, description i.e. cash or cheque, the cash receipts book reference and the amount received.

A list of balances should be maintained periodically and this list should show the amount due by debtors (trade receivables) to the company at that date.

A control account should be maintained at the front of the ledger to which the total sales, total credits and total receipts for each month should be posted. The balance on this control account at the end of every month should agree with the total of the debtors' (trade receivables) balances at that date.

## CREDITORS (Trade Payables) LEDGER/PURCHASES LEDGER

A creditors' (trade payables) ledger is used to keep a record of all amounts due by the company in respect of purchases made. Initially, a creditor's ledger account should only be opened where the amounts involved are relatively large or for a supplier where transactions are expected to recur on a regular basis. At a later date, when the overall volume of transactions increases, to maintain a control, all purchases may be processed through the creditors' (trade payables) ledger whether for cash/cheque or credit. A Creditor's Ledger is useful to analyse from whom purchase are made, how often and how much

A loose-leaf type ledger would be the appropriate form to operate. An account should be maintained for each creditor - including foreign currency creditors. An index at the front of the ledger can record the creditors' (trade payables) name.

All purchases from suppliers should be posted from the purchase book to the CREDIT side of the individual account involved. Each entry should show the date of the purchase, the description i.e. goods or services, the internal reference number, the purchase book reference and the amount, including VAT.

All returns to customers should be posted from the purchases returns book on the DEBIT side of the individual accounts involved. Each entry should show the date, the description, the credit note number, the purchases returns book reference and the amount, including VAT.

Any payments to creditors (trade payables) should be posted from the creditor columns in the cheque payments book on the DEBIT side of the individual accounts involved. Each entry should show the date paid, description i.e. cash or cheque, the cheque number, the cheque payments book reference and the amount paid.

A list of balances should be maintained periodically and this list should show the amount due to creditors by the company at that date.

A **control account** should be maintained at the front of the ledger to which the total purchases, total credits and total payments for each month should be posted. The balance on this control account at the end of every month should agree with the total of the creditors (trade payables) balance at that date.

#### PETTY CASH BOOK or PETTY CASH ACCOUNT

This should record all cheques drawn to fund petty cash. These should be recorded as receipts in the petty cash book. Furthermore, a full record should be kept, with supporting documentation, of all disbursements made out of petty cash. These disbursements should be analysed under appropriate columns as follows:

- (a) Date
- (b) Narrative
- (c) Petty cash docket reference number
- (d) Total amount
- (e) VAT analysis split between items for re-sale and non-re-sale items recording the net goods and VAT amount for each rate of VAT
- (f) The analysis of the nature of the disbursements will be the amount exclusive of VAT and all probably cover headings such as postage, entertainment, travel, publications, office requisitions, etc. and a sundry column. The sundry column is for items, which are not expected to recur regularly and each entry in this column should have a brief narrative as to the nature of transaction.

It is preferable that an imprest petty cash system be operated whereby a pre-set amount of cash be introduced into petty cash, i.e. RWF100,000 and this would be topped up to the pre-set amount at the end of each week, or when required. The exact amount to be put into petty cash will be determined by the volume of transaction processed through petty cash and the amount of the individual transactions. It would be preferable to establish a maximum amount that may be processed for any transaction through petty cash i.e. RWF10,000. Thereafter, any amounts in excess of that amount are paid by cheque.

## **B. NOMINAL LEDGER**

The information to prepare an Statement of Comprehensive Income and Statement of Financial Position is extracted from the NOMINAL LEDGER.

The NOMINAL LEDGER is a book/record containing what are referred to as LEDGER ACCOUNTS.

An individual LEDGER ACCOUNT shows details of transactions in relation to the various ASSETS, LIABILITIES, EXPENSES and REVENUE.

Each account is given a separate page. The page is divided into two halves. The left-hand side of the page is called the debit side while the right hand side of the page is called the credit side. The title of the account is shown across the top of the account at the centre.

**EXAMPLE** Capital of RWF10,000 introduced into business and lodged to the Bank Account

	BANK AC	CCOUNT		
Debit Side				<b>Credit Side</b>
	RWF			RWF
1 Jan Capital Account	10,000			
	CAPITAL A	ACCOUNT	7	
Debit Side				<b>Credit Side</b>
	RWF			RWF
		1 Jan	Bank Account	10,000

#### **DOUBLE ENTRY**

The method of bookkeeping in use is called the double entry method. It was invented in the  $15^{\rm th}$  century by Luca Pacioli

- 1. For every debit entry, there is an equal and corresponding credit entry.
- 2. For every credit entry, there is an equal and corresponding debit entry.

## TRIAL BALANCE

All the items recorded in all the accounts on the debit side should equal in total all the items recorded on the credit side.

In accounting terminology to see if the two sides of the NOMINAL LEDGER agree, a TRIAL BALANCE is drawn up.

	EXAMPLE Trial Balance	
	Debit	Credit
	RWF	RWF
Bank	5,800	
Premises	5,000	
Furniture	400	
Van	500	
Inventory	5,500	

Trade Receivables	1,000	
Capital		10,000
Loan		4,000
Trade Payables		3,250
Profit & Loss		950
	18,200	18,200

## C. DOUBLE ENTRY

Accounting involves the systematic interpretation of economic transactions and activities and the communication of the results to the decision-makers.

The two basic rules relating to double entry bookkeeping are:

- (a) Debits are to the LEFT while credits are to the RIGHT in a standard ledger account.
- (b) Every DEBIT must have a CREDIT or more specifically, the value of entries posted to the DEBIT side must equal the value of entries posted to the CREDIT side i.e. both sides should be equal and balance at all times.

Ledger Account						
Debit Side	_	Credit Side				

Following these rules, as the value of the total debits must be equal to the value of the credit, then

Assets = Liabilities and Capital

## D. THE ACCOUNTING EQUATION

The resources of a firm are known as ASSETS. Someone must have supplied these resources. The total amount supplied by the owner of the business is known as CAPITAL.

Therefore, if all the resources of the business are supplied by the owner, the following must be true:

#### ASSETS = CAPITAL

However, some of the assets normally have been provided by some other person than the owner. This indebtedness of a firm is referred to as LIABILITIES. Therefore, the equation is now referred to as

### ASSETS = CAPITAL + LIABILITIES

 $\mathbf{or}$ 

#### **ASSETS - LIABILITIES = CAPITAL**

This equality of assets with the total of capital and liabilities will always hold true.

ASSETS are made up of items such as PREMISES, PLANT and MACHINERY, MOTOR VEHICLES, FIXTURES and FITTINGS, etc.

LIABILITIES are made up of money owing for goods purchased, for expenses incurred and loans received by the firm, etc.

CAPITAL refers to the owners' EQUITY or NET WORTH.

#### **EXERCISE**

T. Chahine. starts a business. Before he actually starts to sell anything he has bought the following:

Fixtures RWF2,000, Motor Vehicle RWF5,000 and stock of RWF3,500. Although he has paid in full for the fixtures and motor vehicle, he still owes RWF1,400 for some of the goods. J. Ayim. has lent him RWF3,000, which is payable within 1 year. T. Chahine., after the above, has RWF2,800 in the business bank account and RWF100 cash in hand.

You are required to prepare a Statement of Financial Position of the business.

## T. Chahine. Statement of Financial Position As At ...

	RWF	RWF
Non-current Assets		
Fixtures	2,000	
Motor Vehicle	5,000	
		7,000
Current Assets		
Stock	3,500	
Bank	2,800	
Cash	100	
		6,400
		13,400
Capital (Balancing Figure)		9,000
<b>Current Liabilities</b>		
Trade Payables	1,400	
Loan	3,000	
		4,400
		4,400 13,400
		· ·

## E. THE STATEMENT OF COMPREHENSIVE INCOME

The Statement of Comprehensive Income shows details how the PROFIT or LOSS of a period has been made.

## THERE ARE TWO COMPONENTS PARTS:

## • THE TRADING ACCOUNT:

This shows the GROSS PROFIT for the account period.

The GROSS PROFIT is the difference between:

SALES and COST OF GOODS SOLD

## • THE PROFIT AND LOSS ACCOUNT:

This shows the NET PROFIT for the period.

NET PROFIT = GROSS PROFIT plus INCOME FROM OTHER SOURCES less EXPENSES

#### **EXAMPLE**

## HORIZONTAL FORMAT Statement of Comprehensive Income for year ended 31<sup>st</sup> December 20X0

	RWF		RWF
Opening Inventory	11,300	Sales	50,000
Purchases	29,100	Closing Inventory	10,700
Gross Profit	20,300		
	60,700		60,700
			<u> </u>

## Statement of Comprehensive Income for year ended 31st December, 20X0

	RWF	RWF		RWF
Administration			Gross Profit	20,300
<b>Expenses:</b>				
Salaries/Wages	8,300			
Rent and Rates	3,200			
Depreciation	1,100	12,600		
Financial Expenses:				
Bad Debts		200		
Selling & Distribution				
<b>Expenses:</b>				
Travelling	210			
Advertising	1,000	1,210		
NET PROFIT		6,290		
		20,300		20,300

## **EXAMPLE**

# **VERTICAL FORMAT**Statement of Comprehensive Income for year ended 31st December, 20X0

	RWF	RWF	RWF
Sales			50,000
Opening Inventory		11,300	
Purchases		29,100	
		40,400	
Closing Inventory		(10,700)	
Cost of Sales			(29,700)
Gross Profit			20,300
Expenses:			
Administration Expenses:			
Salaries and Wages	8,300		
Rent and Rates	3,200		
Depreciation	1,100	12,600	
Financial Expenses:			
Bad Debts	200	200	
Selling & Distribution Expenses:			
Travelling Expenses	210		
Advertising	1,000	1,210	
			(14,010)
Net Profit			6,290

## **EXERCISE: PLB LIMITED**

## **Statement of Comprehensive Income: Basic**

The following list of balances has been extracted from the ledger of PLB Ltd as at 31<sup>st</sup> December 20X2

	RWF
Sales	32,279
Bank Interest paid	1,978
Rent and Rates	3,271
Postage and Stationery	242
Advertising	785
Salaries and Wages	8,437
Repairs and Renewals	125
Cost of Sales	16,346

### Required:

Prepare the Statement of Comprehensive Income for the year ended 31<sup>st</sup> December, 20X2

## PLB Limited Statement of Comprehensive Income for the Year Ended 31<sup>st</sup> December 20X2

Sales Cost of Sales Gross Profit	RWF	RWF 32,279 (16,346) 15,933
Expenses:		
Rent and Rates	3,271	
Bank Interest	1,978	
Postage and Stationery	242	
Advertising	785	
Salaries	8,437	
Repairs	125	
		14,838
Net Profit		1,095

## F. THE STATEMENT OF FINANCIAL POSITION

This is simply a list of all the ASSETS CONTROLLED and all LIABILITIES OWED by the business at a particular date. It is a snapshot of the financial position of the business at a given moment in time. In the Statement of Financial Position, assets and liabilities are subdivided into:

## **Non-current Assets**

An asset with a LONG LIFE acquired FOR USE IN THE BUSINESS and NOT PURCHASED FOR RESALE

- (i) INTANGIBLE e.g. Goodwill
- (ii) <u>TANGIBLE</u> e.g. Plant and machinery
- (iii) <u>FINANCIAL</u> e.g. Investments

## **Current Assets**

An asset owned by the business with the INTENTION OF CONVERSION INTO CASH within ONE YEAR. These are shown in order of LIQUIDITY – Inventory (stock, finished and unfinished goods), Trade Receivables, Prepaid Expenses, Bank and Cash (the more liquid, the lower down the list).

## **Current Liabilities**

Amounts PAYABLE WITHIN ONE YEAR - Examples: Trade Payables, Accrued Expenses

#### **Long-Term Liabilities**

Amounts PAYABLE AFTER MORE THAN ONE YEAR - Examples: Debentures, Loans

## **Capital**

This is a special type of LIABILITY, representing what is owed by THE BUSINESS to ITS OWNERS i.e. the proprietors claim against the business. In non-commercial entities, this is often referred to as an accumulated fund.

# G. THE EFFECT OF TRANSACTIONS ON A STATEMENT OF FINANCIAL POSITION

Any transaction completed by the owner/employees of the business will affect the business Statement of Financial Position. The reason for this is because at all times, the golden rule is being applied i.e. every DEBIT has a CREDIT or more precisely, the value of the DEBITS is equal to the value of the CREDITS. For example, if the owner buys an asset with cash, the cash balance decreases (Credit) while the non-current assets increase (Debit).

The Statement of Financial Position may be presented in one of two ways:

#### **Horizontal Format**

## Example Limited Statement of Financial Position as at 31 December 20XX

		RWF			RWF
<b>Non-current Assets</b>		8,800	Capital:		
<b>Current Assets:</b>			Share Capital		3,500
Inventory	1,400		Reserves		3,000
Trade Receivables	4,800	6,200	Shareholders' Funds		6,500
			Loan Capital		3,000
			<b>Current Liabilities</b>		
			Trade Payables	3,500	
			Taxation	2,000	5,500
		15,000			15,000

## **Vertical Format**

## Example Limited Statement of Financial Position as at 31 December 20XX

Non-current Assets	RWF	RWF 8,800	RWF
		8,800	
Current Assets			
Inventory	1,400		
Trade Receivables	4,800		
		6,200	
			15,000
Share Capital			3,500
Reserves			3,000
Shareholders			6,500
Non-current Liabilities			3,000
<b>Current Liabilities</b>			

	e Payables Payable		3,500 2,000	5,500 15,000
	plete the following business t ion set out below: (The solutions	<u> -</u>		Financial
1.	The Introduction of Capital: G. Sarr. sets himself up in busin bank account	ness on 1 January by pay	ving RWF10,000 into a b	ousiness
	Statement of Fina	ncial Position of G. Sa	rr. as at 1 January	
		<b>ASSETS</b> RWF		<b>LITIES</b> WF
2.	The Purchase of an Asset by C January 2 - Purchase of premi mortgage RWF4,000	_	_	000 and
	Statement of Fina	ncial Position of G. Sa	rr. as at 2 January	
		ASSETS RWF	<b>LIABI</b> RV	<b>LITIES</b> VF
3.	Purchase of Assets for Credit January 3 - Purchase of van RW		ice furniture RWF400 fo	or cash
	Statement of Fina	ncial Position of G. Sa	rr. as at 3 January	
		<b>ASSETS</b> RWF		<b>LITIES</b> WF

4.	Purchase of asset for cash: January 4 - Purchase of Inventory	for cash R	WF4,000	
	Statement of Finance	cial Positio	on of G, Sarr, as at 4 Janu	ary
		ASSETS RWF		<b>LIABILITIES</b> RWF
5.	Sale of an Asset on Credit at a F	Profit·	- -	
	January 5 - Sale of Inventory, whi		WF1,500, for RWF2,500 on	credit
	Statement of Finance	cial Positio	on of G. Sarr. as at 5 Janu	ary
		ASSETS RWF		<b>LIABILITIES</b> RWF
6.	The Payment of a Liability by C	'heane:	- -	
0.	January 6 - RWF250, being half the		he van, is paid by cheque	
	Statement of Finance	cial Positio	on of G. Sarr. as at 6 Janu	ary
	_	ASSETS RWF	_	<b>LIABILITIES</b> RWF
7.	The Payment of an Expense by January 7 - Electricity bill paid, R	WF50		
	Statement of Finance		on of G. Sarr. as at 7 Janu	•
	- - -	ASSETS RWF	- -	RWF
8.	Purchase of an Asset on Credit: January 8 - Further Inventory purchase	chased on o	credit at a cost of RWF3,00	0
	Statement of Finance	cial Positio	on of G. Sarr. as at 8 Janu	ary
		ASSETS RWF		<b>LIABILITIES</b> RWF
	- -			

## 9. Collection of an Asset:

January 9 - RWF1,500 is received in part settlement of the original debt for RWF2,500

## Statement of Financial Position of G. Sarr. as at 9 January

	ASSETS RWF		<b>LIABILITIES</b> RWF
-		-	

## **Solutions**

#### 1. The Statement of Financial Position of G Sarr

## Statement of Financial Position of G. S.arr as at 1 January

Cash at Bank	ASSETS RWF 10,000	Capital	<b>LIABILITIES</b> RWF 10,000
	10,000		10,000

The business is separate from G. arr. as an individual. Therefore, the business has an asset of RWF10,000 and a liability, i.e. an amount owing to a person, of RWF10,000. In this case, the amount is owing to the proprietor, G. Sarr., and by convention is called Capital, i.e. the amount the individual has invested in the business.

## 2. Statement of Financial Position as at 2 January

## Statement of Financial Position of G. Sarr. as at 2 January

	RWF		RWF
Non-current Assets:			
Premises	5,000	Capital	10,000
<b>Current Assets:</b>		Non-current Liabilities	
Cash at Bank	9,000	Mortgage	4,000
	14,000		14,000

The business has acquired an additional source of finance - a mortgage loan. There are now two types of asset, fixed and current and it is important to distinguish between them. Note that fixed or non-current assets are recorded first.

## 3. Statement of Financial Position as at 3 January

## Statement of Financial Position of G. Sarr. as at 3 January

	RWF		RWF
<b>Non-current Assets:</b>			
Premises	5,000	Capital	10,000
Furniture	400	<b>Non-current Liabilities</b>	

Van	500	Mortgage	4,000
	5,900	Current Liability:	
<b>Current Assets:</b>		Trade Payables	500
Cash at Bank	8,600		
	14,500		14,500

A further source of finance has arisen – Creditors (Trade Payables). As it is of a short-term nature, it is classified separately from the other sources of finance. The assets acquired are non-current assets and are listed in order of permanence under the heading. A sub-total of non-current assets is always made.

## 4. Statement of Financial Position as at 4 January

## Statement of Financial Position of G. Sarr. as at 4 January

	RWF		RWF
Non-current Assets:			
Premises	5,000	Capital	10,000
Furniture	400	Non-current Liabilities	
Van	500	Mortgage	4,000
	5,900	Current Liability:	
<b>Current Assets:</b>		Trade Payables	500
Inventory	4,000	-	
Cash at Bank	4,600		
	14,500		14,500

There is no change in the sources of finance; only the assets have been deployed differently. In the current assets, there are now two categories. (Note that the two items are listed in reverse order for ease of convertibility to cash). The grand totals of the Statement of Financial Position are shown on the same line.

## 5. Statement of Financial Position as at 5 January

## Statement of Financial Position of G. Sarr. as at 5 January

	RWF		RWF
<b>Non-current Assets:</b>			
Premises	5,000	Capital	10,000
Furniture	400	Profit to date	1,000
Van	500		11,000
	5,900	Non-current Liabilities	
<b>Current Assets:</b>		Mortgage	4,000
Inventory	2,500	Current Liability:	
Trade Receivables	2,500	Trade Payables	500
Cash at Bank	4,600		
	15,500		15,500

An additional source of finance has been found. The profit on the transaction has been in the business. It belongs to the proprietor and is added to his Capital Account. The inventory has cost RWF1,500 so Inventory Account is reduced by that amount. A

credit sale means that payment will be received later. The business is owed money for the Inventory by a debtor (trade receivables) and the amount owing, RWF2,500, is shown as a Current Asset in Trade Receivables.

## 6. Statement of Financial Position as at 6 January

## Statement of Financial Position of G. Sarr. as at 6 January

Non-current Assets:	RWF 10,000
Non-current Assets:	10 000
	10.000
Premises 5,000 Capital 1	10,000
Furniture 400 Profit to date	1,000
Van 500 1	11,000
5,900 Non-current Liabilities	
Current Assets: Mortgage	4,000
Inventory 2,500 Current Liability:	
Trade Receivables 2,500 Trade Payables	250
Cash at Bank 4,350	
15,250	15,250

The liability is met by issuing a cheque. Both the cash at bank and the creditor balance are reduced by RWF250.

## 7. Statement of Financial Position as at 7 January

## Statement of Financial Position of G. Sarr. as at 7 January

	RWF		RWF
<b>Non-current Assets:</b>			
Premises	5,000	Capital	10,000
Furniture	400	Profit to date	950
Van	500		10,950
	5,900	Non-current Liabilities	
<b>Current Assets:</b>		Mortgage	4,000
Inventory	2,500	Current Liability:	
Trade Receivables	2,500	Trade Payables	250
Cash at Bank	4,300		
	15,200		15,200

The expense paid out of the bank reduces the value of the business; in this case, the profit of the period to date is reduced by the expense disbursed.

## 8. Statement of Financial Position as at 8 January

## Statement of Financial Position of G. Sarr. as at 8 January

RWF

Non-current Assets:			
Premises	5,000	Capital	10,000
Furniture	400	Profit to date	950
Van	500		10,950
	5,900	Non-current Liabilities	
<b>Current Assets:</b>		Mortgage	4,000
Inventory	5,500	Current Liability:	
Trade Receivables	2,500	Trade Payables	3,250
Cash at Bank	4,300		
	18,200		18,200

The creation of the additional asset, Inventory, is matched by a corresponding increase in trade payables, as the whole of the additional Inventory was purchased on credit.

## 9. Statement of Financial Position as at 9 January

## Statement of Financial Position of G. Sarr.as at 9 January

	RWF		RWF
Non-current Assets:			
Premises	5,000	Capital	10,000
Furniture	400	Profit to date	950
Van	500		10,950
	5,900	Non-current Liabilities	
<b>Current Assets:</b>		Mortgage	4,000
Inventory	5,500	Current Liability:	
Trade Receivables	1,000	Trade Payables	3,250
Cash at Bank	5,800		
	18,200		18,200

The effect of the collection of the debt is to reduce one asset, the Trade Receivables, and to increase another, cash.

From the examples given, it can be seen that even the simplest transactions effected by daily business are reflected in the Statement of Financial Position

The above mentioned transactions can also be recorded in the nominal ledger as follows:

Note the details show where the other entry or entries can be found

BANK A/C

DR		DANI	X A/C		CR
		RWF			RWF
1 Jan	Capital	10,000	2 Jan	Premises	5,000
2 Jan	Mortgage Loan	4,000	3 Jan	Furniture	400
9 Jan	Trade Receivables	1,500	4 Jan	Inventory	4,000
Juli	Trade Receivables	1,500	6 Jan	Trade Pay	250
			7 Jan	Electricity	50
			9 Jan	Balance c/d	5,800
		15,500	<i>y</i> <b>0 0.</b>		15,500
9 Jan	Balance b/d	5,800			
		PREMI	SES A/C		
DR					CR
	-	RWF			RWF
2 Jan	Bank	5,000			
		FURNIT	URE A/C		
DR		T			CR
		RWF			RWF
2 Jan	Bank	400			
		V A N	N A/C		
DR		VAI	A/C		CR
		RWF			RWF
3 Jan	Creditor	500			IX W I
Jan	Cicuitor	300			
		INVENT	ORY A/C		
DR					CR
		RWF			RWF
4 Jan	Bank	4,000		Statement	of 1,500
		•		Comprehensive	
				-	
				Income	
8 Jan	Creditor	3,000	9 Jan	Income Balance c/d	5,500
8 Jan	Creditor	3,000 7,000	9 Jan		5,500 7,000

## TRADE RECEIVABLES A/C

				CR
	RWF			RWF
Sales	2,500	9 Jan	Bank	1,500
		9 Jan	Balance c/d	1,000
	2,500			2,500
El	LECTRICITY 1	EXPENSE	A/C	
				CR
	RWF			RWF
Bank	50		Statement of	50
			Comprehensive Income	
	50			50
	CADIT	AT A/C		
	CAPITA	AL A/C		CR
	RWF			RWF
	IC VV I	1 Jan	Bank	10,000
				- 0,000
	MORTGAGE	LOAN A/	C	
	MORIGIO	<b>L</b> OTH (11)		CR
	RWF			RWF
		2 Jan	Bank	4,000
	<b>A</b> /	C		~-
				CR
	RWF			RWF
				500
Balance c/d		8 Jan	Inventory	3,000
	3,500			3,500
		9 Jan	Balance b/d	3,250
	SALES	S A/C		
				CR
-	RWF			RWF
Statement Comprehensive Income		5 Jan	Trade Receivables	2,500
Comprehensive Income	3			
	El	Sales   2,500	Sales	Sales         2,500   9 Jan   Bank   9 Jan   Balance c/d           ELECTRICITY EXPENSE A/C           RWF   50   Statement   of Comprehensive Income           50           TWF   1 Jan   Bank           MORTGAGE LOAN A/C           RWF   2 Jan   Bank           TRADE PAYABLE A/C           Bank   250   3 Jan   Van   Inventory           Balance c/d   3,250   8 Jan   Inventory           9 Jan   Balance b/d           SALES A/C

#### STATEMENT OF COMPREHENSIVE INCOME A/C

DR			CR
	RWF		RWF
Inventory	1,500	Sales	2,500
Profit c/d	1,000		
	2,500		2,500
		Profit b/d	1,000
Electricity	50		
Profit c/d	950		
	1,000		1,000

The trial balance is extracted before final adjustments are made to ensure that the double entry has so far been correctly dealt with.

## G.Sarr.

## **Trial Balance as at 9th January**

	Debit	Credit
	RWF	RWF
Bank	5,800	
Premises	5,000	
Furniture	400	
Van	500	
Inventory	5,500	
Trade Receivables	1,000	
Capital		10,000
Loan		4,000
Trade Payables		3,250
Statement of Comprehensive Income		950
	18,200	18,200

## H. CAPITAL EXPENDITURE AND REVENUE EXPENDITURE

**CAPITAL EXPENDITURE** is expenditure, which results in the ACQUISITION OF NON-CURRENT ASSETS or an IMPROVEMENT in their EARNINGS CAPACITY

- ⇒ NOT CHARGED AS AN EXPENSE in the PROFIT AND LOSS ACCOUNT
- $\Rightarrow$  APPEARS UNDER "NON-CURRENT ASSETS" in the STATEMENT OF FINANCIAL POSITION

## **REVENUE EXPENDITURE** is expenditure for the purpose of either:

- ⇒ TRADE OR BUSINESS e.g. administration, distribution
- ⇒ MAINTAINING the EXISTING EARNINGS CAPACITY OF NON-CURRENT ASSETS e.g. repairs

## ⇒ CHARGED to the STATEMENT OF COMPREHENSIVE INCOME IN THE PERIOD TO WHICH IT RELATES

#### **EXAMPLE**

State whether each of the following items should be classified as "capital" or "revenue" expenditure for the purpose of a trading, profit and loss account and Statement of Financial Position:

- 1. Purchase of leasehold premises
- 2. Lawyers' fees in connection with the purchase of leasehold premises
- 3. Annual depreciation charge for the use of leasehold premises
- 4. Annual ground rent of lease
- 5. Cost of new machinery
- 6. Customs duty charged on new machinery from supplier to factory
- 7. Carriage on new machinery from supplier to factory
- 8. Cost of installing new machinery
- 9. Removal expenses
- 10. Annual patent renewal fees

#### **SOLUTION:**

- 1. Capital
- 2. Capital
- 3. Revenue
- 4. Revenue
- 5. Capital
- 6. Capital
- 7. Capital
- 8. Capital
- 9. Revenue
- 10. Revenue

## I. QUESTIONS/SOLUTIONS

### Question: MR. Balewa.

Mr. Balewa. commenced business on 1 January 20X2. All expenses were paid by cheque and any cash received was banked daily. The following is a summary of the transactions, which took place during the first year of trading:

(a) On 1 January 20X2, Mr. Balewa. commenced business with RWF5,000 which he lodged to the business bank account

- (b) During the period, total purchases amounted to RWF4,000 and payments made to suppliers were RWF3,550. On 31 December, 20X2, RWF450 was still due to suppliers in respect of these purchases
- (c) Sales for the year totalled RWF9,000 all on credit. Amounts received from customers during the year were RWF8,100. On 31 December, 20X2, RWF900 was still owing from customers
- (d) Mr B. purchased a van in December costing RWF2,500
- (e) Administration Expenses were RWF2,300 for the year

## Required:

- 1. Write up the ledger accounts for Mr Balewa,
- 2. Extract the Trial Balance
- 3. Prepare the Statement of Comprehensive Income for the year ended 31 December, 20X2 given that the value of Inventory at 31 December 20X2 was RWF500
- 4. Prepare the Statement of Financial Position as at 31 December, 20X2

### Question: MR A. Igwe.

Mr A. Igwe. commenced business as a retail butcher on 1 January 20X9. All expenses were paid by cheque and any cash received was banked daily. The following is a summary of the transactions, which took place during the first year of trading:

- (a) On 1 January, 20X9 Mr A. Igwe. paid RWF4,000 into the business bank account
- (b) Credit sales totalled RWF8,000 RWF6,500 was received and RWF1,500 was outstanding at the end of the year
- (c) Cash sales amounted to RWF15,000
- (d) A delivery van was purchased on 1 January 20X9 at a cost of RWF3,900
- (e) During the period, purchases amounted to RWF7,800,. Suppliers had been paid RWF7,200 for meat and invoices totalling RWF600 remained unpaid at 31 December 20X9
- (f) Sundry expense (all paid during the period and relating to it) amounted to RWF2,200. During the year, Mr A. Igwe. drew RWF2,000 from the business
- (g) The annual rent of the shop was RWF1,200 and Mr A. Igwe. paid this amount on 1 January 20X9
- (h) Mr A. Igwe. paid his assistant RWF1,900 during the year

## Required:

- 1. Write up the ledger accounts and cash book of Mr A. Igwe. to 31 December, 20X9
- 2. Extract a Trial Balance
- 3. Prepare the Statement of Comprehensive Income for the year ended 31 December 20X9 closing Inventory at 31 December was RWF850
- 4. Prepare the Statement of Financial Position as at 31 December 20X9

## **Question:** BSB Ltd

The following balances have been extracted from the books of BSB Limited as at the 31st December, 20X3

	RWF
Trade Receivables	2,340
Trade Creditors	2,678
Inventory	2,431
Equipment	5,720
Premises	10,410
Cash in hand	348
Bank Overdraft	1,279
Capital	6,000
Statement of Comprehensive Income	11,292

## Required:

1. Prepare a Statement of Financial Position as at 31 December 20X3

#### **EXERCISE 1**

- Q.1 Which of the following is not an asset?
  - (a) Buildings
  - (b) Cash Balance
  - (c) Trade Receivables
  - (d) Loan from Mrs K. Diop.
- Q.2 Which one of the following is a liability?
  - (a) Machinery
  - (b) Trade Payables for goods
  - (c) Motor Vehicles
  - (d) Cash at Bank
- Q.3 Gross Profit is:
  - (a) Excess of sales over cost of goods sold
  - (b) Sales less purchases
  - (c) Cost of goods sold plus Opening Inventory
  - (d) Net profit less expenses of the period
- Q.4 The descending order in which current assets should be shown in the Statement of Financial Position are:
  - (a) Inventory, Trade Receivables, Bank, Cash
  - (b) Cash, Bank, Trade Receivables, Inventory
  - (c) Trade Receivables, Inventory, Bank, Cash

- (d) Inventory, Trade Receivables, Cash, Bank
- Q.6 Capital expenditure is:
  - (a) The extra capital paid in by the proprietor
  - (b) The cost of running the business on a day-to-day basis
  - (c) Money spent on buying Non-current assets or adding value to them
  - (d) Money spent on selling Non-current assets
- Q.7 Working capital is:
  - (a) The Trade Receivables of a business
  - (b) The balance at bank of a business
  - (c) The current assets less long-term liabilities of a business
  - (d) The excess of current assets over current liabilities of a business
- Q.8 Which of the following items are shown under the wrong headings:

**Assets** Liabilities

Cash at bank Loan from J. Gowon

Fixtures Machinery

Creditors Motor Vehicles

Buildings Inventory of Goods

- 1. Statement of Comprehensive Income for year ended 31st December, 20X0
- 2. The Statement of Financial Position as at 31st December, 20X0

## **EXERCISE 2**

- Q.1 Which of the following is incorrect?
  - (a) Assets Capital = Liabilities
  - (b) Liabilities + Capital = Assets
  - (c) Liabilities + Assets = Capital
  - (d) Assets Liabilities = Capital
- Q.2 Which of the following is incorrect?

	Assets	Liabilities	Capital
	RWF	RWF	RWF
(a)	7,850	1,250	6,600
(b)	8,200	2,800	5,400
(c)	9,550	1,150	8,200
(d)	6,540	1,120	5,420

Q.3 You are to complete the gaps on the following table?

	<b>Assets</b> RWF	<b>Liabilities</b> RWF	<b>Capital</b> RWF
(a)	55,000	16,900	?
(b)	?	17,200	34,400
(c)	36,100	?	28,500
(d)	119,500	15,400	?
(e)	88,000	?	62,000
(f)	?	49,000	110,000

Mr Balewa.: Pro Forma Solution

(a)

Сар	itai
RWF	RWF

Purc	hases
RWF	RWF

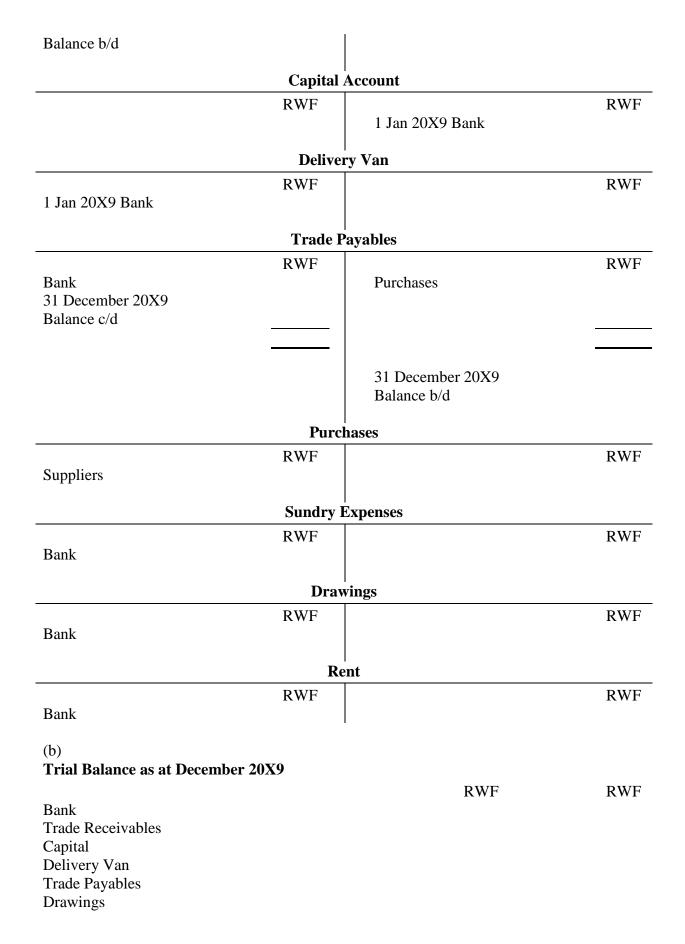
Canital

	Sa	les			
	RWF				RWF
		I			
None		Asset - Vehicle			
	RWF				RWF
Ad	ministrati	on Expenses			
	RWF				RWF
	Ba	 nk			
	RWF				RWF
_				_	
=				_	
	Trade P	ayables			
	RWF				RWF
	Trade Re	 			
	RWF				RWF
<u>-</u>				-	
<del>-</del>				_	
(b)		1			
Trial Balance					
			<b>Debit</b> RWF		C <b>redit</b> RWF
Capital			IX WY I		IX VV I
Van at Cost					
Trade Receivables					
Trade Payables					
Bank Sales					
Purchases					
Administration Expenses		_		_	

(c)			-4	
Statement of Comprehen	sive Income	for the Year ende	d 31 <sup>st</sup> December 2	20X2
			RWF	RWF
Sales				
Purchases				
Less Closing Inventory				
Cost of Goods Sold				
Gross Profit				
Less Expenses				
Administration Expenses Net Profit				
net Profit				
(d)				
	inancial Posit	ion as at 31 <sup>st</sup> Dece	ember 20X2	
				DWE
Non-current Assets			RWF	RWF
Van				
Current Assets				
Inventory				
Trade Receivables				
Bank			<del></del>	
Financed By:				
Capital Add: Net Profit				
Add: Net Profit			_	
<b>Current Liabilities</b>				
Trade Payables			-	
			=	
Mr Balewa.: Solution				
(a)	Cox	nital		
		pital		
	RWF	5 1		RWF
		Bank		5,000
		1		
	Purc	hases		
	RWF			RWF
Creditors	4,000			

	Sal	les	
	RWF	m 1 D : 11	RWF
		Trade Receivables	9,000
	Non-current A	Asset - Vehicle	
	RWF		RWF
Bank	2,500		
	Administrati	on Expenses	
	RWF		RWF
Bank	2,300		
	Ва	nk	
	RWF		RWF
Capital	5,000	Trade Payables	3,550
Trade Receivables	8,100	Van	2,500
		Administration Balance c/d	2,300 4,750
	13,100	Datance C/u	13,100
			13,100
	Trade P	ayables	
	RWF		RWF
Bank	3,550	Purchases	4,000
Balance c/d	$\frac{450}{4,000}$		4 000
			4,000
	Trade Re	ceivables	
	RWF		RWF
Sales	9,000	Bank	8,100
		Balance c/d	900
	9,000		9,000
(b)			
Trial Balance			
		Debit	Credit
		RWF	RWF
Capital			5,000
Van at Cost		2,500	
Trade Receivables		900	

Trade Payables Bank Sales Purchases	4,750 4,000	450 9,000
Administration Expenses	2,300 14,450	14,450
(c) Statement of Comprehensive Income for		
	RWF	RWF
Sales		9,000
Purchases	4,000	
Less Closing Inventory	(500)	
Cost of Goods Sold		3,500
Gross Profit		5,500
Less Expenses		(2.200)
Administration Expenses		(2,300)
Net Profit		3,200
7 D		
(d)	4 21St D 4 20X2	
Statement of Financial Position		
	RWF	RWF
Non-current Assets Van		2,500
<b>Current Assets</b>		
Inventory	500	
Trade Receivables	900	
Bank	4,750	6,150
		8,650
Financed By:		
Capital		5,000
Add: Net Profit		3,200
		8,200
Current Liabilities		(470)
Trade Payables		(450)
		8,650
Mr A. Igwe.: Pro Forma Solution	asima klad	
Trade Rec	ervables	
RWF		RWF
Sales	Bank	
	31 December 20X9	
	Balance c/d	
31 December 20X9		



Sales			
Purchase			
Sundry E	Expenses		
Rent	t's Wages		
Assistant	is wages		
double e	al balance is extracted before final adjustmentry has so far been correctly dealt with. Draness by the owner; therefore these are deducted	awings are amounts	
(c) Sta	tement of Comprehensive Income for the Year		
Sales		RWF	RWF
Less:	Cost of goods sold		
	Purchases		
	Closing Inventory on 31 December 20X9		
Gross Pro	ofit		
Less:	Expenses		
	Sundry		
	Rent		
Net Profi	Assistant's Wages		
11011			
(d)			
	Statement of Financial Position as at 31	st December 20X9	
		RWF	RWF
Non-cur Delivery	rent Assets		
Current			
Inventor			
	eceivables		
Cash at E	Bank		
Finance	d Rv:		

**Financed By:** Proprietor's interest Capital at 1 January

Profit for year	
Less: Drawings Current Liabilities Trade Payables	

## Mr A. Igwe: Solution

	Ba	nk	
	RWF		RWF
Capital	4,000	Delivery Van	3,900
Sales – Cash	15,000	Trade Payables	7,200
Trade Receivables	6,500	Sundry Expenses	2,200
	,	Drawings	2,000
		Rent	1,200
		Assistant's Wages	1,900
		31 December 20X9	
		Balance c/d	7,100
	25,500		25,500
Balance b/d	7,100		
	Sales A	ccount	
	RWF		RWF
		Cash Sales	15,000
		Trade Receivables	8,000
			23,000
	Assistant	's Wages	
	RWF		RWF
Bank	1,900		
	Trade Re	ceivables	
	RWF		RWF
Sales	8,000	Bank	6,500
		31 December 20X9	
		Balance c/d	1,500
	8,000		8,000

31 December 20X9	
Balance b/d	1,500

	Capital A	Account	
	RWF	1 Jan 20X9 Bank	RWF 4,000
	Deliver	y Van	
1 Jan 20X9 Bank	RWF 3,900		RWF
	Trade P	ayables	
Bank 31 December 20X9	RWF 7,200	Purchases	RWF 7,800
Balance c/d	<u>600</u> <u>7,800</u>		7,800
		31 December 20X9 Balance b/d	600
	Purch	nases	
Suppliers	RWF 7,800		RWF
	Sundry E	Expenses	
Bank	RWF 2,200		RWF
	Draw	vings	
Bank	RWF 2,000		RWF
	Re	nt	
Bank	RWF 1,200		RWF

## (b)

## Trial Balance as at December 20X9

	RWF	RWF
Bank	7,100	
Trade Receivables	1,500	
Capital		4,000
Delivery Van	3,900	
Trade Payables		600
Drawings	2,000	
Sales		23,000
Purchases	7,800	
Sundry Expenses	2,200	
Rent	1,200	
Assistant's Wages	1,900	
	27,600	27,600

The trial balance is extracted before final adjustments are made to ensure that the double entry has so far been correctly dealt with. Drawings are amounts taken out of the business by the owner; therefore these are deducted from the capital.

(c)				
	<b>Statement of Comprehensive Income</b>	for the Yea	ar ended 31 <sup>st</sup>	December 20X9

		RWF	RWF
Sales			23,300
Less:	Cost of goods sold		
	Purchases	7,800	
	Closing Inventory on 31 December 20X9	850	6,950
			16,050
Gross Pro	ofit		
Less:	Expenses		
	Sundry	2,200	
	Rent	1,200	
	Assistant's Wages	1,900	5,300
Net Profi	t		10,750
(d)			
	Statement of Financial Position as at 31	st December 20X9	
		RWF	RWF
Non-cur	rent Assets		
Delivery	Van		3,900
Current	Assets		
Inventory	<i>y</i>	850	
Trade Re	ceivables	1,500	
Cash at E	Bank	7,100	9,450

13,350

Financed By			
Proprietor's in		4,000	
Capital at 1 January			
Profit for year		10,750	
. D.		14,750	
Less: Drawing		2,000	
Current Liab		600	
Trade Payable	es e	600	
		13,350	
BSB Ltd:	Pro Forma Solution		
Sta	tement of Financial Position of BSB Ltd. as at 31st December 20X3		
	RWF	RWF	
Non-current		10,11	
Premises	110000		
Equipment			
Current Asse	ets ———		
Inventory			
Trade Receiva	ables		
Cash in Hand			
	<del></del> -		
Financed By:	•		
Capital			
-	Comprehensive Income		
	comprehensive meanic		
<b>Current Liab</b>	pilities:		
Creditors	<del></del>		
Bank Overdra	nft		
BSB Ltd: So	lution		
	Statement of Financial Position As at 31 <sup>st</sup> December 20X3		
	RWF	RWF	
Non-current			
Premises	10,410		
Equipment	5,720	16,130	
Current Asse		,	
Inventory	2,431		
Trade Receiva			
Cash in Hand	,	5,119	
		21,249	
Financed By:	•		
Capital	-	6,000	
	Comprehensive Income	11,292	
	1	17,292	
		- · ,->-	

	rrent Lial	oilities:		2 (50	
Creditors Bank Overdraft				2,678 1,279	3,957
					21,249
<b>Ехе</b> 1.	ercise 1: (d)	Solution			
2.	(b)				
2. 3.	(a)				
<i>3</i> . 4.	(a) (b)				
<del></del> . 5.	(a)				
5. 6.					
	(c)				
7. 8.	(d)	Cuaditana and (	Comital		
0.	Assets:	Creditors and ( es: Machinery, mo	-	d Inventory	
	Liuomin	es. Macimiery, inc	otor veineres un	a inventory	
PT	r Limiti		Pro Forma		
	Statem	ent of Comprehe	nsive Income	for the year ended 31 <sup>st</sup> Decembe RWF	
Sal	es			KWF	RWF
Les		st of Sales			
Gro Les	ss Profit	ministration Expe	nses		
Les		ling and Distribut			
Net	Profit				
			PTT Lin	iited	
		Statement of I	Financial Positi (Horizont	ion as at 31 <sup>st</sup> December 20X0	
			RWF	ar Day out)	RWF
Assets		Liabilities			
Non-current Assets		Share Capital Reserves (Profit for Year)			
				Shareholders Funds	
	rrent Asso	ets		Non-current Liabilities	
Inventory Trade Receivables				Current Liabilities	

## PTT LIMITED

# Statement of Financial Position as at 31<sup>st</sup> December 20X0 (Vertical Layout)

		RWF	RWF					
<b>Employment of Capital</b>								
Non-current Assets								
<b>Current Assets</b>								
Inventory								
Trade Receivables								
Capital Employment								
Share Capital Reserves (Revenue)								
Shareholders Funds								
Non-current Liabilities								
Current Liabilities								
PTT LIMITED: Solution								
Statement of Comprehensive	Income for	or the year ended 31st December	20X0					
•		RWF	RWF					
Sales			30,000					
Less: Cost of Sales			20,000					
Gross Profit			10,000					
Less: Administration Expenses		(3,000)						
Selling and Distribution E	xpenses	(4,000)	(7,000)					
Net Profit			3,000					
		. •						
G	PTT Limi							
Statement of Financial Position as at 31 <sup>st</sup> December 20X0 (Horizontal Layout)								
	RWF		RWF					
Assets		Liabilities						
Non-current Assets	8,800	Share Capital	3,500					
		Reserves (Profit for Year)	3,000					
		<b>Shareholders Funds</b>	6,500					
<b>Current Assets</b>								
Inventory	400	Non-current Liabilities	3,000					
Trade Receivables	800	Current Liabilities	500					
	10,000		10,000					
			- ,					

### PTT LIMITED

# Statement of Financial Position as at 31<sup>st</sup> December 20X0 (Vertical Layout)

	RWF	RWF
<b>Employment of Capital</b>		8,800
Non-current Assets		
Current Assets		
Inventory	400	
Trade Receivables	800	1,200
		10,000
Capital Employment		
Share Capital		3,500
Reserves (Revenue)		3,000
Shareholders' Funds		6,500
Non-current Liabilities		3,000
Current Liabilities		500
		10,000

### **Exercise 2:** Solution

- 1. (c)
- 2. (c)
- 3.
- RWF
- (a) 38,100
- (b) 51,600
- (c) 7,600
- (d) 104,100
- (e) 26,00
- (f) 159,000

# **BLANK**

# **Study Unit 4**

### **Accruals and Prepayments**

### Contents

- A. Accruals and Prepayments
- B. Questions/Solutions

### A. ACCRUALS AND PREPAYMENTS

The overriding criteria when preparing accounts, is that the Statement of Comprehensive Income must give a true and fair view of the profit or loss earned for the period and that the Statement of Financial Position must give a true and fair view of the position of the entity at a specified date. In order to achieve this true and fair view, a number of concepts were introduced and are followed. These are:

Going Concern Continuity of the entity in its present form for the foreseeable

future - there is no intention to put the company into liquidation or

drastically to cut back the scale of operations

**Prudence** Cautious presentation of the entity's financial position. Profits are

recognised only when realised while losses are provided for as

soon as they are foreseen

Accruals Revenue earned in the period matched with costs incurred in

earning it, not as money is received or paid

**Consistency** There is similar accounting treatment of like items within each

accounting period and from one period to the next

**Entity** The accounts recognise the business as a distinct separate entity

from its owners

**Money Measurement** Accounts only deal with those items to which a monetary value

can be attributed

**Materiality** If omission, misstatement or non-disclosure affects the view given,

item is material and disclosure is required

**Substance over Legal** 

Form Recognises economic substance from legal form e.g. assets

acquired on hire purchase

**Stable Monetary Unit** The value of the monetary unit used is consistent over time

**Accounting Periods** Accounts are prepared for discrete time periods

On examination of the definition of the "Accruals" concept - revenue earned in the period matched with costs incurred in earning it, and not as money is received or paid - the entire concept of accruals and prepayments is born. In other words, the profit as reported for a period will include some invoices/expenses not yet received but the costs of which relate to the period - accrued expenses - while some invoices cover a period of time beyond the time frame of the present accounts – pre-payments or payments in advance.

### **EXAMPLE 1**

**ACC LTD** commenced business on 1 Jan 20X4. During the first year of trading, the following telephone invoices were received.

### TELEPHONE ACCOUNT

				· <del>-</del>	
DR					CR
		RWF			RWF
Feb	Invoice – Jan	600	31 Dec	Statement	of
				Comprehensive 1	Income
Mar	Invoice – Feb	600			
Apr	Invoice – Mar	600			
May	Invoice – Apr	600			
Jun	Invoice – May	600			
Jul	Invoice – Jun	600			
Aug	Invoice – Jul	600			
Sep	Invoice – Aug	600			
Oct	Invoice – Sep	600			
Nov	Invoice – Oct	600			
Dec	Invoice – Nov	600			

If the account was closed now, the figure transferred to the Statement of Comprehensive Income would be RWF6,600. However, the invoice for December has not been received. In order to give the correct charge for telephone in the period, a journal must be posted:

Now, the telephone account can be closed off and the figure of RWF7,200 transferred to the Statement of Comprehensive Income . The figure of RWF600 will appear in the Statement of Financial Position under current liabilities. In Jan, the accrual of RWF600 is reversed -  $\frac{1}{2}$ 

On receipt of the invoice in January, the invoice is processed as normal.

### TELEPHONE ACCOUNT

DR						CR
		RWF				RWF
Feb	Invoice – Jan	600	31 Dec	Statement	of	7,200
				Comprehensive	e Income	
Mar	Invoice – Feb	600				
Apr	Invoice – Mar	600				
May	Invoice – Apr	600				
Jun	Invoice – May	600				
Jul	Invoice – Jun	600				
Aug	Invoice – Jul	600				
Sep	Invoice – Aug	600				

Oct	Invoice – Sep	600			
Nov	Invoice – Oct	600			
Dec	Invoice – Nov	600			
Dec	Accrual – Dec	600			
		7,200			7,200
Jan	Invoice – Dec	600	Jan	Accrual – Dec	600

### **EXAMPLE 2**

**ACC LTD** paid an insurance bill in January 20X4, for RWF3,000, which covered assets on a temporary basis. During the next six months, a number of other assets were included and on 30<sup>th</sup> June 20X4, the finance director negotiated the insurance premium for the following 12 months. The premium agreed was RWF7,000 for the year, which was paid immediately.

### **INSURANCE ACCOUNT**

DR						CR
		RWF				RWF
Jan	Invoice	3,000	31 Dec	Statement	of	
				Comprehensiv	e Income	
June	Invoice	7,000		-		
		,				

If this account is closed now, with the costs transferred to the Statement of Comprehensive Income, the profit or loss would be distorted by RWF3,500. To prevent this, a journal entry is posted:

DR Prepayments 3,500

CR Insurance 3,500

The account can now be closed and the costs of RWF6,500 transferred to the Statement of Comprehensive Income . The figure of RWF3,500 will appear in the Statement of Financial Position under current assets. In January 20X5, the journal is reversed to ensure the cost transferred from 20X4 is correctly accounted for in 2005.

DR Insurance 3,500

CR Prepayments 3,500

### **INSURANCE ACCOUNT**

DR					CR
		RWF			RWF
Jan	Invoice	3,000	31 Dec	Statement of	6,500
				Comprehensive Income	
June	Invoice	7,000		Prepayments	3,500
		10,000			10,000

Jan Prepayment 3,500

### Accruals and Prepayments - Alternative Approach

The alternative approach to accruals and prepayments is to enter these as balancing figures in the respective ledger accounts. These balances are then brought down in the next accounting period.

### EXAMPLE 1

### TELEPHONE ACCOUNT

DR					CR
		RWF			RWF
Feb	Etc Invoices	6,600	Dec	Statement of	7,200
				Comprehensive Income	
Dec	Balance c/d	600			
		7,200			7,200
			Jan	Balance b/d	600

### EXAMPLE 2

### INSURANCE ACCOUNT

DR						CR
		RWF				RWF
Jan	Invoice/Bank	3,000	Dec	Balance c/d		3,500
June	Invoice/Bank	7,000	Dec	Statement	of	6,500
				Comprehensive I	ncome	
		10,000				10,000
Jan	Balance b/d	3,500				

### B. QUESTIONS/SOLUTIONS

### **Questions**

### 1. Mr T. Jalloh.

On 1 January 20X4 the following balances, among others, stood in the books of Mr T. Jalloh.:

- (a) Lighting, (Dr) RWF277.
- (b) Insurance, (Dr) RWF307.

During the year ended 31 December 20X4 the information related to these two accounts is as follows:

- (i) Fire insurance, RWF960, covering the year ended 30 April was paid.
- (ii) General insurance, RWF630, covering the year ended 31 August 20X5 was paid.
- (iii) An insurance rebate of RWF55 was received on 30 June 20X4.
- (iv) Electricity bills of RWF874 were paid.
- (v) An electricity bill of RWF83 for December 20X4 was unpaid as on 31 December 20X4.
- (vi) Fuel bills of RWF1,260 were paid.
- (vii) Stock of oil as on 31 December was RWF92.

### 2. Mr J. Osie.

Mr J. Osie.'s year ended on 30 June 20X4. Write up the ledger accounts, showing the transfers to the final accounts and the balances carried down to the next year for the following:

- (a) Stationery: Paid for the year to 30 June 20X4 RWF855; Stocks of stationery at 30 June 20X3 RWF290; at 30 June 20X4 RWF345.
- (b) General expenses: Paid for the year to 30 June 20X4 RWF590; Owing at 30 June 20X3 RWF64; Owing at 30 June 20X4 RWF90.
- (c) Rent and Rates (combined account): Paid in the year to 30 June 20X4 RWF3,890; Rent owing at 30 June 20X3 RWF160; Rent paid in advance at 30 June 20X4 RWF250; Rates owing at 30 June 20X3 RWF205; Rates owing 30 June 20X4 RWF360.
- (d) Motor Expenses: Paid in the year to 30 June 20X4 RWF4,750; Owing as at 30 June 20X3 RWF180; Owing as at 30 June 20X4 RWF375.
- (e) Commission Receivable: Received during the year to 30 June 20X4 RWF850; owing at 30 June 20X3 RWF80; owing as at 30 June 20X4 RWF145.

### **Solutions**

### 1. Mr T. Jalloh.

### **LIGHTING & FUEL**

		RWF			RWF
Jan 1	Balance b/d	277	Dec	Statement of	2,402
			31	Comprehensive	
				Income	
Dec	Bank (Electric)	874	Dec	Stock c/d	92
31			31		
Dec	Bank (Fuel)	1,260			
31					
Dec	Owing c/d	83			
31					

		2,494			2,494
		INSURA	ANCE		
		RWF			RWF
Jan 1	Balance b/d	307	Jun 30	Bank	55
Dec	Bank (Fire)	960	Dec	Statement of	1,102
31			31	Comprehensive	
				Income	
Dec	Bank (General)	630	Dec	Prepaid c/d*	740
31			31		
		1,897			1,897
*Prepa	id calculated: Fire 4	months 960 x 4/	/12	=	320
	Gener	al 8 months x 8/	12	=	420_
					740

### 2. Mr J. Osie.

(a)

### **STATIONERY**

	DIMITO (EMI							
20X3			20X4					
Jul 1	Stock b/f	290	Jun 30	Statement of Comprehensive Income	800			
20X4								
Jun 30	Cash & Bank	855	Jun 30	Stock c/d	345			
		1,145			1,145			

(b)

### **GENERAL EXPENSES**

20X4			20X3		
Jun 30	Cash & Bank	590	Jul 1	Owing b/f	64
Jun 30	Owing c/d	90	20X4		
			Jun 30	Statement of Comprehensive Income	616
		680		1	680

(c)

### **RENT & RATES**

20V4			20V2		
20X4			20X3		
Jun 30	Cash & Bank	3,890	Jul 1	Owing b/f	
Jun 30	Rates Owing c/d	360		Rent	160
				Rates	205
			20X4		
			Jun 30	Statement of	3,635
				Comprehensive	
				Income	
			Jun 20	Rent prepaid c/d	250
		4,250			4,250
		4,250		Comprehensive Income	

(d)

### MOTOR EXPENSES

20X4 Jun 30 Jun 30	Cash & Bank Owing c/d	4,750 375	20X3 Jul 1 20X4	Owing b/f	180
Jun 30	Owing C/u	313	Jun 30	Statement of Comprehensive Income	4,945
		5,125			5,125

(e)

### COMMISSION RECEIVABLE

20X3			20X4		
Jul 1	Owing b/f	80	Jun 30	Cash & Bank	850
20X4	_		Jun 30	Owing c/d	145
Jun 30	Statement of Comprehensive Income	915			
		995			995

# Trade Receivables, Bad Debts and Provisions Contents A. Provisions B. Trade Receivables, Bad Debts, Bad Debts Recovered and Provision for Bad Debts C. Other Provisions D. Provisions for Discounts Allowed

E.

F.

**Provisions for Discounts Received** 

**Question/Solutions** 

### A. PROVISIONS

Leading on from accruals and prepayments, in order to insure the accounts give a true and fair view, certain provisions may have to be created. Examples could include:

- Bad debts,
- Provision for bad debts,
- Bad debts recovered and
- Provisions for discounts both discount allowed and received.

# B. TRADE RECEIVABLES, BAD DEBTS, BAD DEBTS RECOVERED AND PROVISION FOR BAD DEBTS

The overriding criterion is the prudence concept - provide for all bad debts. Such bad debts are written off as an expense in the Statement of Comprehensive Income . A provision for bad debts is an estimate of the expense for bad debts. The amount of the initial provision is charged to the Statement of Comprehensive Income . When a provision exists but is subsequently increased, the amount of the increase is a charge in the Statement of Comprehensive Income . When a provision exists and is reduced, the decrease is recorded in Statement of Comprehensive Income as income or as a reduction in the bad debt expense. The Statement of Financial Position must also be adjusted. The value of Trade Receivables should be shown in the Statement of Financial Position after deducting the bad debt provision (in full not just the change in the provision).

### **BAD DEBTS**

When a company sells goods/services, the effect of which is to

DR Trade Receivables

**CR** Sales

When the cash/cheque has been received, the effect is

DR Bank

**CR Trade Receivables** 

The company who has purchased the goods/services records these transactions as follows:

**DR** Purchases

CR Trade Payables

When the company makes payment to the creditor

DR Trade Payables

CR Bank

With each sale, there is a risk associated with it - that is the risk that the money may not be received i.e. that the debtor may not pay. From time to time, entities within an industry go bankrupt or are put into liquidation. The result of which is that the payables may get not paid at all or get x Rwandan Francs for every RWF1,000 due. From the suppliers' view, some entries must be posted in the accounts to adjust for this.

### **EXAMPLE**

**BAD LTD** sold goods on credit for RWF1,000 to DE Ltd. DE Ltd. subsequently went into liquidation and BAD Ltd does not expect to receive any money. Record the transactions in the books of BAD Ltd.

Journal Entries
On selling the goods

RWF RWF

DR Trade Receivables – DE Ltd 1,000

CR Sales 1,000

On receipt of notice of Liquidation

RWF RWF

DR Bad Debts A/C 1,000

CR Trade Receivables – DE Ltd 1,000

At the end of the period, close the Bad Debts account and transfer the expense to the Statement of Comprehensive Income .

The net effect of this is that the asset is not being recognised and the benefit of the sale is not recognised in the profit and loss for the period.

### **BAD DEBTS RECOVERED**

Where the liquidator states that x Rwandan Francs in the RWF1 will be paid, *prudence* prevails - profits are recognised only when realised while losses are provided for as soon as they are foreseen - and the above journal should still be posted. On receipt of the x Rwandan Francs, the amount can be dealt as a bad debt recovered. The <u>journal</u> entry is:

DR Trade Receivables - with the amount received

CR Bad Debts recovered

DR Bank - with the amount received CR Trade Receivables

The amount received is posted to the trade receivables individual account twice. Once when notification is received from the liquidator stating the amount and date when it will be paid to acknowledge monies due and on the second time, then the actual amount is received. This is to ensure maximum information in relation to the trade receivables is available on the Trade Receivables' individual account. It also complies with the *prudence* concept.

At the end of the period, the balance on the bad debt recovered is transferred to the Statement of Comprehensive Income as revenue.

### **DOUBTFUL DEBTS**

From time to time, the management of the company will review outstanding Trade Receivables to assess their collectability. Any known bad debts are written off as described above. Management may concede that while all known bad debts are written off, there may be other Trade Receivables who will not pay the full debt. In these instances, a provision for bad debts is created. There are two types of provisions:

- (a) Specific provision
- (b) General provision

A <u>specific provision</u> is created where individual accounts throughout the Trade Receivables' ledger are identified where invoices are under dispute and either the full amount of the invoice or part of the invoice will remain unpaid. A list of Trade Receivables' names, together with the amount, is compiled and totalled. The total amount is the amount to be provided by way of specific provision.

A <u>general provision</u> is created where no one individual account can be identified where invoices are subject to dispute. The provision is created on a generalisation that x% of Trade Receivable will not pay.

Irrespective of whether the provision is a specific or a general provision, the journal entries are still the same. To create an opening provision, the journal entries are:

DR Statement of Comprehensive Income –
Provision for Bad Debts
CR Provision for Bad Debts Account

### **BAD DEBT PROVISION A/C**

DR					CR
		RWF			RWF
Yr 1	Balance c/d	7,000	Yr 1	Bad Debts	7,000
		7,000			7,000
			Yr 2	Balance b/d	7,000

The balance in the Bad Debt Provision A/c is shown in the Statement of Financial Position, under Current Assets, deducted from the Trade Receivables figure. The provision has the effect of reducing the asset, while the amount written off to the Statement of Comprehensive Income ensures that the benefit of the sale is not recognised in the Statement of Comprehensive Income for the period. This again agrees with the requirements of the prudence concept.

In the second and subsequent years, the closing balance from the previous year becomes the opening balance for the next year. Management must review Trade Receivables' accounts on a yearly basis using the same criteria as described. After the review is carried out and a figure for the final provision for bad debts is agreed, the Provision for Bad Debts Account may comply with one of these three situations:

- 1. The amount for the provision for this year *agrees exactly* with the provision for last year.
- 2. The amount for the provision for this year is *higher* than the provision for last year.
- 3. The amount for the provision for this year is *lower* than the provision for last year.

If the amount for this year's provision for this year agrees exactly with the provision for last year, there is no change in the provision for bad debts account.

### **BAD DEBT PROVISION A/C**

DR					CR
Yr 1	Balance c/d	RWF 7,000	Yr 1	Bad Debts	RWF 7,000
111	Barance C/u	7,000	111	Dad Devis	7,000
Yr 2	Balance c/d	7,000	Yr 2	Balance b/d	7,000 7,000
			Yr 3	Balance b/d	7,000

Where the amount for the provision for this year is <u>higher</u> than the provision for last year. Journal entry is:

DR Provision for Bad Debts – Statement of Comprehensive Income

CR Provision for Bad Debts Account

# **BAD DEBT PROVISION A/C**

DR						CR
		RWF				RWF
Yr 1	Balance c/d	7,000	Yr 1	Bad Debts		7,000
		7,000				7,000
			Yr 2	Statement	of	1,000
				Comprehensive Income		
Yr 2	Balance c/d	8,000	Yr 2	Balance b/d		7,000
		8,000				8,000
			Yr 3	Balance b/d		8,000

Where the amount for the provision for this year is <u>lower</u> than the provision for last year. The journal entry is:

DR Provision for Bad Debts Account

CR Provision for Bad Debts – Statement of Comprehensive Income

# BAD DEBT PROVISION A/C

DR					CR
Yr 1	Balance c/d	RWF 7,000 7,000	Yr 1	Bad Debts	RWF 7,000 7,000
Yr 2	Statement of Comprehensive Income	1,000			
Yr 2	Balance c/d	6,000 7,000	Yr 2	Balance b/d	7,000 7,000
			Yr 3	Balance b/d	6,000

The full amount of the bad debt provision is deducted from the trade receivables in the Statement of Financial Position.

### **Statement of Financial Position Extract:**

	RWF
Current Assets	
Trade Receivables	100,000
Less Bad Debt Provision	6,000
	94,000

### C. OTHER PROVISIONS

A company' management may provide for other costs and revenues, by way of provisions. The most common are discount allowed and discount received but there may be others. However, the accounting treatment will be similar throughout.

There are two types of discounts - trade discounts and cash discounts. A trade discount is a discount which is given when the sale transaction is being completed between two parties of the same or linked trades. A cash discount is given on settlement of the debt if settlement is within a specified period of time. For example, two people go into a timber merchant's yard. One person works in the trade, the other not. The trade discount would normally be given to the person who works in the trade while the one not working in the trade must pay the full price. Both agree to pay immediately. Both may now get the cash discount. So, in hindsight, the person who works in the industry gets both the trade discount and the cash discount while the person who works outside the trade only gets the cash discount.

Irrespective of whether the discount is a trade discount or a cash discount, a company may give a discount to their trade receivables - discount allowed - or receive a discount from their trade payables - discount received. At period end the management must review both the Trade Receivables accounts and the Trade Payables accounts to estimate the amount of discounts involved. Once agreed upon, the necessary journal entries must be made.

### D. PROVISIONS FOR DISCOUNTS ALLOWED

Where a discount is being established for the first year, the journal entry is:

DR Provision for Discount Allowed – Statement of Comprehensive Income

CR Provision for Discount Allowed Account

# PROVISION FOR DISCOUNT ALLOWED A/C

<u>DR</u>					CR
		RWF			RWF
Yr 1	Balance c/d	1,000	Yr 1	Discount Allowed	1,000
		1,000			1,000
			Yr 2	Balance b/d	1,000

In the second and subsequent years, the closing balance from the previous year becomes the opening balance for the next year. Management must review Trade Receivables accounts on a yearly basis using the same criteria as described. After the review is carried out and a figure of a final provision for discounts allowed is agreed, the Provision for Discounts Allowed Account may comply with one of these three situations:

- 1. The amount for the provision for this year *agrees exactly* with the provision for last year.
- 2. The amount for the provision for this year is *higher* than the provision for last year.

3. The amount for the provision for this year is *lower* than the provision for last year.

The necessary adjustments apply here as with the provision for bad debts.

The full amount of the provision for discount allowed account is deducted from Trade Receivables in the Statement of Financial Position. The provision has the effect of reducing the Trade Receivables shown in the Statement of Financial Position.

The discount allowed provision is usually calculated as a percentage of Trade Receivables after deducting the year end bad debt provision.

### **Example**

The year end Trade Receivables figure for ALL Ltd was RWF20,400. You are supplied with the following information:

- (a) A customer has been declared bankrupt owing RWF400. This is to be written off.
- (b) It has been decided that a 1% provision for discounts allowed should be made.
- (c) The provision for doubtful debts should be 3% of Trade Receivables.
- (d) The bad debts provision was RWF360.

### **Solution**

- 1. Bad Debt Expense ... RWF400
- 2. Bad Debt Provision (RWF20,400 400) x 3% = RWF600.
- 3. The increase in the bad debt provision is RWF600 360 i.e. RWF240.
- 4. The discount allowed provision is calculated as follows:

(RWF20,400 – 400 – 600) x 1% ... RWF194.

### **Statement of Comprehensive Income Entries**

•	RWF
Bad Debt Expense (W1)	400
Increase in Bad Debt Provision (W3)	240
Increase in Discount Allowed Provision (W4)	194

### **Statement of Financial Position**

		RWF	RWF
Trade	Receivables	20,000	
Less:	Bad Debt Provision	(600)	
	Provision for Discounts Allowed	(194)	
			19,206

### E. PROVISIONS FOR DISCOUNTS RECEIVED

Where a discount provision is being set up and received for the first year, the journal entry is:

DR Provision for Discount Received Account

# CR Provision for Discount Received – Statement of Comprehensive Income

### PROVISION FOR DISCOUNT RECEIVED A/C

DR					CR
		RWF			RWF
Yr 1	Statement	of 1,500	Yr 1	Balance c/d	1,500
	Comprehensive Income				
		1,500			1,500
Yr 2	Balance b/d	1,500			

In the second and subsequent years, the closing balance from the previous year becomes the opening balance for the next year. Management must review Trade Payables accounts on a yearly basis using the same criteria as described. After the review is carried out and a figure of a final provision for discounts received is agreed, the Provision for Discounts Received Account may comply with, again, one of these three situations:

- 1. The amount for the provision for this year *agrees exactly* with the provision for last year.
- 2. The amount for the provision for this year is *higher* than the provision for last year.
- 3. The amount for the provision for this year is *lower* than the provision for last year.

If the amount for this year's provision for this year agrees exactly with the provision for last year, there is no change in the provision for discount received account.

### PROVISION FOR DISCOUNT RECEIVED A/C

DR					CR
<b>3</b> 7 1	I D	RWF	<b>V</b> 7 1	D-1/4	RWF
Yr 1	Income Received	1,500 1,500	Yr 1	Balance c/d	1,500 1,500
X. 0	D 1 1/1		X7. 0	D.1. (1	
Yr 2	Balance b/d	1,500 1,500	Yr 2	Balance c/d	1,500 1,500
Yr 3	Balance c/d	1,500			
Yr 3	Balance c/d	1,500			1,500

Where the amount for the provision for this year is higher than the provision for last year. Journal entry is:

DR Provision for Discount Received Account – with the increase

CR Provision for Discount Received – Statement of Comprehensive Income

### PROVISION FOR DISCOUNT RECEIVED A/C

DR					CR
		RWF			RWF
Yr 1	Statement	of 1,500	Yr 1	Balance c/d	1,500
	Comprehensive Income				
		1,500			1,500
Yr 2	Balance b/d	1,500	Yr 2	Balance c/d	2,000
Yr 2	Statement	of 500			
	Comprehensive Income				
		2,000			2,000
Yr 3	Balance c/d	2,000			

Where the amount for the provision for this year is lower than the provision for last year. The journal entry is:

DR Provision for Discount Received Account – Statement of Comprehensive Income

CR Provision for Discount Received Account

# PROVISION FOR DISCOUNT RECEIVED A/C

DR					CR
Yr 1	Discount Received	RWF 1,500	Yr 1	Balance c/d	RWF 1,500
V., 2	Dolon oo h/d	1,500	V., 2	Discount Dessived	1,500
Yr 2	Balance b/d	1,500	Yr 2 Yr 2	Discount Received Balance c/d	500 1,000 1,500
Yr 3	Balance c/d	1,000			1,500
113	Darance C/d	1,000			

The provision for discount received account is shown in the Statement of Financial Position, under Current Liabilities, relating to Trade Payables. The provision has the effect of reducing the total liability due to Trade Payables.

### **Example of an Aged Trade Receivables Listing:**

	Total Outstandi	Dec	Nov	Oct	Over 3	Over 6
	ng	D. 11 11 11 11 11 11 11 11 11 11 11 11 11	DIVE	DIVE	Mths	Mths
	RWF	RWF	RWF	RWF	RWF	RWF
P. Red	2,000	1,000	1,000	-	-	-
B. Brown	10,000	10,000	-	-	-	-
G. Green	5,000	1,000	1,500	-	1,500	-
N. Blue	4,000	500	500	1,500	750	750
L. Yellow	1,500	500	-	-	-	1,000
	22,500	13,000	3,000	1,500	2,250	1,750

Management may use an aged Trade Receivables Listing to assess likelihood of the debt not being paid. A higher provision is set against long outstanding sums.

### F. QUESTION/SOLUTION

### Question

### 1. Mr N. Keita.

The books of Mr N. Keita. showed a Provision for Bad Debts amounting to RWF1,400 on 1<sup>st</sup> February 20X4. The total debts, at that date, amounted to RWF36,000 of which it was known that RWF1,000 would not be received. It was decided to make the Provision for Bad Debts to an amount equal to 5% of the Trade Receivables.

### You are required to show:

- (a) The Provision for Bad Debts Account after implementing the foregoing transactions.
- (b) How the Trade Receivables will appear on the Statement of Financial Position.

### Solution - Mr N. Keita.

### PROVISION FOR BAD DEBTS

DR			CR
	RWF		RWF
Balance c/d (W1)	1,750	1 Feb X4 Balance b/d	1,400
		Statement of Comprehensive	350
		Income	
	1,750		1,750

### **BAD DEBTS A/C**

DR			CR
	RWF		RWF
Trade Receivables	1,000	Statement of Comprehensive	1,000
		Income	
W1 Provision for Bad Deb	ots		
Trade Receivables			36,000
Less Bad Debts written off			(1,000)
			35,000
Provision required @ 5%			1,750
Provision at 1 <sup>st</sup> Feb 20X4			(1,400)
Increase required in provision	on		350
Statement of Comprehens	ive Income En	atries	
			RWF
Bad Debt Expense			1,000
Increase in Bad Debt Provis	sion (W1)		350
Statement of Financial Pos	sition Extract		
			RWF
Trade Receivables			35,000
Less: Provision for Bad Deb	ots 5%		1,750
			33,250

**Statement of Comprehensive Income** – Take the increase/decrease in provision to Statement of Comprehensive Income and deduct the full amount of the provision from Trade Receivables in Statement of Financial Position.

### 2. A Business

A Business started trading on 1<sup>st</sup> January 20X6. During the two years ended at 31<sup>st</sup> December 20X6 and 20X7 the following debts were written off to bad debts account on the dates stated.

31	August	20X6	MR W Balewa	RWF85
30	September	20X6	MR S Ayim	RWF140
28	February	20X7	MR LJ Fofana	RWF180
31	August	20X7	MR N Muller	RWF60
30	November	20X7	MR A Orji	RWF250

On 31<sup>st</sup> December 20X6 there had been a total of trade receivables remaining of RWF40,500. It was decided to make a provision for doubtful debts of RWF550.

On 31<sup>st</sup> December 20X7 there had been a total of trade receivables remaining of RWF47,300. It was decided to make a provision for doubtful debts of RWF600.

### You are required to show:

- (a) The Bad Debts Account for each of the two years, with the provisions included in this account.
- (b) The charges to the Statement of Comprehensive Income for each of the two years.
- (c) The relevant extracts from the Statement of Financial Position as at  $31^{st}$  December 20X6 and  $31^{st}$  December 20X7.

### **Solution – A Business**

(a)

	BAD DEBTS A/C					
		RWF				RWF
20X6			20X6			
Aug 31	MR WBalewa	85	Dec 31	Statement Comprehensive Income	of	775
Sep 30	MR SAyim	140				
Dec 31	Provision c/d	<u>550</u> <u>775</u>				775
20X7			20X7			
Feb 28	MR LJ Fofana	180	Jan 1	Provision b/d		550
Aug 31	MR NMuller	60	Dec 31	Statement Comprehensive Income	of	540
Nov 30	MR AOrji	250				
Dec 31	Provision c/d	600 1,090				1,090

(b)		Statement of Comprehensive Income (Extracts)	
			RWF
	20X6	Bad Debts	775
	20X7	Bad Debts	540
(c)			
		Statement of Financial Position (Extracts)	
	20X6		RWF
	Trade R	teceivables	40,500
	Less Pro	ovision for Bad Debts	(550)
			39,950

20X7

Trade Receivables	47,300
Less Provision for Bad Debts	(600)
	46,700

# Study Unit 6 Control Accounts Contents A. Control Accounts B. Trade Receivables Control Account C. Trade Payables Control Account D. Questions/Solutions

### A. CONTROL ACCOUNTS

The two most common examples of control accounts are the sales ledger control account and purchases ledger control account. These are sometimes known respectively as the trade receivables ledger and the trade payables ledger control accounts.

A control account (or total account) is debited and credited with the total amounts of all transactions which have been debited and credited in detail to individual ledger accounts. For example, a company has 100 credit sales transactions with its Trade Receivables in a particular period, the total of these transactions is debited to the Trade Receivables Control account and each individual transaction is debited to the individual debtor account. The Trade Receivables control in this instance acts as a control on the Sales ledger, since the balance on the Trade Receivables control account at any time should equal the sum of the balances of all individual Trade Receivables' accounts within that ledger, and provides a check on the accuracy of such balance. The Trade Payables Control account and the Purchases Ledger operate in the same way.

The principle on which the control account is based is known, together with information of the additions and deductions entered in the account, the closing balance can be calculated. Applying this to a complete personal ledger the total of opening balance together with the additions and deductions during the period should give the total of closing balances.

### **Format of Control Accounts**

Sometimes considerable confusion arises over which side of the Control Accounts (i.e. Debit or Credit) should the different aspects of the transaction be included. So it is important to emphasise at this point that control accounts are <u>not</u> necessarily a part of the double entry system. They are merely <u>arithmetical proofs</u> performing the same function as a trial balance to a particular ledger.

### (a) Memorandum Accounts

It is usual to find the control accounts in the same form as an account, with the totals of the debit entries in the ledger on the left hand side of the control account, and the totals of the various credit entries in the ledger on the right hand side of the control account. Therefore, the control accounts are treated as an integral part of the double entry system, the balances of the control accounts being taken for the purpose of extracting a trial balance. In this case the personal accounts are being used as memorandum records only, i.e. they do not form part of the double entry system.

### (b) Self-Balancing Ledger

A self-balancing ledger is one whose balances, when extracted, form a complete trial balance. It is obvious that the Trade Receivables and Trade Payables ledgers will not balance, because the balances they contain will be one sided. Thus the creditor's ledger will comprise all credit balances, the debtors' ledger all debit balances. The ledgers could be made self-balancing by means of a control or total account, which would be an extra account inserted at the back of the ledger to make it self-balancing.

Items are posted to the individual ledger accounts in the usual way, but when the postings are complete, the total is posted to the opposite side of the control account.

Therefore, at the end of a period the balances on the control account will be equal and opposite to the sum of balances on the ledger accounts thus proving the ledger and allowing a trial balance to be extracted for each ledger. The principle of check underlying the total account is that "the whole must be equal to the sum of all its parts".

The remainder of this note is based on the assumption that the control accounts form an integral part of the double entry system while the individual balances on personal ledger accounts are being used for memorandum purposes only.

### B. THE TRADE RECEIVABLES CONTROL ACCOUNT

This account is debited with the total of Trade Receivables brought forward from the previous period. For the period in question the account is then debited with the total of all the items which have been debited in detail to individual personal accounts in the sales ledger, and credited with the total of all the items which have been credited to such accounts. The balance of the Trade Receivables control account should therefore be equal to the total of all individual balances appearing in the sales ledgers at the end of the period.

It must be remembered that the sales ledger may contain a few accounts showing credit balances, and the balance of the Trade Receivables control account will only represent the differences between the total of the debit balances and the total of the credit balances (if any) in the sales ledger. Therefore, an adjustment should be made to bring down balances on both sides of the Trade Receivables control account.

The following is an illustration showing some of the items which will appear in the Trade Receivables control account:

### **Trade Receivables Control Account**

	RWF		<b>RWF</b>
Opening Balance	i	Opening Credit Balance	i
Sales made during the period	ii	Cash received from Trade Receivables	iv
Dishonoured bills and cheques	iii	Discounted allowed	vii
Cash refunded to Trade Receivables	ix	Returns inwards	viii
Transfers and other items	RWF	Bills receivable	v
Bad Debts Recovered	X	Bad debts written off	vi
Closing Credit Balances	xi	Bad debts recovered	X
		Transfers and other items	RWF
		Closing debit balance	xii
	RWF		RWF

### **Notes to Illustration**

(i) The opening balances will be brought down from the previous period, and will agree with the total of the last list of individual Trade Receivables balances.

- (ii) The total amount of credit sales for the period will be obtained from the sales day book, the totals of which should be posted monthly or at other regular intervals to the Trade Receivables control account.
- (iii) Dishonoured bills and cheques will be detailed in the bills receivable book, and bank statements respectively.
- (iv) The total amount of cash received from Trade Receivables which has been posted to the sales ledgers during the period will be obtained from the sales ledger column in the cash book and posted to the control account at monthly or other regular intervals.
- (v) Bills receivable will be total of the bills receivable book.
- (vi) Bad debts written off will be obtained from an analysis from the journal.
- (vii) Discounts are totals of the discount column of the debit side of the cash book.
- (viii) Returns inwards will be obtained from the totals of the returns inwards day book.
- (ix) Cash refunded to Trade Receivables will be obtained from the credit side of the cash book.
- (x) When a Bad debt is written off the balance on the receivable account is cleared to zero, the accounting entry are:

Dr Bad Debts

Cr Trade Receivables

To record the write off of the Bad debt.

If a trade receivable subsequently repays the bad debt we need to re-instate the debt and then record the subsequent repayment:

Dr Trade Receivable

Cr Bad Debts Recovered

To record amount to be received from debtor previously written of

Then

Dr Bank / Cash

Cr Trade Receivable

To record the receipt of payment.

- (xi) Closing credit balance appears on left hand side of ledger account (debit side) and is brought down as an opening credit balance on the right hand side of the account.
- (xii) Closing debit balance appears on right hand side of ledger account (credit side) and is brought down as an opening debit balance on the left hand side of the account.

### C. THE TRADE PAYABLES CONTROL ACCOUNT

This account operates as a control account of the purchase ledgers and should disclose a balance equal to the total of all the individual balances in the creditor's ledgers.

### **Trade Payables Ledger Control Account**

	RWF		RWF
Opening debit balances	i	Opening Credit Balances	i
Cash paid to Trade Payables	iii	Purchases during the period	ii
Discounts received	iv	Transfers and other items	vii
Bill payable accepted	v	Closing debit balances	xii
Returns Outwards	vi		
Transfers and other items	viii		
Closing credit balances	xii		
	RWF		RWF

### **Notes to Illustration**

- (i) The opening balances will be brought down from the previous period, and will agree with the total of the last schedule of individual Trade Payables balances.
- (ii) The total amount of goods purchased during the period will be obtained from the payables ledger column in the cash book.
- (iii) The total amount of cash paid to Trade Payables during the period will be obtained from the payables ledger column in the cash book.
- (iv) Discounts received will be obtained from the totals of the Discount column on the credit side of the cash book, and from the cash discount column (if any) in the bills payable book. If no such column is provided in the bills payable book, and the items have not been passed through the discount column in the cash book, the total will be obtained from analysis of the journal.
- (v) Bills payable will be obtainable from the totals of the bills payable book.
- (vi) Returns outwards will be obtained from the totals of the purchases returns book.

### **Advantages of Control Accounts**

The advantages of control accounts are as follows:

- (a) For management purposes the balances on the control account can always be taken to equal Trade Receivables and Trade Payables without waiting for an extraction of individual balances. Management control is thereby aided, for the speed at which information is obtained is one of the pre-requisites of efficient control.
- (b) If kept under the control of a responsible official, and not made accessible to the ledger clerks whose duty it is to post to the Trade Receivables and Trade Payables ledgers, the control accounts operate as a control over those ledgers, and constitute a valuable feature of the system of internal check.

(c) Key control accounts such as Trade Receivables, Trade Payables, bank and stock can be agreed as an intermediate step before the extraction of a trial balance. As a result of this the time spent in agreeing the trial balance itself should be considerably reduced.

### D. QUESTIONS/SOLUTIONS

### **DB** Limited

The following information relates to transactions with the Trade Receivables of DB Limited for the year-ended 31<sup>st</sup> December 20X1.

Customer	Cash/ Credit	Balance at 1 <sup>st</sup> Jan RWF	Sales RWF	Sales Return RWF	Cash Received RWF	Discount Allowed RWF
LK & Co.	Credit	20,000	116,000	8,000	109,000	3,000
Mr. Bekker	Credit	16,000	24,000	2,000	32,000	-
SM Ltd.	Credit	14,000	160,000	· -	125,000	1,000
BS Ltd.	Cash	•	20,000		20,000	•
Total		50,000	320,000	10,000	286,000	4,000

The balance on Mr. Bekker account proved irrecoverable during the year and was written off.

### You are asked to:

- (a) Write up the Trade Receivables ledger as at 31st December 20X1.
- (b) Prepare the Trade Receivables control account as at 31st December 20X1.

### Solution DB Limited

### LK & Co. Trade Receivables Account

		RWF			RWF
1 Jan X1	Balance b/d	20,000	During X1	Sales Returns	8,000
During X1	Sales	116,000	During X1	Cash Received	109,000
_			During X1	Discount Allowed	3,000
			31 Dec X1	Balance c/d	16,000
		136,000			136,000
1 Jan X2	Balance b/d	16,000			
		-,			
Mr. Bekker T	rade Receivables A	Account			
		RWF			RWF
1 Jan X1	Balance b/d	16,000	During X1	Sales Returns	2,000
During X1	Sales	24,000	During X1	Cash Received	32,000
			During X1	Bad Debts	6,000
		40,000			40,000
SM Ltd. Tra	de Receivables				
		RWF			RWF
1 Jan X1	Balance b/d	14,000	During X1	Cash Received	125,000
During X1	Sales	160,000	During X1	Discount Allowed	1,000

		174,000	31 Dec X1	Balance c/d	48,000 174,000
1 Jan X2	Balance b/d	48,000			

### **Trade Receivables Control Account**

RWF 50,000	Sales Returns	RWF 10,000
,		4,000
200,000	Bank/Cash	266,000
	Bad Debt	6,000
	Balance c/d	64,000
350,000		350,000
64,000		
	50,000 300,000 350,000	50,000 300,000 Sales Returns Discount Allowed Bank/Cash Bad Debt Balance c/d

### **List of Trade Receivables:**

	KWF
LK & Company	6,000
SM Limited	48,000
	64,000

DWE

Note 1: BS Ltd is a cash customer, therefore no Trade Receivables ledger account opened and not included in the Trade Receivables control.

### CC Limited

The following information relates to transactions with the Trade Payables by CC Limited for the year-ended  $31^{st}$  December 20X1.

Supplier	Cash/ Credit	Balance at 1 <sup>st</sup> Jan	Purchases	Purchases Return	Cash Paid	Discount Received
		RWF	RWF	RWF	RWF	RWF
Mr Marx	Credit	8,000	40,000	2,000	34,000	2,000
CLO Ltd.	Credit	-	20,000	-	12,000	-
NAV Ltd.	Credit	28,000	140,000	4,000	130,000	2,000
JZR Ltd.	Cash		40,000		40,000	
		36,000	240,000	6,000	216,000	4,000

### You are asked to:

- (a) Write up the Trade Payables ledger as at 31<sup>st</sup> December 20X1.
- (b) Prepare the Trade Payables control account as at 31st December 20X1.

CC Limited

# Mr. Marx – Trade Payables Account

During X1 During X1	Bank Discount Received	RWF 34,000 2,000	1 Jan X1 During X1	Balance b/d Purchases	RWF 8,000 40,000
During X1	Purchases Returns	2,000	8		,
31 Dec X1	Balance c/d	10,000 48,000			48,000
			1 Jan X2	Balance b/d	10,000
CLO Limited	d – Trade Payables A	ccount			
		RWF			RWF
During X1	Bank	12,000	During X1	Purchases	20,000
During X1	Balance c/d	8,000 20,000			20,000
			1 Jan X2	Balance b/d	8,000
During X1 During X1 During X1 31 Dec X1	Bank Discount Received Purchases Returns Balance c/d	RWF 130,000 2,000 4,000 32,000		Balance b/d Purchases	RWF 28,000 140,000
31 Dec 111	Bulunce e, a	168,000			168,000
			1 Jan X2 I	Balance b/d	32,000
Trade Paya	bles Control Accou	nt			
		RWF			RWF
Purchases Re Bank/Cash	eturns	6,000 176,000	Balance b/d Non-cash Pu	rchases	36,000 200,000
Discount Re	ceived	4,000	non-cash Pu	ichases	∠00,000
Balance c/d		50,000			
		236,000			236,000

### **List of Trade Payables:**

	RWF
Mr Marx	10,000
CLO Limited	8,000
NAV Limited	32,000
	50,000

### **Control Accounts**

### Example 1

From the following details you are required to write up the debtors' (trade receivables) ledger and creditors' (trade payables) ledger control accounts for the month of January.

	RWF
Trade Receivables at January 1	9,753
Trade Payables at January 1	3,456
Credit Sales for month	19,506
Credit Purchases for month	6,912
Returns Outward for month	115
Returns Inward for month	97
Cash Received from Customers	18,912
Customers Cheques Dishonoured	100
Cash Paid to Suppliers	5,814
Discount Allowed	178
Discount Received	117
Interest Charged to Customers on Overdue Accounts	5
Bad Debts Written Off	76
Accounts Settled by "Contra"	345
DR Balances in Trade Payables Ledger at January 31	28
CR Balances in Trade Receivables Ledger at January 31	49

# **Solution 1 Trade Receivables Control Account**

		RWF			RWF
1 Jan	Balance b/d	9,753	1 Jan	Sales Returns	97
	Sales	19,506		Cash	18,912
	Cheques	100		Discount Allowed	178
	Dishonoured				
	Interest Charged	5		Bad Debts	76
	Balance c/d	49		Contra	345
				Balance	9,805
		29,413			29,413
31 Jan	Balance b/d	9,805	31 Jan	Balance b/d	49

### **Trade Payables Control Account**

	DIVE	1		
	RWF			RWF
Returns Outwards	115	1 Jan	Balance b/d	3,456
Cash	5,814		Purchases	6,912
Discount Received	117		Balance c/d	28
Contra	345			
Balance	4,005			
	10,396			10,396
Balance b/d	28	31 Jan	Balance b/d	4,005
	Cash Discount Received Contra Balance	Cash       5,814         Discount Received       117         Contra       345         Balance       4,005         10,396	Cash       5,814         Discount Received       117         Contra       345         Balance       4,005         10,396	Cash         5,814         Purchases           Discount Received         117         Balance c/d           Contra         345           Balance         4,005           10,396

### Example 2

You are given the following information extracted from the books of the company.

On 1 July, 2001, trade receivables ledger balances were RWF7,560 debit and RWF32 credit, and the trade payables ledger balances RWF4,250 credit and RWF59 debit.

During the year-ended 30<sup>th</sup> June, 20X2, sales amounted to RWF52,130; purchases to RWF42,173; discount allowable RWF1,825; discount receivable RWF1,524; returns inwards RWF725; returns outwards RWF520; bad debts written off RWF220; a debit balance RWF25 in Trade Payables ledger was transferred to the Trade Receivables ledger; a contra entry of RWF1,000 was made between the ledgers in respect of T. Webb, who was a debtor of the firm for this amount but who was also a creditor of the firm for a much larger sum, cash received from Trade Receivables RWF48,270; cash paid to Trade Payables RWF40,250.

On 30<sup>th</sup> June, 20X2, Trade Receivables ledger balances were RWF7,643 debit, RWF nil credit and the Trade Payables ledger balances were RWF3,126 credit, RWF34 debit.

### You are required to prepare:

- (a) A Trade Payables control account for the year-ended 30<sup>th</sup> June, 20X2, and
- (b) A Trade Receivables control account for the year-ended 30<sup>th</sup> June, 20X2.

Solution 2 Trade Receivables Control Account 30 June 20X2

	RWF		RWF
Balance b/d	7,560	Balance b/d	32
Sales	52,130	Discount Allowed	1,825
Contra	25	Returns Inwards	725
		Bad Debts	220
		Contra (T Webb)	1,000
		Bank	48,270
		Balance	7,643
	59,715		59,715
Balance b/d	7,643		

### Trade Payables Control Account 30 June 20X2

	RWF		RWF
Balance b/d	59	Balance b/d	4,250
Discount	1,524	Purchases	42,170
Returns Outwards	520	Contra	25
Contra (T Webb)	1,000	Balance c/d	34
Bank	40,250		
Balance c/d	3,126		
	46,479		46,479
Balance b/d	34	Balance b/d	3,126

### Example 3

### TRADE RECEIVABLES CONTROL ACCOUNT

B. Chahine maintains the control account in the nominal ledger in respect of the Trade Receivables ledger. The net total of the balances extracted from the Trade Receivables ledger as on 31 December 20X9 amounted to RWF12,876, which did not agree with the balance on the Trade Receivables ledger control account. On checking the following errors were discovered, after the adjustment of which the books balanced and the corrected net total of the sales ledger balances agreed with the amended balance of the control account:

- 1. The sales return day book had been overcast by RWF200.
- 2. A balance owing by A.Debt of RWF478 had been written off as irrecoverable on 31 December 20X9 and debited to bad debts but no entry had been made on the control account.
- 3. No entries had been made in the control accounts in respect of a transfer of RWF360 standing to the credit of C. Sekibo's account in the Trade Payables ledger to his account in the Trade Receivables ledger.

- 4. A debit balance of RWF1,470 and credit balances amounting to RWF46 had been omitted from the list of balances.
- 5. A cheque for RWF254 received from D.I.S. had been dishonoured but the entry recording this fact in the cash book had not been posted to D.I.S. account.

### You are required (where applicable):

- (a) To amend the list of balances extracted from the personal ledger.
- (b) To set out the Trade Receivables ledger control account showing the balance before and after the correction of the errors.

### **Trade Receivables Control Accounts**

### (a) Calculation of Personal Ledger Balance

	RWF
Original List Total	12,876
Plus debit balances omitted (4)	1,470
	14,346
Less credit balances omitted (4)	46
	14,300
Plus dishonoured cheque not posted (5)	254
Amended Total	14,554

# (b) **Trade Receivables Ledger Control Account**

		RWF			RWF
31	Balance (balancing fig)	15,192	31 Dec	Bad debt (D Debt)	478
Dec					
31	Sales Returns DB	200	31 Dec	C Sekibo (Contra)	360
Dec				Net Balances c/d (as per (a) calculation)	14,554
		15,392		(as per (a) care aranger)	15,392
1 Jan	Balance b/d	14,554			

## **Study Unit 7**

## **Bank Reconciliation Statements**

## **Contents**

- A. The Cash Book and Bank Reconciliation Statements
- **B.** Bank Reconciliation Questions/Solutions
- C. Questions/Solutions

## A. THE CASH BOOK AND BANK RECONCILIATION STATEMENTS

#### The Cash Book - Introduction

Cash transactions are the simplest and most universal form of business transaction.

## For example:

A sells B some goods for RWF150.

From A's point of view, he has gained RWF150 in cash but sold the goods.

This, in book-keeping terms, is the double aspect of every transaction.

A debits "cash a/c" with RWF150 and credits "sales a/c" with RWF150.

From B's point of view, he has decreased cash by RWF150 but has gained the goods.

In book-keeping terms, B debits "purchase account" with RWF150 and credits his "cash account" with RWF150.

To record cash transactions, a cash book is used. By convention receipts (debits) are on the left hand side and payments (credits) are on the right hand side.

Cash may be kept in hand or at the bank. Separate books can be kept, but usually one Cash Book is kept for both cash and bank. It is important to differentiate between cash and bank. Separate columns are used so that the balance of cash in hand and cash at bank can be found as required.

#### **Use of Cash Book**

## **Payments:**

Payments by cash are entered in the cash column on the credit side

Payments by cheque are entered in the bank column on the credit side in date and cheque number order.

#### **Receipts:**

Receipts are normally all entered in the cash column on the debit side, then when paid into the bank the amount banked is credited to the cash (i.e. a payment out of cash) and debited to bank (i.e. a receipt by bank). The entries are referenced to one another in the folio column with a "C" meaning Contra.

In some cases where bankings are made daily, the receipts can be debited straight into the bank column.

## **Discount:**

When payment is made within a period of credit, a cash discount is sometimes allowed. This means, for example, that a credit of RWF100 may be settled for RWF95 if payment is made within seven days (a 5% cash discount).

## The Book-Keeping Entry is:

Enter the amount of the cheque in the bank column (RWF95), the discount in the discount column (RWF5), both on the credit side.

#### General

#### **Balances**

Cash is a material object. It is therefore a debit balance (i.e. one has some of the asset cash) or it is a nil balance (i.e. one has none). The bank is different because one can (with the bank's approval) overdraw an account and thus owe the bank. The bank overdraft is shown as a credit balance (i.e. a liability to the bank).

#### **Autonomous Items**

In the bank transactions arise which are at the instigation of persons other than the operator of the account.

- (i) Bank Charges and Commission
- (ii) Bank Interest
- (iii) Standing Orders
- (iv) Credit Transfers (Bank Giro)
- (v) Returned Cheques
- (vi) Direct Debits

Entries of these items must be made when notified by the bank.

## **Bank Reconciliation Statements – Introduction**

The bank statement shows all the transactions of which the bank has knowledge, and should normally show the same entries as the customer's cash book. Therefore, it would be reasonable to assume that the balance shown on the bank statement should be the same as the bank balance in the cash book at any given date. In practice, you will find that they seldom agree.

The main reason (apart from errors) for the difference is that either the bank statement or the cash book is not up to date. The purpose of a bank reconciliation statement is to reconcile differences due to this cause. It can then be seen whether or not there are any errors.

## **Differences**

There are two types of differences:

Items in Cash Book Not on Bank Statement

Items on Bank Statement Not in Cash Book

Items that are in the cash book but have not yet reached the bank's records: These items are either cheques drawn but not yet presented for payment by the payee (un-presented cheques), or cash and cheques paid into the bank but not yet recorded on the bank statement (lodgements not credited). To find these items, all entries in the cash book (bank) are ticked to the items of the bank statement, any entries left in the cash book are either errors or the items mentioned above. Errors in the cash book must first be corrected by entries in the cash book. The un-presented cheques and the lodgements not credited will appear in the reconciliation.

#### **Autonomous Items**

These items were mentioned in the cash book note. They will appear on the bank statements, but not all of them will appear in the cash book. After the cash book and statement have been ticked, these items will appear as unchecked on the bank statement. After their authenticity has been checked, they must be put into the cash book by suitable entries.

Examples of these items would be:

- (i) Bank Interest
- (ii) Bank Charges
- (iii) Standing Orders
- (iv) Direct debits
- (v) Giro Credits

## Procedure

Check that all bank statements are there.

On the bank statement, underline the last entry of the date on which the reconciliation is to be made.

Taking the debit side of the cash book, tick all the items to the credit side of the bank statements. By observation of dates and adding items together as necessary, it can be ensured that the items ticked are the same items.

Taking the credit side of the cash book, tick all the items to the debit side of the bank statement. By observation of dates and cheque numbers it is usually possible to ensure that the items ticked are the same items.

Any errors and/or omissions must be written in to the cash book.

The reconciliation can now be written out. It starts with the balance per the bank statement and ends with the balance in the cash book (bank).

Lodgements not credited are added to the balance at bank as if they have been credited by the bank. Conversely, lodgements not credited are deducted from a bank overdraft as, if they had been credited by the bank and as if the bank overdraft had fallen.

Un-presented cheques are deducted from a balance at bank, but added to a bank overdraft.

## B. BANK RECONCILIATIONS STATEMENTS QUESTIONS/SOLUTIONS

## **B** Bank

The bank columns in B Bank's cash book for the month of September were as follows:

		RWF			RWF
Sept 1	Balance b/d	420	Sept 5	L Laas	80
Sept 9	G Cawood	50	Sept 10	Wages	130
Sept 15	B Clase	220	Sept 17	G Malan	40
Sept 29	G Grayling	80	Sept 28	G Wilson	120
Sept 30	H Hall	45	Sept 28	A White	80
			Sept 30	Petty Cash	40
			Sept 30	Balance c/d	325
		815			815

Oct 1 Balance b/d 325

The bank statements showed B Bank's account was as follows:

		Dr	Cr	Balance
Sept 1				420.00
Sept 8	843	80.00		340.00
Sept 10	SNDS		50.00	390.00
Sept 10	844	130.00		260.00
Sept 17	SNDS		220.00	480.00
Sept 19	845	40.00		440.00
Sept 30	848	40.00		400.00

You are required to prepare a statement reconciling the balance as 30<sup>th</sup> September.

## Bank Reconciliations B BANK

## Bank Reconciliation Statement as at 30<sup>th</sup> September

			RWF	RWF
Balanc	e per Bank S	Statement		400
Add:	Lodgeme	nts not credited:		
	Sept 29	G Grayling	80	
	Sept 30	H Hall	45	
	_			125
Less:	Cheques of	drawn but not presented		<u> </u>
	Sept 28	G Wilson	120	
	Sept 28	A White	80	
				200

Balance per Cash Book at 30<sup>th</sup> September

RWF325

## **C** Count

The Bank columns in C Count's cash book for the month of June were as follows:

			RWF				RWF
June	1	Balance b/d	240	June	3	Wages	137
	3	D Brink	320		4	S Nell	62
	5	T Geyer	64		8	W Wiese	55
	7	W Dafel	27		9	B Jacob	325
	11	Z Mann	169		14	Petty Cash	20
	13	S Shaw	82		17	Wages	145
	20	V Jones	79		29	J T Ltd	167
	22	NCA Ltd	300		30	C Cleef	47
	29	S X Ltd	210		30	N Mouy	84
	29	B Buys	450		30	Balance c/d	899
July	1	Balance b/d	899				

The statement received from the bank for the month of June showed the following entries:

		Dr	Cr	Balance
		RWF	RWF	RWF
June 1	<b>Brought Forward</b>			240.00
June 3	094	137.00		103.00
June 6	SNDS		384.00	487.00
June 10	097	325.00		
June 10	095	62.00		100.00
June 10	SNDS		27.00	127.00
June 11	096	55.00		72.00
June 12	SNDS		169.00	241.00
June 14	098	20.00		221.00
June 15	SNDS		82.00	303.00
June 17	099	145.00		158.00
June 24	SNDS		379.00	537.00

June 28	CHGS		22.00		515.00
STEP 1					
		C Cou Cash B			
		RWF	OOK		RWF
June 30	Balance b/f	899.00	June 28	Charges	22.00
			June 30	Balance c/d	877.00
		899.00			899.00
July 1	Balance b/d	877.00			
Step 2			41-		
	Ban	k Reconciliation	at 30 <sup>th</sup> June		
	~			RWF	RWF
	per Bank Statement	. 1			515
Add:	Lodgements not credit June 29 S X Ltd	tea:		210	
	June 29 B Buys			450	
	June 27 D Duys			<del></del>	660
					1,175
Less:	Cheques drawn but no	ot presented			1,175
	June 29 J T Ltd	1		167	
	June 30 C Cleef			47	
	June 30 N Mouy			84	
					298
Balance	as per Cash Book				877

## C. QUESTIONS/SOLUTIONS

## Questions

## 1. A Mostert

You are given the following information extracted from the records of A Mostert.

Cash Book Details: Bank

		Dr			Cheque No	Cr
		RWF				<b>RWF</b>
1 Dec	Total b/f	16,491	1 Dec	Alice	782	857
2 Dec	ABE Ltd	962	6 Dec	David	783	221
2 Dec	BKR Ltd	1,103	14 Dec	Pascal	784	511
10	CHR Ltd	2,312	17 Dec	Chantal	785	97
Dec						
14	Delta & Co	419	24 Dec	Joseph	786	343
Dec						

21	EHO Ltd	327	29 Dec	Rent	787	260
Dec						
23	Cash Sales to Bank	529	31 Dec	Balance		19,973
Dec				c/d		
30	George	119				
Dec						
		22,262				22,262

P B Ltd. Bank Statement A Mostert

Detail	<b>Payments</b>	Lodgements	Date	Balance
Balance			1 Dec	17,478
Forward				
836780	426		2 Dec	17,052
Remittance		176	2 Dec	17,228
836782	857		5 Dec	16,371
Charges	47		5 Dec	16,334
836781	737		6 Dec	15,587
Counter Credit		2,065	6 Dec	17,652
Standing Order	137		10 Dec	17,515
836783	212		11 Dec	17,303
Remittance		2,312	13 Dec	19,615
836784	511		17 Dec	19,104
Counter Credit		419	17 Dec	19,523
Remittance		327	23 Dec	19,850
Counter Credit		528	24 Dec	20,378
836786	343		28 Dec	20,035
310923	297		30 Dec	19,738

## You are required to:

- (a) From the above data, correct the cash book and prepare a bank reconciliation as at 31<sup>st</sup> December.
- (b) List the reasons for preparing such a statement.
- (c) Comment briefly upon any aspects of your reconciliation which might require further investigation.

## 2. Mr Rabe

On 15<sup>th</sup> May 20X8, Mr Rabe received his monthly bank statement for the month ended 30 April 20X8. The bank Statement contained the following details.

## **Statement of Account with Money Limited**

All values are in thousands

Date	Particulars	Payments	Receipts	Balance
		RWF	RWF	RWF
1 April	Balance			1,053.29
2 April	236127	210.70		842.59
3 April	Bank Giro Credit		192.35	1,034.94
6 April	236126	15.21		1,019.73
6 April	Charges	12.80		1,006.93
9 April	236129	43.82		963.11
10 April	427519 DD ESB	19.47		943.64
12 April	236128	111.70		831.94
17 April	Standing Order	32.52		799.42
20 April	Sundry Credit		249.50	1,048.92
23 April	236130	77.87		971.05
23 April	236132	59.09		911.96
25 April	Bank Giro Credit		21.47	933.43
27 April	Sundry Credit		304.20	1,237.63
30 April	236133	71.18		1,166.45

For the corresponding period, Mr Rabe's own records contained the following bank account details:

Date	Detail	RWF	Date	Detail	Chequ	RWF
					e	
					No.	
1 April	Balance	827.38	5 April	Purchases	128	111.70
2 April	Sales	192,35	10 April	Electricity	129	43.82
18	Sales	249.50	16 April	Purchases	130	87.77
April	Sales	304.20	18 April	Rent	131	30.00
24	Sales	192.80	20 April	Purchases	132	59.09
April			25 April	Purchases	133	71.18
30			30 April	Wages	134	52.27
April			30 April	Balance	c/d	<u>1,310.40</u>
		<u>1,766.23</u>				<u>1,766.23</u>

## Required:

- (a) From the above data correct the cash book and prepare a bank reconciliation statement.
- (b) Explain briefly which items in your bank reconciliation statement would require further investigation.

## **Solutions**

## 1. A Mostert

The opening balance in the bank statement and Cash book records do not agree:

	KWF
Bank Statement	17,478
Cash Book	16,491
Difference	987

In practice you would have in addition to the Bank Statements and the Cash Book records, a copy of the last Bank Reconciliation Statement. How do we explain the above difference?

Looking at the Cash Book Records for the period we can see that the first cheque issued in the period was number 782 but in the Bank Statement there are a number of cheques that were issued before this number (in a previous period):

Cheque Number	Amount
836780	426
836781	737
	1.163

This doesn't fully explain the difference but if we look again at the Bank Statement and the Cash Book Records we can see that in the Bank Statement on 2<sup>nd</sup> December there is a lodgement of RWF176 that does not appear in the cash book records. Given that this lodgement is at the start of the period we can assume that it was part of the difference between the opening balances. (If you look at the other lodgements credited to the Bank over the period you will note that the date on the Bank Statement is generally 2 to 6 days after the date in the cash book records.)

Cheque Number	Amount
836780	426
836781	737
	1,163
Lodgement	(176)
	987

None of these items will appear in the reconciliation for the period because they relate to items outstanding at the end of the previous period.

## CASH BOOK ACCOUNT

	RWF		RWF
Balance b/d	19,973	Bank Charges	47
Cheque Overstated (No. 783)	9	Standing Order	137
		Payment no in cash book (923)	297
		Error in Lodgement	1
		Balance c/d	19,500
	19,982		19,982

## Bank Reconciliation as at 31<sup>st</sup> December

(a)				
			RWF	RWF
	Balance	as per Bank Statement		19,738
	Less: I	Payments not presented	97	
			260	357
	Add: I	Lodgement not yet on Statement		119
	Balance	per Cash Book		19,500

- (b) A bank reconciliation is prepared:
- (i) To provide an independent check on the legitimacy of the entries in the cash book.
  - (ii) To provide an independent check on the accuracy of cash book entries.
- (c) Aspects requiring further investigation are:
  - (i) Correct amount of payment to David
  - (ii) Validity of standing order is it A Mostert?
  - (iii) Payment of RWF297 Cheques are not in 'sequence' number.
  - (iv) The nature of the bank charges why are there any at all with a current account balance of almost RWF20,000?

## 2. Mr Rabe

The opening balance in the bank statement and Cash book records do not agree:

		RWF
Bank Statement		1,053.29
Cash Book		827.38
Difference		225.91
Cheque No 236127	210.70	
Cheque No 236126	15.21_	225.91

These cheques will not form part of the reconciliation.


(a) **RWF RWF** Balance as per Bank Statement 1,166.45 Add: Outstanding Lodgements 192.80 Less: **Outstanding Cheques** 236131 Rent 30.00 236134 Wages 52.27 82.27 Balance per Bank Account 1,276.98

- (b) Items which require further investigation are:
  - (i) Authority for and nature of standing order for RWF32.52.
  - (ii) Authenticity of the cheque for RWF19.47 the cheque number would indicate that it may have been wrongly charged by the bank.
  - (iii) Correct amount for cheque 236130 is it RWF87.77 or RWF77.87?
  - (iv) Authenticity and nature of the bank giro credit for RWF21.47.

## **Study Unit 8**

## **Suspense Account and Journal Entries**

Bus	pense Account and Journal Entries
Cor	ntents
<b>A.</b>	Suspense Accounts
В.	Example
C.	Errors not affecting the Trial Balance
D.	Question/Solution
Е.	The Journal
F.	Questions/Solutions

## A. SUSPENSE ACCOUNTS

A suspense account is a nominal ledger account which is created in two main situations:

- (a) If the trial balance does not balance the difference is placed in a suspense account; and
- (b) If the bookkeeper is unsure of the posting of one side of the double entry he may post the debit/credit to the suspense account.

The suspense account is a **temporary account**. Once errors are located or the correct double entry has been ascertained the suspense account is cleared out.

## B. EXAMPLE

After the preparation of a trial balance, an unexplained difference of DR RWF406 remains; a Suspense Account is opened for that amount. Subsequent investigations reveal:

- (i) RWF35 received from A. Jalloh and credited to his account has not been entered in the bank account.
- (ii) A payment of RWF47 to M. Strauss has been credited to that account.
- (iii) Discounts allowed (RWF198) and discounts received (RWF213) have been posted to the discount accounts as credits and debits respectively.
- (iv) Bank interest received of RWF111 has not been entered in the bank account.
- (v) The carriage outwards (RWF98) has been treated as a revenue item.

#### **Required:**

Prepare the Suspense Account making the entries necessary to eliminate the debit balance there is.

## SUSPENSE ACCOUNT

	RWF			RWF
Balance per Trial Balance	406	(i)	Bank Account	35
(iii) Discounts received	426	(ii)	M Strauss	94
		(iv)	Discount Allowed	396
		(v)	Bank Account	111
		(vi)	Carriage Outward	196
	832		_	832

- (i) The double entry is not complete. It is necessary to debit bank and credit suspense account.
- (ii) A payment to a supplier should be debited to that account but in this instance it has been credited, it is necessary to debit the account twice or with double the amount and credit suspense account to correct the error.
- (iii) Discount allowed should be debited to the discounts account; discount received should be credited to that account.

- To correct the error it is necessary to debit the discount account with double the amount of the discount allowed and double the amount of the discount received, the corresponding entries will be in the suspense account.
- (iv) The double entry is not complete it is necessary to debit the bank account and credit the suspense account.
- (v) Carriage outwards is an expense and therefore should be debited to the carriage outwards account, to correct the error it is necessary to debit the carriage outwards account with double the amount and credit the suspense account.

## C. ERRORS NOT AFFECTING THE TRIAL BALANCE

There are **six types** of errors which will not affect the trial balance. These are as follows:

- 1. The complete omission of a transaction.
- 2. Posting to the correct side of the ledger but to the wrong account.
- 3. Compensating errors e.g. if the sales account was added up to by RWF20 too much and the purchases account was also added up to by RWF20 too much, then these two errors would cancel out in the trial balance.
- 4. Error of principle where an item is entered in the wrong class of account e.g. if a fixed asset such as a motor van is debited to an expenses account such as the motor expenses account.
- 5. Errors of original entry where the original figure is incorrect yet double entry is observed using this incorrect figure.
- 6. Complete reversal of entries where the correct accounts are used but each item is shown on the wrong side of the account. Suppose we received a cheque of RWF200 from D. Mare the double entry would be debit bank and credit D.Mare. In error it is entered as debit D. Mare and credit bank.

## D. QUESTION/SOLUTION

## **Ouestion - Sam Horak**

You act as accountant to Sam Horak. Mr Horak has requested you draw up the Statement of Comprehensive Income for previous year's trading together with Statement of Financial Position. To this end he supplied you with a trial balance as at 31<sup>st</sup> December 20X3. He pointed out, however, that the debit side of said trial balance exceeded the credit side by RWF3,769.48. To balance the Trial Balance he opened a suspense account on the credit side.

His bookkeeper further investigated and discovered the following discrepancies:

- (i) Sale of goods to J G Ltd. was posted to sales a/c as RWF990 and not RWF99 as originally recorded in sales day book.
- (ii) A machine was sold on 28<sup>th</sup> October to Michael Quint. The proceeds were RWF3,700. The book value of the machine at 28<sup>th</sup> October was RWF3,970. Unfortunately when posting the entry to machinery account the proceeds were entered as RWF4,470 and the profit/loss computed accordingly.

- (iii) Purchase of motor vehicle costing RWF3,750 was posted to purchases account.
- (iv) Purchases returns in the sum of RWF350 were posted to the debit side of purchases returns account.
- (v) RWF760 discounts allowed posted to the credit side of the discounts received account.
- (vi) Bank overdraft in the sum of RWF3,000 was entered on the incorrect side of the trial balance.
- (vii) A trade payable account in the sum of RWF1,765 entered in the incorrect side of the trial balance.
- (viii) Sale of goods in the sum of RWF78,52 was posted in error to the account of John Hugo instead of Ernest Hugo.
- (ix) Goods taken from stock in the sum of RWF1,900 were credited to the sales account only.
- (x) Purchase of wrapping paper in the sum of RWF210.10 was included in the purchases day book but was not posted to the relevant account in the nominal ledger.
- (xi) Carriage inwards in the sum of RWF584.71 was entered on the incorrect side of the trial balance.

## You are required to draw up the suspense ledger account incorporating the relevant adjustments.

Solution - Sam Horak

## SUSPENSE ACCOUNT

	RWF		RWF
Machinery Sales	3,700.00	Balance	3,769.48
Purchase Returns	700.00	Sales Account	891.00
Bank Account	6,000.00	Sale of Machinery	4,470.00
Trade Creditors	3,530.00	Discounts Received	1,520.00
		Drawings	1,900.00
		Carriage Inwards	1,169.42
		Wrapping Paper	210.10
	13,930.00	11 0 1	13,930.00

#### Notes

- 1. The posting of the motor vehicle to the purchases account is an error of principle, if it does not affect the trial balance.
- 2. The posting of the sale of goods to John Hugo's account instead of Ernest Hugo's account will not affect the trial balance.

## E. THE JOURNAL

## Introduction

A Journal, like other books of prime entry, is used to record a transaction prior to its entry in the ledger. Since the vast majority of transactions are capable of being assigned to one or the other of the day books, the use of the Journal is confined to items such as:

- (a) Opening and closing entries of the business.
- (b) Correcting and adjusting entries.
- (c) The purchase and sale of non-current assets.
- (d) Transfers from one account to another.

## **Method of Writing up the Journal**

In the Journal, a memorandum is made, in the simplest possible terms, of entries to be made in the ledger. The essential information consists of:

- (a) The date
- (b) The name of the account to be debited.
- (c) The name of the account to be credited.
- (d) The amount of money.
- (e) A brief description of the transaction.
- (f) The ruling of the Journal and the method of entry are as follows:

#### Journal

Date			Folio	DR	CR
				RWF	RWF
(Date)	(A/C to be debited)	Dr	Fol	Amount	
	(A/c to be credited)	Cr	Fol		Amount
	Brief description of				
	transactions				

#### Notes

- (a) The amount to be debited appears first in the Journal by convention. Note the use of the word "Dr".
- (b) Each entry must be accompanied by an explanation called the "narrative". The narrative should contain full information as to the nature of the transaction and the dates of contracts, minutes, resolutions, etc. giving rise to it, so that the authority for the transaction as well as the origin of the entry will be shown.
- (c) The folio column should be entered when the transaction is posted to the ledger.
- (d) Always total up the debit and credit columns, making sure they balance.

## **Advantages of a Journal**

The main advantages to be gained from the use of journals are:

- The risk of omission of one or both of the entries required for each transaction is reduced. This is particularly important where more than one ledger is kept.
- More information on the nature of the transaction can be recorded than is possible in the ledger.
- The journal affords a permanent record of the nature of important transactions which can be referred to in future.

## **Important**

Remember to journalise all important and unusual items. It is essential that journal entries be written neatly and completely.

## Use of Journals

## Opening Entries:

When either a new set of books is opened or a new business is started, the opening entries in the books are frequently journalised.

## Example

A. Limited commenced trading on 1<sup>st</sup> April 20X4, with capital introduced of RWF5,000. He acquired the following:

	RWF
Lease of a Shop	1,000
Motor Car	500
Inventory	2,000
Furniture and Fixtures	200

Write up the opening journal entry.

## Solution

## **JOURNAL**

Date		Folio	Dr	Cr
20X4				
April 1	Leasehold	L1	1,000	
	Motor Vehicles	M1	500	
	Furniture & Fixtures	F1	200	
	Inventory	S1	2,000	
	Cash	CB	1,300	
	Capital			5,000
			RWF5,000	RWF5,000
	Being capital introduced and assets			
	acquired on commencement of trading.			

## Note

The balancing figure of RWF1,300 represents the cash remaining in the business.

## Correction of Errors

If an error is made in the books, it is important to remember that the wrong entries should not be deleted from the books, but instead new entries, correcting or cancelling the old, are made.

A journal is usefully employed to achieve this end.

## Example

On 10<sup>th</sup> March 20X4, it was discovered that a cheque for RWF30, paid to M. Jalloh on 1<sup>st</sup> March, was posted in error to the account of T. Everts.

This cheque would have been wrongly debited in T. Everts' account. To correct this, a credit entry in his account is required, and a debit entry is required to the account of M. Jalloh, thus:

## **JOURNAL**

Date		Fo	olio	Dr.	Cr.
20X4				RWF	RWF
March 10	M. Jalloh Dr.		J5	30	
	T. Everts		E3		30
	Cheque No paid to M. Jalloh on				
	March 1 <sup>st</sup> posted in error to T. Everts,				
	C.B. Folio				

## Purchase/Sale of Property, Plant and Equipment

A journal is commonly used to enter the purchases of capital items so that a permanent record of important purchases can be maintained. This record comes in useful when calculating depreciation and computing tax.

The most common entries are:

- (i) Purchase of property, plant and equipment on credit/cash.
- (ii) Disposal of property, plant and equipment.
- (iii) Scrapping of property, plant and equipment.

## **Transferring Items Incorrectly Posted.**

The principle here is similar to the correction of errors.

## F. QUESTIONS/SOLUTIONS

## **Question - E. Truter**

Record the following transactions as journal entries.

- (a) Sale of a machine used by the business for RWF5,000 cash, this being the book value.
- (b) Purchase of RWF10,000 of goods on credit.
- (c) Withdrawal of RWF1,000 cash by the proprietor for his personal use.
- (d) Collection of RWF1,000 from E. Jalloh who has an account receivable with the firm.

- (e) Return of RWF2,000 of goods to a supplier because it is faulty. The supplier has granted the firm credit for the original goods.
- (f) Payment of RWF15,000 by the business to a supplier on account of an account payable.
- (g) Purchase for machinery for RWF3,000 on credit.
- (h) Additional cash of RWF10,000 invested in the business by the proprietor.
- (i) Sale of machine for RWF2,000 on credit (at book value).

Solution -	- E.	<b>Truter</b>
------------	------	---------------

Journal Entries

(a) Dr Cash RWF5,000

Cr Non Current Assets RWF5,000

To record the sale of a printing machine at book value

(b) Dr Purchases RWF10,000

Cr Trade Payables RWF10,000

To record the purchase of goods on credit

(c) Dr Drawings RWF1,000

Cr Cash RWF1,000

To record the withdrawal of cash by the proprietor

(d) Dr Cash RWF1,000

Cr Trade Receivables (E Jones) RWF1,000

To record the collection of cash from E Jones

(e) Dr Trade Payables RWF2,000

Cr Purchase Returns RWF2,000

To record the return of goods

(f) Dr Trade Payables RWF15,000

Cr Cash RWF15,000

To record a payment made to a supplier

(g) Dr Non-Current Assets RWF3,000

Cr Trade Payables RWF3,000

To record the purchase of machinery on credit

(h) Dr Cash RWF10,000

Cr Capital RWF10,000

To record additional cash invested in the business by the proprietor

(j) Dr Trade Receivables RWF2,000

Cr Non-Current Assets – Net Book Value RWF2,000

To record the sale of a machine at book value on credit

## **Question - Jean Claude**

Jean Claude's trial balance failed to agree on 31/12/20X4 and he entered the difference in a suspense account. On examination of the books the following errors were revealed.

- (i) Interest paid by Jean Claude RWF100 had been entered on the incorrect side of the interest account.
- (ii) Bank charges RWF15 entered correctly in the cash book had not been posted to the ledger.
- (iii) A payment of RWF140 for repairs to motor vehicles had been debited to the motor vehicles account.
- (iv) A cheque for RWF96 received from a debtor M. Otto, had been entered correctly in the cash book but credited to the trade receivables account as RWF69.
- (v) Goods sold on credit for RWF180 had not been entered in the books.
- (vi) The purchases day book had been over-cast by RWF25.

## You are required to:

- (a) Journalise the necessary corrections.
- (b) Show the Suspense Account.
- (c) Calculate the correct net profit if the original figure was RWF9,800.

## **Solution - Jean Claude**

#### **Journal**

			DR	CR
(a)	(i)	Interest Account	200	
		Suspense Account		200
		To reverse posting to incorrect side of interest account		
	(ii)	Bank Charges Account	15	
		Suspense Account		15
		To post amount omitted		

	(iii)	Motor Repairs Account			140	
		Motor Vehicles Accou	nt			140
		To correct error of posting to	o incorrect	Account		
	(iv)	Suspense Account			27	
		M Otto (debtor)				27
		To correct error of crediting	trade paya	ables with RWF69 inst	tead of RWF9	96
	(v)	Trade Receivable Account			180	
		Sales Account				180
		Correction of omission of sa	le			
	(vi)	Suspense Account			25	
		Purchases Account				25
		Correction of error whereby	purchases	were overstated		
(b)						
(0)		JEAN CLA	UDE – SU	SPENSE ACCOUNT	Γ	
	D: 00	· m · 1	RWF	<b>.</b>	<b>(*</b> )	RWF
	Differ Balance	ence in Trial	163	Interest	(i)	200
	M Ott	o (debtor) (iv)	27	Bank Charges	(ii)	15
	Purch	ases (iv)	<u>25</u> 215			215
			213			
(c)		Statomon	t of Commo	cted Net Profit		
		Statemen	t of Corre	cted Net From		RWF
	Net I	Profit as originally calculated	l			9,800
	Add:			(v)	180	205
		Purchases overstated		(vi)		$\frac{205}{10,005}$
	Less:	Interest understated		(i)	200	
		Bank charges understated		(ii)	15	
	_	Motor repairs understated		(iii)	140	(355)
	Corre Year	ected Net Profit for				9,650
	1 Cal					

## **Question - J. Kemp**

Having prepared the Trial Balance of J. Kemp for year-ended 31<sup>st</sup> January 20X4 you discover that it does not balance and, pending later investigation, you place the difference in a suspense account. You prepare Final Accounts, which show a net profit of RWF8,735. Your investigations reveal the following:

- (i) A refund of rates RWF150 had been debited to the rates account.
- (ii) A payment of RWF750 for motor expenses had been debited to motor vehicles account.
- (iii) A payment of RWF538 for cash purchases had been credited to the purchase account as RWF358.
- (iv) The sales book had been under-cast by RWF1,000.
- (v) Discounts received RWF750 had been debited to discounts allowed account.
- (vi) A payment to trade payable P. Henning of RWF690 had been debited to the purchases account.
- (vii) An invoice for stationery RWF365 had been debited to purchases account.

## **Required:**

- (a) The journal entries for the above.
- (b) Show entries in the suspense account.
- (c) Show your calculation of the corrected net profit.

## Solution - J. Kemp

## **Journal Entries**

DR CR
(a) (i) Suspense 300

Rates 2 x 150

Being correction of error; rates refund debited to rates account

(ii) Motor Expenses 750

Motor Vehicles 750

Being correction of error; payment for motor expenses posted to motor vehicles

(iii) Purchases 896

Suspense 896

Being correction of error; payment of RWF538 for purchases posted to credit side as RWF358

(iv) Suspense 1,000

Sales 1,000

Being correction of error; the sales book had been under cast by RWF1,000

							DR	CR
	(v)	Suspense					1,500	
		Discou	ınts Allo	wed				750
		Discou	ınts Rece	ived				750
					iscounts re	ceived RWF750 debi	ited to discounts	
	(vi)	Trade Payab	oles (P H	enning	·)		690	
		Purcha						690
				rror, a	navment to	o a creditor debited to	o nurchases	0,70
	<i>(</i> )	-	etion of c	71101, a	payment o	o a creation debited is	-	
	(vii)	Stationery					365	2.5
		Purch						365
		Being corre	ection of	error;	an invoice	for stationery posted	to purchases	
(b)								
` ´ .				S	USPENSE	ACCOUNT		
	• • • • • • • • • • • • • • • • • • • •				RWF			RWF
	20X4 Rates	4 Jan 31 S		(i)	300	20X4 Jan 31 Trial Balance difference		1,904
	Sales			(iv)	1,000	Purchases	(iii)	896
		ounts Receive ounts Allowe		(v) (v)	750 750			
	Disc	Junis Anowei	u	(٧)	2,800			2,800
(c)		Calcu	ılation of	Corre	cted Net Pi	rofit Year-ended 31/1	1/20X4	
		Curce	<i>314</i> 61011 01	Conc		Tolle Tour Office 517	1,2011	RWF
	_	ginal Net Prof	fit					8,735
	Add Bac							
	Dac	(i)	Rates					300
		(iv)	Sales					1,000
		(v)	Discour					1,500
		(vi)	Purchas	ses				690 12,225
	Less	s:						12,223
		(ii)	Motor E	_	es			(750)
	Cur	(iii) rent Net Profi	Purchas	ses				(896) 10,579
	Cur	ient ivet F1011	ιι					10,379

Note: Item vii does not alter the profit.

## Study Unit 9

## IAS 1 – Presentation of Financial Statements

## **Contents**

Α.	Objective
В.	Purpose of Financial Statements
C.	Components of Financial Statements
D.	Financial Review by Management
Е.	Structure, Content and Reporting
F.	Definitions
G.	Statement of Financial Position Format
Н.	Example 1 – Statement of Financial Position
I.	The Statement of Comprehensive Income
J.	Function of Expenditure Method
<b>K.</b>	Nature of Expenditure Method
L.	Changes in Inventories of Finished Goods and Work-In-Progress
М.	Raw Materials and Consumables Used
N.	Information to be Presented either on the face of the Statement of Comprehensive Income or in the Notes
О.	Statement of Changes in Equity

Cor	ntents (continued)	Continued Page
Р.	Statement of Recognised Income and Expense	115
Q.	Disclosure of Significant Accounting Policies	115
R.	Question/Solution	115

## A. OBJECTIVE

The objectives of IAS 1 are to:

- 1. Provide the formats for the presentation of Financial Statements, such as Statement of Comprehensive Income and Statement of Financial Position.
- 2. Ensure that the Financial Statements are comparable year on year for the entity and comparable to competitors.
- 3. Set out the disclosure required by management relating to the judgements they have made in selecting the entity's accounting policies.
- 4. Set out the disclosure to be made in relation to estimating uncertainty at the Statement of Financial Position date, in particular where there is a significant risk of causing a material adjustment to the carrying amounts at which assets and liabilities will be presented in the next financial year.

## B. PURPOSE OF FINANCIAL STATEMENTS

The objective of general purpose financial statements is to provide information about the financial position of an entity. Financial statements also show the results of management's stewardship of the entity's resources.

## C. COMPONENTS OF FINANCIAL STATEMENTS

A complete set of financial statements comprises a:

- (a) Statement of Financial Position
- (b) Statement of Comprehensive Income
- (c) A statement showing either:
  - (i) All changes in equity or
  - (ii) Changes in equity other than capital transactions/distributions to owners
- (d) Cash (or Funds) Flow Statement
- (e) Notes to the accounts comprising a summary of significant accounting policies and explanatory notes.

## D. FINANCIAL REVIEW BY MANAGEMENT

In addition to the Financial Statements identified in Section C above, management may present a Financial Review outside the Financial Statements. The Financial Review explains the main features of the entities financial performance and financial position as well as the main areas of uncertainty. This Financial Review typically includes:

(a) An outline of the main factors affecting performance including changes in the business environment in which the entity operates. How the entity has reacted to those changes and the effect.

- (b) Entity's policy for investment and its dividend policy.
- (c) How the entity is financed.
- (d) Any resources that the entity uses that are not disclosed on the Statement of Financial Position in accordance with IFRSs.

Other reports which may be included are:

- (a) Environmental Reports Particularly in industries where environmental issues are of significance.
- (b) Value Added Statements.

Any reports provided in addition to the Financial Statements are <u>outside</u> the scope of the IASs.

## E. STRUCTURE, CONTENT AND REPORTING

- The financial statements shall be identified clearly and distinguished from other information.
- The financial statements should show:
  - The name of the reporting entity
  - The Statement of Financial Position date or the period covered by the Statement of Comprehensive Income
- The currency in which the financial statements are presented
- The level of rounding used in presenting amounts e.g. RWF'000, RWFm or the like.
- The financial statements shall be presented at least annually.

## F. DEFINITIONS

*Material* – "Omissions or misstatements of items are material if they could, individually or collectively, influence the economic decisions of users taken on the basis of the Financial Statements. Materiality depends in the size and nature of the omission or misstatement judged in the circumstances. The size or nature of the item, or a combination of both, could be the determining factor."

## G. STATEMENT OF FINANCIAL POSITION FORMAT

It is important before attempting a Statement of Financial Position clearly to understand the split between current and non-current assets and liabilities

#### **Current Assets**

An asset shall be classified as current when it satisfies any of the following criteria:

(a) It is expected to be realised or is intended for sale or use in the entity's normal operating cycle;

- (b) It is held primarily for the purpose of being traded;
- (c) It is expected to be realised within 12 months after the Statement of Financial Position date, or
- (d) It is cash or a cash equivalent (as defined by IAS 7 Cash Flow Statements)

All other assets shall be classified as non-current.

## **Current Liabilities**

A liability shall be classified as current when it satisfies any of the following criteria:

- (a) It is expected to be settled in the entity's normal operating cycle;
- (b) It is held primarily for the purpose of being traded;
- (c) It is due to be settled within 12 months after the Statement of Financial Position date.

All other liabilities shall be classified as non-current liabilities.

ABC LTD STATEMENT OF FINANCIAL POSITION AS AT 31<sup>ST</sup> DECEMBER 20X4

	RWFm	RWFm
<u>Assets</u>		
Non-Current Assets		
Property	150	
Plant and Equipment	78	
Intangible Assets	22	
Investments	30	
		280
Current Assets		
Inventories (raw materials, work in progress, finished	81	
goods etc.)		
Trade Receivables	76	
Prepayments	4	
Cash and Cash Equivalents	22	
		183
Total Assets		463
<b>Equity and Liabilities</b>		
Shareholders' Equity		
Share Capital	100	
Share Premium	20	
Revaluation Reserve	35	
Retained Earnings	97	
Total Equity	·	252
Non-Current Liabilities		
Long-Term Borrowings	150	
Long-Term Provisions	10_	
Total Non-Current Liabilities		160

## **Current Liabilities**

Trade Payables	35
Accruals	4
Income Tax Payable	12_

Total Current Liabilities

Total Equity and Liabilities

463

51

## H. EXAMPLE 1 – STATEMENT OF FINANCIAL POSITION

The following information is available about the balances of ALP, a limited liability company.

Balances at 31 <sup>st</sup> May 20X4	RWF
Non-Current - Cost	500,000
Assets	
- Accumulated Depreciation	100,000
Cash at Bank	95,000
Issued Share Capital – Ordinary Shares of RWF1 each	200,000
Inventory (raw mats., wip, finished goods)	125,000
Trade Payables	82,000
Retained Earnings	292,500
10% Loan Notes	150,000
Trade Receivables	112,000
Loan Note Interest Owing	7,500

## **REQUIREMENT:**

Prepare the Statement of Financial Position of ALP as at 31<sup>st</sup> May 20X4 using the format IAS 1 – Presentation of Financial Statements.

## **ALP Limited**

## Statement of Financial Position as at 31st May 20X4

Assets	RWF	RWF
Non-Current Assets:		
Cost	500,000	
Less Accumulated Depreciation	(100,000)	
		400,000
<b>Current Assets</b>		
Inventory	125,000	
Trade Receivables	112,000	
Cash at Bank	95,000	
		332,000
Total Assets		732,000
Equity and Liabilities		
Shareholders' Equity		
Share Capital	200,000	
Retained Earnings	292,500	

Non-Current Liabilities 10% Loan Notes		150,000	492,500
Current Liabilities			
Trade Payables	82,000		
Accruals	7,500	89,500	
Total Current Liabilities			239,500
Total Liabilities			
Total Equity and Liabilities			732,000

## I. THE STATEMENT OF COMPREHENSIVE INCOME

There are two different layouts for the Statement of Comprehensive Income. One format presents an analysis of expenses based on their function within the entity, the other format uses a classification based on the nature of expenses.

## J. FUNCTION OF EXPENDITURE METHOD

This form of analysis classifies expenses according to their function as part of cost of sales or for example the costs of distribution or administrative activities. This method can provide more relevant information to users than the classification of expenses by nature but the allocation of costs to functions may require arbitrary allocations and involve considerable judgement.

## **Example**

	RWF
Sales Revenue	10,500
Cost of Sales	(4,100)
Gross Profit	6,400
Other Operating Income	300
Distribution Costs	(2,200)
Administrative Expenses	(1,800)
Profit from Operations	2,700
Finance Cost (Interest)	(300)
Profit Before Tax	2,400
Income Tax Expense	(380)
Net Profit for the Period	2,020

## K. NATURE OF EXPENDITURE METHOD

Expenses are combined in the Statement of Comprehensive Income according to their nature, for example depreciation, purchase of materials, employee benefits and advertising costs. The method is simple to apply because no allocations of expenses to functions are required.

## **Example**

	RWF
Sales Revenue	10,500

Other Income		300
Changes in Inventories of Finished Goods and Work-In-Progress	200	
Raw Materials and Consumables Used	3,900	
Employee Benefits Cost	2,500	
Depreciation Expense	600	
Other Expenses	900	
Total Expenses		(8,100)
Profit from Operations		2,700
Finance Cost (Interest)		(300)
Profit Before Tax		2,400
Income Tax Expense		380
Net Profit for the Period		2,020

The choice between the two methods depends on historical and industry factors and the nature of the entity. Management is required to select the most relevant and reliable presentation.

However, because information on the nature of expenses is useful in predicting future cash flows additional disclosure is required when the function of expense classification is used.

## L. CHANGES IN INVENTORIES OF FINISHED GOODS AND WORK-IN-PROGRESS

This represents the difference between the opening and closing inventories of finished goods and work-in-progress. If Closing Stock (in total for both Finished Goods and Work in Progress) is lower in value than opening stock then you add this figure to the other expenses being deducted from Sales Revenue to give you Profit from operations. If Closing Stock (in total for both Finished Goods and Work in Progress) is higher in value than opening stock then you deduct this figure from the total expenses being deducted from Sales Revenue to give you Profit from operations.

## M. RAW MATERIALS AND CONSUMABLES USED

This represents opening inventories of raw materials and consumables <u>plus</u> purchases of these <u>minus</u> closing inventories of raw materials and consumables.

## Example

PLO Limited's directors have supplied you with the following information in respect of their Statement of Comprehensive Income .

Opening Inventories:	RWFm
Raw Materials	120
Work-In-Progress	300
Finished Goods	180
Purchases of Raw Materials	500
Closing Inventories:	
Raw Materials	160
Work-In-Progress	280

Finished Goods 170

## **REQUIREMENT:**

Calculate the required amounts for the headings:

- (a) "Changes in inventories of finished goods and work-in-progress",
- (b) "Raw materials and consumables used" and
- (c) Cost of Sales

#### **SOLUTION:**

(a) Changes in inventories of finished goods and work-in-progress 
$$(180-170) + (300-280)$$
 (30)

(b) Raw materials and consumables used 
$$(120 + 500 - 160)$$
 (460)

**Note:** The cost of sales figure is the same as the total of the changes in inventories of finished goods and work in progress (30) and Raw materials and consumables used (460).

In the event that there is an increase in the inventories of finished goods and work-in-progress this amount will be shown as a credit in the Statement of Comprehensive Income .

# N. INFORMATION TO BE PRESENTED EITHER ON THE FACE OF THE STATEMENT OF COMPREHENSIVE INCOME OR IN THE NOTES

When items of income and expense are material, their nature and amount shall be disclosed separately. Examples of these would include:

- (a) The write down of inventories to net realisable value
- (b) The write down of property, plant and equipment to recoverable amount
- (c) Gains/losses on disposal of property, plant and equipment
- (d) Gains/losses on disposal of investments
- (e) Legal settlements

An entity shall <u>not</u> present any items of income and expenses as extraordinary items. The description extraordinary item was used in the past to represent income and expenses arising

from events outside the ordinary activities of the business. IAS 1 has abolished this classification of items.

## Example - Statement of Comprehensive Income: Function of Expenditure Method

Set out below are details from the financial records of WAT Limited:

	RWFm
Distribution Costs	5,470
Finance Costs	647
Cost of Sales	18,230
Sales Revenue	44,870
Income Tax Expense	1,617
Administration Expenses	9,740

## **REQUIREMENT:**

Prepare the Statement of Comprehensive Income using the Function of Expenditure Method.

## **SOLUTION:**

## **WAT Limited**

## Statement of Comprehensive Income for the year-ended 31st March 20X4

	RWFm
Sales Revenue	44,870
Cost of Sales	18,230
Gross Profit	26,640
Administration Expenses	(9,740)
Distribution Costs	(5,470)
Profit from Operations	11,430
Finance Costs	(647)
Profit Before Tax	10,783
Income Tax Expense	(1,617)
Net Profit for the Year	9,166

## Example - Statement of Comprehensive Income: Nature of Expenses Method

Set out below are details from the financial records of FRD Limited for the year-ended 31st March 20X4:

	RWFm
Depreciation	9,430
Decrease in inventories of finished goods and work-in-progress	520
Raw Materials Used	8,750
Staff Costs	10,650
Sales Revenue	44,870
Other Operating Expenses	4,090
Income Tax Expense	1,617
Finance Costs	647

## **REQUIREMENT:**

Prepare the Statement of Comprehensive Income using the Nature of Expenditure Method.

## **SOLUTION:**

## **FRD Limited**

## Statement of Comprehensive Income for the year-ended 31st March 20X4

•		RWFm
Sales Revenue		44,870
Decrease in inventories of finished goods and work-in-progress	520	
Raw Materials Used	8,750	
Staff Costs	10,650	
Depreciation	9,430	
Other Operating Expenses	4,090	
Total Expenses		33,440
Profit from Operations		11,430
Finance Costs		(647)
Profit Before Tax		10,783
Income Tax Expense		(1,617)
Net Profit for the Year		9,166

## **Example**

Set out below are details from the financial records of FYN Limited for the year-ended 31<sup>st</sup> March 20X4:

	RWFm
Depreciation	8,760
Increase in inventories of finished goods and work-in-progress	450
Raw Materials Used	6,350
Staff Costs	8,650
Sales Revenue	46,340
Other Operating Expenses	5,180
Income Tax Expense	1,800
Interest Costs	750

## **REQUIREMENT:**

Prepare the Statement of Comprehensive Income using the Nature of Expenditure Method.

## **SOLUTION:**

## **FYN Limited**

## Statement of Comprehensive Income for the year-ended 31st March 20X4

		RWFm
Sales Revenue		46,340
Increase in inventories of finished goods and work-in-progress	(450)	
Raw Materials Used	6,350	
Staff Costs	8,650	
Depreciation	8,760	
Other Operating Expenses	5,180	
Total Expenses		28,490
Profit from Operations		17,850
Finance Costs		(750)
Profit Before Tax		17,100
Income Tax Expense		(1,800)
Net Profit for the Year		15,300

## O. STATEMENT OF CHANGES IN EQUITY

An entity shall present a statement of changes in equity showing on the face of the statement:

- (a) Profit or loss for the period
- (b) Each item of income and expense for the period that is recognised directly in equity e.g. a revaluation surplus on the revaluation of property
- (c) The effects of changes in accounting policies and correction of errors recognised in accordance with IAS8
- (d) The amounts of transactions with equity holders e.g. issue of shares, any premium thereon and dividends to equity holders.
- (e) The balance of retained earnings (accumulated profit) at the start of the year, changes during the year and the balance at the end of the year.
- (f) The balance on each reserve account at the start of the year, changes during the year and the balance at the end of the year.

## **Example – Statement of Changes in Equity**

	Share Capital	Share Premium	Revaluation Reserve	Accumulated Profit	Total
	RWFm	RWFm	RWFm	RWFm	RWFm
Opening Balance	150	70	110	39	369
Issue of Share	50	20	-	-	70
Capital					
Revaluation of	-	-	40	-	40
Property					
Net Profit	-	-	-	51	51
Dividend Paid	-	-	-	(10)	(10)
<b>Closing Balance</b>	200	90	150	80	520

Essentially the statement of changes in equity presents, in a columnar format, all the changes which have affected the various equity balances of share capital and reserves.

## P. STATEMENT OF RECOGNISED INCOME AND EXPENSE

## **Example**

	RWF
Gain / Loss on Revaluation of Properties	100,000
Exchange differences on translation of foreign operations	50,000
Net Income recognised directly in Equity	150,000
Profit for the period	460,000
Total Recognised Income and Expense for the Period	610,000

DII

The Statement of Recognised Income and Expense (formerly known as Statement of Recognised Gains and Losses) represents the total income and expenses of the entity for the period. It includes income and expenses that are taken directly to Reserves, for example

Revaluation of Non-Current assets and Foreign Currency Translation as well as the profit / loss generated by the entity for the period.

#### Q. DISCLOSURE OF SIGNIFICANT ACCOUNTING POLICIES

An entity shall disclose the significant accounting policies used in preparing the financial statements.

### R. QUESTION/SOLUTION

#### Question - APA

The following information is available about the balances and transactions of APA, a limited liability company.

Balances at 30 <sup>th</sup> April 20X3	RWF
Non-current assets - Cost	1,000,000
- Accumulated Depreciation	230,000
Inventory All Raw Materials	410,000
Trade Receivables	380,000
Cash at Bank	87,000
Trade Payables	219,000
Issued Share Capital – ordinary shares of RWF1 each	400,000
Accumulated Profits	818,000
10% Loan Notes	200,000
Loan Note Interest Owing	10,000
Transactions during year-ended 30 <sup>th</sup> April 20X4	RWF
Sales Revenue	4,006,000
Purchases	2,120,000
Staff Costs	1,340,000
Other Operating Expenses	300,000
Interest on loan notes paid during year	20,000
Issue of 100,000 RWF1 ordinary shares at a premium of RWF0.50 per share	

There were no purchases or sales of non-current assets during the year.

Adjustments at 30<sup>th</sup> April 20X4

- (1) Depreciation of RWF100,000 is to be allowed for
- (2) Receivables totalling RWF20,000 are to be written off.

		RWF
Bala	nces at 30 <sup>th</sup> April 20X4	
(1)	Inventory All Raw Materials	450,000
(2)	Trade Receivables (before writing off debts shown above)	690,000

(3) Cash at Bank 114,000

(4) Trade Payables 180,000

#### **REQUIREMENT:**

Prepare the Statement of Comprehensive Income for the year-ended 30<sup>th</sup> April 20X4 and the Statement of Financial Position of APA as at 30<sup>th</sup> April 20X4 in accordance with IAS 1 Presentation of Financial Statements. The Statement of Comprehensive Income should be prepared using the nature of expenditure method.

#### **SOLUTION:**

**Share Premium** 

### 

		RWF'000
Sales Revenue		4,006
Raw Materials Used $(410 + 2,120 - 450)$	2,080	
Staff Costs	1,340	
Depreciation	100	
Other Operating Expenses (300 + 20)	320	
Total Expenses		(3,840)
Profit from Operations		166
Interest Costs		(20)
Profit Before Tax		146
Income Tax		
Profit for the Year		146

# ${\bf APA\ Limited} \\ {\bf Statement\ of\ Financial\ Position\ for\ the\ year-ended\ 30^{th}\ April\ 20X4}$

	J	
Assets	RWF	RWF
Non-Current Assets		
Cost	1,000,000	
Accumulated Depreciation	330,000	670,000
Current Assets:		
Inventory	450,000	
Trade Receivables	670,000	
Cash at Bank	114,000	
Total Assets		1,234,000 1,904,000
<b>Equity and Liabilities</b>		
Shareholders' Equity		
Issued Capital		500,000

50,000

Retained Earnings (818 + 146)		964,000
Total Equity		1,514,000
Non-Current Liabilities		
10% Loan Notes		200,000
<b>Current Liabilities</b>		
Payables	180,000	
Interest accrued	10,000	
Total Current Liabilities		190,000
Total Equity and Liabilities		1.904.000

**Question – CNS**The following items have been extracted from the trial balance of CNS, a limited liability company, as at 30<sup>th</sup> September 20X4.

	Ref. To	RWF	RWF
	Notes		
Opening Inventory		186,400	
Purchases		1,748,200	
Carriage Inwards		38,100	
Carriage Outwards	2	47,250	
Sales Revenue			3,210,000
Trade Receivables		318,000	
Wages & Salaries	2 and 3	694,200	
Sundry Administrative Expenses	2	381,000	
Allowance for doubtful debts,	4		18,200
as at 1 <sup>st</sup> October 20X3			
Bad Debts written off during the year	4	14,680	
Office Equipment as at 1 <sup>st</sup> October 20X3:			
Cost	5	214,000	
Accumulated Depreciation	5		88,700
Office Equipment: Additions during the year	5	48,000	
Proceeds of sale of items during the year	5		12,600
Interest paid	2	30,000	

#### **Notes:**

- Closing inventory amounted to RWF219,600 1.
- 2. Prepayments and accruals:

		Prepayments	Accruals
		RWF	RWF
	Carriage Outwards		1,250
	Wages & Salaries		5,800
	Sundry Administrative Expenses	4,900	13,600
	Interest Payable		30,000
3.	Wages and salaries cost is to be allocated:		
	Cost of Sales		10%
	Distribution Costs		20%

Administrative Expenses

70%

4. Further bad debts totalling RWF8,000 are to be written off, and the closing allowance for doubtful debts is to be equal to 5% of the final trade receivables figure. The bad and doubtful debt expense is to be included in administrative expenses.

#### 5. Office equipment:

Depreciation is to be provided at 20% per annum on the straight-line basis, with a full year's charge in the year of purchase and none in the year of sale.

During the year office equipment, which had cost RWF40,000 with accumulated depreciation of RWF26,800 was sold for RWF12,600.

All office equipment is used for administrative purposes.

6. Income Tax of RWF22,000 is to be provided for.

#### **REQUIREMENT:**

Prepare the company's Statement of Comprehensive Income for the year-ended 30<sup>th</sup> September 20X4 using the function of expenditure layout in accordance with IAS 1 Presentation of Financial Statements.

#### **SOLUTION:**

# ${\color{blue} CNS\ Limited} \\ Statement\ of\ Comprehensive\ Income\ \ for\ the\ year-ended\ 30^{th}\ September\ 20X4 \\$

	RWF	RWF
Sales Revenue		3,210,000
Cost of Sales (W1)		(1,823,100)
Gross Profit		1,386,900
Distribution Costs (W1)	(188,500)	
Administrative Expenses (W1)	(944,680)	(1,133,180)
Profit from operations		253,720
Interest payable (30,000 + 30,000)		(60,000)
Profit before Tax		193,720
Income Tax		22,000
Profit for the Year		171,720

#### W1

		Cost of	Distribution	Administrative
		Sales	Costs	Expenses
		RWF	RWF	RWF
Opening Inventory		186,400		
Purchases		1,748,200		
Carriage Inwards		38,100		
Carriage Outwards (47,	,250 + 1,250)		48,500	
Wages and Salaries	694,200			
	5,800			
	700,000	70,000	140,000	490,000

Sundry administrative expenses			
(381,000 + 13,600 - 4,900)			389,700
Bad and doubtful debts			
(14,680 + 8,000 - 2,700) (W2)			19,980
Depreciation of office equipment			
, , , , , , , , , , , , , , , , , , , ,	+		44,400
48,000)			
Loss on sale (W3)	(0.10, 50.0)		600
Closing inventory	(219,600)		
	1,823,100	188,500	944,680
W2 Provision for Bad Debts			
Trade Receivables per Question			318,000
Bad Debts to write off			(8,000)
			310,000
Provision Required at 5%			15,500
Current Provision			(18,200)
Decrease in Provision Required			2,700
2000000 111 110 110 110 110 110 110 110			<b>=</b> ,, o o
W3 Profit / Loss on Disposal			
Cost			40,000
Accumulated Depreciation			(26,800)
Net Book Value			13,200
			- ,
Sales Proceeds			12,600
Net Book Value			(13,200)
Profit / (Loss) on disposal			(600)
` / 1			` -/

### **BLANK**

### **Study Unit 10**

### **IAS 2 - Inventories**

Contents		
Α.	Introduction - Inventories	
В.	Definitions	
C.	Measurement	

- D. Disclosure
- E. Methods of Costing

#### A. INTRODUCTION

#### **Introduction - Inventories**

An Inventory is a list, but as raw materials, work-in-progress and finished good are detailed on lists or inventories, the term inventories is now commonly used to mean the items on those lists

The calculation of the amounts at which inventories are stated in the accounts in one of the most important and difficult areas in financial reporting. Relatively small variations in the values at which inventories are stated can have significant impact on reported profits, while the proper valuation of inventories involves the exercise of judgement.

The determination of profit for an accounting year requires the matching of costs with related revenues. The cost of unsold or unconsumed inventories will have been incurred in the expectation of future revenue. It is appropriate to carry forward this cost to be matched with the revenue when it arises. If there is no reasonable expectation of sufficient future revenue to cover cost incurred e.g. as a result of deterioration, obsolescence or a change in demand, the irrecoverable cost should be charged to revenue in the year under review. Thus, inventories need to be stated at the lower of cost and net realisable value.

#### **B. DEFINITIONS**

#### *Inventories are assets:*

- (a) Held for resale in the ordinary course of business
- (b) In the process of production for resale e.g. raw materials, work-in-progress and finished goods
- (c) In the form of materials or supplies to be consumed in the production process or of services

<u>Cost</u> shall comprise all costs of purchase, costs of conversion and other costs incurred in bringing the inventories to their present location and condition.

<u>Cost of purchase</u> comprises purchase price including import duties, non-returnable taxes, transport and handling costs and any other directly attributable costs, less trade discounts, rebates and subsidies.

#### Cost of conversion comprises:

- (a) Costs which are directly related to units of production e.g. direct labour, direct expenses and sub-contracted work
- (b) Production overheads
- (c) Other overheads, if any attributable in the particular circumstances of the business to bringing the product or service to its present location and condition

<u>Production overheads:</u> overheads incurred in respect of materials, labour or services for production, based on the <u>normal capacity</u> as expected on average under normal circumstances, taking one year with another. Each overhead should be classified according to function e.g. production, selling or administration so as to ensure the inclusion, in cost of

conversion, of those overheads including depreciation which relate to production, notwithstanding that these may accrue wholly or partly on a time basis.

*Net realisable value is*: the estimated selling price in the ordinary course of business less:

- (a) The estimated costs of completion and
- (b) Estimated costs necessary to make the sale.

*Fair Value* is the amount for which an asset could be exchanged, or a liability settled, between knowledgeable, willing parties in an arm's length transaction.

#### C. MEASUREMENT

INVENTORIES ARE MEASURED AT THE LOWER OF COST AND NET REALISABLE VALUE FOR EACH SEPARATE ITEM IN THE PERIODIC FINANCIAL STATEMENTS. SIMILAR ITEMS MAY BE GROUPED TOGETHER FOR VALUATION PURPOSES.

#### D. DISCLOSURE

The accounting policies which have been used in calculating the cost and net realisable value are disclosed in the statements and reports. A suitable description of the amount at which inventories are stated in accounts might be "at the lower of cost and net realisable value".

In general, inventories should be sub-classified in the Statement of Financial Position or in the notes in the financial statements so as to indicate the amounts held in each of the main categories in the standard Statement of Financial Position formats.

Statement of Financial Position (Excerpt)

•	RWF
Inventories (Note 9)	2,370,000
Trade Receivables	X
Quoted Investments	X
Cash	X
	$\overline{X}$
Note 9	
	RWF
Raw materials	500,000
Work in progress	670,000
Finished goods	_1,200,000_
	2,370,000

#### EXAMPLE 1

Z Ltd. has an item in closing inventory which cost RWF250 with an expected selling price of RWF290. After the Statement of Financial Position date, due to severe competition, the selling price falls to RWF245.

Under IAS 2 stock should be valued at the lower of cost and net realisable value. The cost is RWF250, however the net realisable value is RWF245. The stock should therefore be stated at RWF245.

#### EXAMPLE 2

H Ltd. has an item in closing inventory which cost RWF750 with a then expected selling price of RWF850. The item was damaged while being moved in the stores. It will cost RWF90 to repair this item and it can then be sold for RWF800.

The cost of the item is RWF750, its net realisable value is RWF800 – 90 i.e. RWF710. The inventory item should be stated at a value of RWF710.

#### E. METHODS OF COSTING

It is frequently not practicable to relate expenditure to specific units of inventory. The ascertainment of the nearest approximation to cost gives rise to two problems:

- (i) The selection of an appropriate method for calculating the related costs where a number of identical items have been purchased or made at different times i.e.:
  - (a) First In, First Out (FIFO)
  - (b) Last In, First Out (LIFO)
  - (c) Weighted Average
- (ii) The selection of an appropriate method for relating costs to inventories i.e.:
  - (a) Job costing
  - (b) Batch costing
  - (c) Process costing
  - (d) Standard costing

In selecting the methods referred to above, management must exercise judgement to ensure that the methods chosen provide the fairest practical approximation to 'actual cost'.

<u>FIFO</u>: The assumption underlying it is that the first inventory item to be bought is the first to be sold. The closing inventory is, therefore, the most recently acquired. In a period of rising prices, this method will result in a high stock valuation. This will represent the actual cost of the inventory as long as the issues to production/sales have followed a first-in, first-out pattern.

<u>LIFO</u>: The underlying assumption is that the last inventory to be bought is the first to be sold. The value of the closing inventory is, therefore, that of the earliest inventory acquired. It should be noted that LIFO is no longer permitted as a valuation method by IAS 2.

<u>Weighted Average</u>: The underlying assumption in charging out inventory sold is that the value of the closing inventory is the average price paid for it over the period. It is calculated by dividing the total value of purchases by the total number of units/tonnes purchased. In times of rising price levels, this method gives a lower valuation to unsold inventory than FIFO above and a higher valuation than LIFO and vice versa when price levels fall.

#### EXAMPLE 3

A grain merchant, who has no opening inventory, has four deliveries of a grain made to the same loading bay over a period of three months. The quantities delivered and the invoiced costs are as follows:

	Tonnes	Cost per Tonne	Total
			RWF
1 January	1,000 tonnes	@ RWF80 per tonne	80,000
4 February	600 tonnes	@ RWF84 per tonne	50,400
26 February	800 tonnes	@ RWF101 per tonne	80,800
15 March	1,200 tonnes	@ RWF100 per tonne	120,000
			RWF331,200

During the same period, he sells 2,200 tonnes of the 3,600 tonnes, delivered, at RWF120 per tonne. Obviously, he has 1,400 tonnes left but what was the cost of these? How much profit was made?

The answers lie in the valuation of closing inventory.

Establish:

Sales	2,200 x RWF120	RWF264,000	- Fact
Purchases		RWF331,200	- Fact

The closing inventory valuation depends on the valuation method used.

Using FIFO, the value of the closing inventory would be

1,200 tonnes	@ RWF100	120,000
200 tonnes	@ RWF101	20,200
		RWF140,200

Using Weighted Average, the value of the closing inventory would be:

RWF331,200 3,600 tonnes	=	(RWF92 per tonne
1,400 tonnes x RWF92	=	RWF128,800

KW172				
	FI	FO	Weighted	Average
	RWF	RWF	RWF	RWF
Profit for the				
Period				
Sales		264,000		264,000
Less: Purchases	331,200		331,200	
Closing	(140,200)		(128,800)	
Inventory				
Cost of Sales		(191,000)	 ·	(202,400)
Profit		73,000		61,600

#### **Summary**

Closing Inventory Valuation	140,200	128,800
Profit	73,000	61,600

#### **COSTING METHODS**

<u>Job costing</u> is a costing method where costs are incurred for a specific order undertaken for a customer's special requirements and each order is for a short duration e.g. Manufacturing a sailing boat.

<u>Batch costing</u> is a costing method where costs are incurred for a specific order undertaken but the costs apply to similar articles e.g. bean processing and pea processing.

<u>Process costing</u> is a costing method where goods are produced from continuous operations e.g. pentium chip making.

<u>Standard costing</u> is a budgetary control technique which compares standard costs and standard revenues with actual results obtained.

<u>Absorption costing</u> is a costing method which charges a proportion of fixed overheads for the period against the items produced.

<u>Direct costing or Marginal costing</u> is a costing system which does not charge a proportion of fixed overheads for the period against the items produced i.e. the inventory is charged with variable costs and valued on that basis.

<u>Production Overheads</u> IAS 2 requires that the cost of inventory should include production overheads. The production overheads should be absorbed into inventory based on the <u>normal</u> production capacity.

#### Example 4

ZEN Ltd. manufactures a single product called the Alpha. The company manufactured 8,000 units of Alpha during the year and sold 6,000 units at RWF12 each. The variable cost of each unit of Alpha is RWF4 per unit and fixed production overheads were RWF50,000 for the year. The normal capacity is assumed to be 10,000 units.

The 2,000 units in closing stock will be valued as follows:

	RWF
Variable Cost	4
Fixed Production Overhead (RWF50,000 ÷ 10,000 units)	5
	RWF9

Closing Inventory Valuation RWF9 x 2,000 units = RWF18,000

**Note:** The fixed production overhead is calculated based on the normal capacity of 10,000 units and **not** the actual quantity manufactured.

### **Study Unit 11**

### IAS 8 – Accounting Policies, Changes in Accounting Estimates and Errors

Cor	Contents		
Α.	Introduction		
В.	Definitions		
C.	Accounting Policies		
D.	Changes in Accounting Policies		
Е.	Disclosure – Changes in Accounting Policies		
F.	Changes in Accounting Estimates		
G.	Disclosure – Changes in Accounting Estimates		
Н.	Errors		
I.	Disclosure – Prior Period Errors		

#### A. INTRODUCTION

The objectives of IAS 8 Accounting Policies, Changes in Estimate and Errors are:

- Set out the criteria for choosing and changing accounting policies and
- Accounting treatment and disclosure of changes in accounting policies, changes in accounting estimates and correction of errors.

#### **B. DEFINITIONS**

Accounting Policies are the specific principles, bases, conventions, rules and practices applied by an entity in preparing and presenting financial statements.

A change in Accounting Estimate is an adjustment of the carrying amount of an asset, liability, or an amount of the periodic consumption of an asset, that results from the assessment of present status of, and expected future benefits and obligations associated with, assets and liabilities. Changes in accounting estimates result from new information or new developments and, accordingly, are <u>not</u> corrections of errors.

*Material* Omissions or misstatements of items are material if they could, individually or collectively, influence the economic decisions of users taken on the basis of the financial statements. Materiality depends on the size and nature of the omission or misstatement judged in the surrounding circumstances. The size or nature of the items, or a combination of both, could be the determining factor.

*Prior Period Errors* are omissions from, and misstatements in, the entity's financial statements for prior periods arising from a failure to use, or misuse, reliable information that:

- (a) Was available when financial statements for those periods were authorised for issue; and
- (b) Could reasonably be expected to have been obtained and taken into account in the preparation and presentation of those financial statements.

Such errors include the effects of mathematical mistakes, mistakes in applying accounting policies, oversights or misinterpretations of facts, and fraud.

#### C. ACCOUNTING POLICIES

If there is an accounting standard that applies to a transaction or event, the accounting policy to be applied in reporting that transaction or event shall be chosen by referring to the Accounting Standard. The entity does not have to apply the standard if the effect of applying the standard is immaterial

If there is no Accounting Standard relating to the transaction or event, management should use their judgement in developing and applying an accounting policy that results in information that is:

- (a) Relevant to the users of the Financial Statements, and
- (b) Reliable:
  - (i) Faithful presentation of Financial position, financial performance and cash flow,
  - (ii) Reflect the substance of the transaction and not just the legal form,
  - (iii) Free from bias,
  - (iv) Prudent and
  - (v) Complete.

The entity shall apply accounting standards consistently for similar transactions and events and over time, unless the standard specifically allows or requires categorisation of items for which different policies may be appropriate.

#### D. CHANGES IN ACCOUNTING POLICIES

An entity can only change an accounting policy if:

- (a) It is required by a standard, or
- (b) It provides more reliable and relevant information about the effects of the transactions, other events or conditions on the entity's financial position, performance or cash flows.

Transactions that are different from those which have previously occurred and transactions that have not occurred before do not represent a change in an Accounting Policy.

#### E. DISCLOSURE – CHANGES IN ACCOUNTING POLICY

Where an entity makes a voluntary change in an accounting policy which has an effect on the current period or prior periods, that would have an effect on that period but it is not possible to determine the amount of the adjustment, or might have an effect on future periods, the entity should disclose:

- (a) Nature of the change in accounting policy,
- (b) Reasons why the change will provide more reliable and relevant information,
- (c) Amount of the adjustment for current period and each prior period for each financial statement line item affected,
- (d) Amount of the adjustment relating to prior periods before those presented, if practicable,
- (e) The circumstances that caused the existence of that condition and a description of how and from when the change in the accounting policy has been applied.

When the effect of the initial application of a standard has an impact on the current period or any prior period, but it is not practicable to estimate the amount of the adjustment, or it might have an effect on future periods, an entity shall disclose:

- (a) Title of the Standard,
- (b) Where relevant the change in the accounting policy is made in accordance with its transitional provisions,
- (c) Nature of the change in accounting Policy,
- (d) A description of the transitional provisions,
- (e) If applicable, the transitional provisions might have an effect on future periods,
- (f) For the current period and each prior period presented the amount of the adjustment for each line item in the financial statements,
- (g) Amount of the adjustment relating to periods before those presented to the extent that it is practicable. If retrospective application is not possible the circumstances that caused the existence of that condition and a description of how and from when the change in the accounting policy has been applied.

When an entity has not applied a standard that has been issued but is not yet effective, the entity shall disclose:

- (a) This fact and
- (b) Known or reasonably estimated information relevant to assessing the possible impact that application of the new standard will have on the entity's financial statement in the period of initial application.

#### F. CHANGES IN ACCOUNTING ESTIMATES

Some items cannot be measured with precision but can only be estimated. These estimates are based on the most recently available information. Examples of items that require estimation are Bad Debts and Useful lives of assets.

Use of estimates is common practice in Financial Statements they do not mean that the information is unreliable. How estimates are calculated may change over time due to a change in business practices, more experience in the area or the availability of additional information. A revision of an estimate is <u>neither</u> a change in an accounting estimate nor the correction of an error.

A change in a measurement basis being applied is a change in an accounting policy and not a change in an accounting estimate.

When a change in an accounting estimate gives rise to a change in assets, liabilities or equity it should be recognised by adjusting the carrying amount of the asset, liability or equity as appropriate.

#### G. DISCLOSURE - CHANGES IN ACCOUNTING ESTIMATES

The entity shall disclose the nature and amount of the change in accounting estimate where it has an effect on the current period or future periods. The entity does not have to disclose the effect on future periods if it is impracticable to do so, but must disclose this fact.

#### H. ERRORS

Errors can occur in the recognition, measurement, presentation or disclosure of elements of financial statements. Financial statements that contain errors do not comply with IFRSs, these errors can be either material or immaterial but made intentionally to present a particular aspect of the entity's financial position or performance.

Errors in the current period should be corrected before the financial statements are authorised for issue. However, errors that are not discovered until a subsequent period are corrected in the comparative information presented in the financial statements for that subsequent period, for example, an error is discovered in the financial statements relating to the year-ended 30<sup>th</sup> September 2008 while finalising the accounts for the year-ended 30<sup>th</sup> September 2009, the comparative information presented in the "prior year comparatives" in the financial statements for the year-ended 30<sup>th</sup> September 2009 will be corrected.

A material prior period error shall be corrected in the first set of financial statements authorised for issue after the discovery of the error:

- (a) Restate the comparative amount for the prior period(s) presented in which the error occurred, or
- (b) If the error occurred before the earliest period presented, restating the opening balances of assets, liabilities and equity for the earliest prior period presented.

#### I. DISCLOSURE OF PRIOR PERIOD ERRORS

The entity has to make the following disclosure:

- (a) Nature of the error,
- (b) As far as practicable, the amount of the correction for each financial statement line item affected,
- (c) Amount of the correction at the beginning of the earliest prior period presented, and
- (d) If a retrospective restatement is not possible then the circumstances that led to the existence of the error and a description of how and from when the error has been corrected.

These disclosures do not need to be repeated in subsequent Financial Statements.

### **BLANK**

### **Study Unit 12**

IAS	10 – Events after the Reporting Period
Con	tents
Α.	Objective
В.	Definitions
C.	Recognition & Measurement
D.	Dividends
E.	Going Concern
F.	Disclosure

#### A. OBJECTIVE

The objective of this standard is to set out the circumstances in which an entity should adjust its financial statements for events that occur after the Balance Sheet Date but before the Financial Statements are approved by the Board of Directors. The standard also sets out the disclosures to be made about these events.

The standard indicates that an entity should not prepare its financial statements on a going concern basis if events after the balance sheet clearly indicate that this is no longer appropriate.

#### **B. DEFINITIONS**

Events after the Reporting Period are those events, favourable and unfavourable, that occur between the balance sheet date and the date when the financial statements are authorised for issue. Two types of Events can be identified:

- (a) Those that provide evidence of conditions that existed at the balance sheet date (adjusting Events after the Reporting Period); and
- (b) Those that are indicative of conditions that arose after the balance sheet date (Non-adjusting events after the balance date).

#### C. RECOGNITION AND MEASUREMENT

#### ADJUSTING EVENTS AFTER THE REPORTING PERIOD

An entity shall adjust the amounts recognised in its financial statements to reflect adjusting Events after the Reporting Period. The following are examples of adjusting events that require the entity to adjust the amounts shown in the financial statement:

- (a) Settlement of a Court case after the Balance sheet date which confirms that the entity has a present obligation
- (b) Discovery of fraud or errors that show the financial statements are incorrect
- (c) *Non-Current Assets* The subsequent determination of the purchase price or of the proceeds of sale of assets purchased or sold before the year-end
- (d) *Property* A valuation which provides evidence of a permanent diminution in value.
- (e) *Investments* The receipt of a copy of the financial statements or other information in respect of any company which provides evidence of a permanent diminution in the value of a long-term investment.
- (f) *Inventory* The receipt of proceeds of sales after the balance sheet date or other evidence concerning the net realisable value of inventory.
- (g) *Receivables* The renegotiation of amounts owing by receivables, or the bankruptcy of a customer.
- (h) *Taxation* The receipt of information regarding rates of taxation.

(i) *Claims* - Amounts received or receivable in respect of insurance claims which were in the course of negotiation at the balance sheet date.

#### NON-ADJUSTING EVENTS AFTER THE REPORTING PERIOD

An entity shall not adjust the amounts recognised in its financial statements to reflect non-adjusting Events after the Reporting Period.

- (a) A major business combination after the balance sheet or disposing of a major subsidiary.
- (b) Issues of shares and debentures
- (c) Purchases and sales of non-current assets and investments
- (d) Losses of non-current assets or inventory as a result of a catastrophe such as fire or flood
- (e) Announcing or commencing the implementation of a major restructuring. (See IAS 37)
- (f) Announcing a plan to discontinue an operation
- (g) Strikes and other labour disputes

#### D. DIVIDENDS

If an entity declares dividends to equity shareholders after the balance sheet date the entity shall not recognise those dividends as a liability at the balance sheet date.

The dividends are <u>not</u> recognised as a liability at the balance sheet date because they are not a present obligation at the balance sheet date.

#### E. GOING CONCERN

An entity shall not prepare its financial statements on a going concern basis if management determines after the balance sheet date that it intends to liquidate the entity or to cease trading or that it has no realistic alternative but to do so.

#### F. DISCLOSURE

An entity shall disclose the date when the financial statements were authorised for issue and who gave the authorisation.

If an entity receives information after the balance sheet date about conditions that existed at the balance sheet, it shall update disclosures that relate to those conditions, in the light of the new information.

For non-adjusting events an entity shall disclose:

- (a) The nature of the event, and
- (b) An estimate of its financial effect or a statement that such an estimate cannot be made.

## **BLANK**

## **Study Unit 13** IAS 16 Property, Plant and Equipment **Contents Objective** A. **Definitions** B. **Depreciation** C. **Accounting for Depreciation** D. Disposal of Property, Plant and Equipment $\mathbf{E}$ **Ledger Accounts and Journal Entries** F. G. **Recognition and Measurement** H. **Disclosure**

I.

**Examples** 

#### A. OBJECTIVE

The Objective of IAS 16 is to set out the accounting treatment for Property, Plant and Equipment. The main areas dealt with in the standard are:

- Recognition of non-current assets(fixed assets),
- Determination of the carrying amount,
- Determination of the depreciation charges
- Determination of the impairment losses to be recognised in the financial statements.

#### **B. DEFINITIONS**

*Property, Plant and Equipment:* Tangible assets held for use in production or supply of goods or services or for rental or administration purposes and are expected to be used during more than one accounting period.

Depreciation: Systematic allocation of depreciable amount, the cost (or re-valued amount) less residual value over an asset's useful life

Carrying amount is the amount at which the asset is recognised after deducting any accumulated depreciation and accumulated impairment losses.

An *Impairment Loss* is the amount by which the carrying amount of an asset exceeds its recoverable amount.

*Fair Value:* The amount for which an asset could be exchanged between knowledgeable, willing parties in an arm's length transaction.

*Recoverable Amount:* The higher of the asset's net selling price and its value in use.

Value in Use (IAS 36): The present value of estimated future cash flows expected from the continuing use of an asset and from its disposal at the end of its useful life.

#### C. DEPRECIATION

The assessment of depreciation and its allocation to accounting periods involves the consideration of three factors:

- (a) The carrying amount of the asset whether cost or valuation
- (b) The length of the asset's expected useful economic life to the business of the enterprise, having due regard to the incidence of obsolescence and
- (c) The estimated residual value of the asset at the end of its useful economic life in the business of the enterprise

The useful economic life of an asset is the period over which the present owner will derive economic benefits from its use. The following factors need to be considered in determining the useful life of an asset:

- (a) The expected usage of the asset by the enterprise. The usage is of an asset is determined by the expected capacity of the asset or its physical output.
- (b) The expected physical wear and tear is affected by operational factors such as the number of shifts for which the asset is to be used and the repair and maintenance programme of the enterprise and the care and maintenance of the asset when idle.
- (c) Technical obsolescence arising from changes or improvements in production or from a change in the market demand for the product or service output of the asset
- (d) Legal or similar limits on the use of the asset, such as expiry dates of related leases.

The useful economic lives and depreciation methods of assets should be reviewed regularly and, where necessary, revised and accounted for as a <u>change in estimate</u>.

#### D. ACCOUNTING FOR DEPRECIATION

Provision for depreciation of non-current asset having a finite useful economic life should be made by allocating the cost or re-valued amount less the estimated residual value of the assets as fairly as possible to the periods expected to benefit from their use. The depreciation methods used should be the one which is the most appropriate having regard to the type of asset and their use in the business.

#### **Methods of Calculation**

There are a number of different methods used in calculating the depreciation charge. The most common methods are:

- (a) The Straight line method
- (b) The Reducing balance method

#### The Straight Line Method

Under this method, the total depreciable amount is charged in *equal instalments* to each accounting period over the expected useful life of the asset.

Formula:

#### **Example**

CDE Ltd. acquired a non-current asset which cost RWF10,000 on 1<sup>st</sup> January 20X0. The estimated useful life of the asset is 5 years with no residual value. The depreciation charge in the profit and loss account each year is calculated as follows:

$$\frac{\text{RWF10,000}}{-\text{nil}} = \text{RWF2,000 per annum}$$
5 years

#### **Example**

CDE Ltd. acquired a non-current asset which cost RWF60,000 on 1<sup>st</sup> January 20X0. The estimated useful life of the asset is 5 years with a residual value of RWF5,000. The depreciation charge in the profit and loss account each year is calculated as follows:

#### The net book value (NBV) of the non-current asset would be:

Year-end	31.12.X0	31.12.X1	31.12.X2	31.12.X3	31.12.X
Cost	RWF 60,000	RWF 60,000	RWF 60,000	RWF 60,000	4 <b>RWF</b> <b>60,00</b>
	22,222	,	,	,	0
Acc. Dep'n	11,000	22,000	33,000	44,000	55,00 0
NBV	49,000	38,000	27,000	16,000	5,000

Non-current asset is shown in the Statement of Financial Position at its cost less accumulated depreciation to date.

#### **The Reducing Balance Method**

Under this method, the annual depreciation charge is a *fixed percentage* of the net book value of the asset at the end of the previous accounting period.

#### Example

CDE Ltd. acquired a non-current asset which cost RWF10,000 on 1<sup>st</sup> January 20X0. The reducing balance rate is 40%. The depreciation charge in the Statement of Comprehensive Income each year is calculated as follows:

	Acc. Dep'n	
	RWF	RWF
Asset Cost	10,000	
Depreciation 20X0	(4,000)	4,000
NBV end of 20X0	6,000	
Depreciation 20X1	(2,400)	6,400 (4,000 +
		2,400)
NBV end of 20X1	3,600	
Depreciation 20X2	(1,440)	7,840 (6,400 +
		1,440)
NBV end of 20X2	2,160	

#### **Both methods compared**

#### Example

CDE Ltd. acquired a non-current asset which cost RWF8,000 on 1<sup>st</sup> January 20X1. The estimated useful life of the asset is 4 years with a residual value of RWF500. The reducing balance rate is 50%.

The depreciation charge in the Statement of Comprehensive Income each year is calculated as follows:

Straight Line Method:

RWF8,000	
- RWF500	= RWF1,875 per annum
4 years	-

	Straight Line		Reducing	5
	DWE		Balance	
Cost	RWF 8,000		RWF 8,000	
Depreciation 20X1	(1,875)		(4,000)	i.e. 50% x
Depreciation 20X1	(1,673)		(4,000)	8,000
NBV ye/ 31.12.X1	6,125		4,000	0,000
Depreciation 20X2	(1,875)		(2,000)	i.e. 50% x
	(-,)		(=,==)	4,000
NBV y/e 31.12.X2	4,250		2,000	,
Depreciation 20X3	(1,875)		(1,000)	i.e. 50% x
-				2,000
NBV y/e 31.12.X3	2,375		1,000	
Depreciation 20X4	(1,875)		(500)	i.e. 50% x
				1,000
NBV y/e 31.12.X4	500		500	
Straight Line Method – Statement of	of Financial Pos	ition Extract		
Year-end	31.12.X1	31.12.X2	31.12.X	3 31.12.X
				4
	$\mathbf{RWF}$	<b>RWF</b>	RWF	RWF
Cost	8,000	8,000	8,000	,
Acc. Dep'n	1,875	3,750	5,625	
NBV	6,125	4,250	2,375	500
Reducing Balance Method – Statem	ent of Financia	l Position Ex	tract	
Year-end	31.12.X1	31.12.X2	31.12.X	3 31.12.X
<del>-</del>				4
	$\mathbf{RWF}$	<b>RWF</b>	RWF	RWF
Cost	8,000	8,000	8,000	8,000
Acc. Dep'n	4,000	6,000	7,000	7,500
NBV	4,000	2,000	1,000	500

#### Exercise

- (a) A Van is bought for RWF6,000 on 1<sup>st</sup> January 20X2. It will be used for 3 years and then sold back to the supplier for RWF3,072. Show the depreciation calculations for each year using:
  - (a) The reducing balance method with a rate of 20%
  - (b) The straight line method
- (b) A company, which makes up its accounts annually to 31 December, provides for depreciation of its machinery at the rate of 10% per annum on the diminishing balance system

On 31 December, 20X2, the machinery consisted of three items purchased as follows:

			RWF
On 1 January 20X0	Machine A	Cost	3,000
On 1 April 20X1	Machine B	Cost	2,000
On 1 July 20X2	Machine C	Cost	1,000

#### Required:

Your calculations showing the depreciation provision for the year 20X2.

#### **Solution:**

(a)

Reducing Line Method		Straight Line Method		
	RWF		RWF	
Van cost	6,000	Van cost	6,000	
2002 Dep'n 20%	1,200	2002 Dep'n	976	
NBV end Yr 1	4,800	NBV end Yr 1	5,024	
2003 Dep'n 20%	960	2003 Dep'n	976	
NBV end Yr 2	3,840	NBV end Yr 2	4,048	
2004 Dep'n 20%	768	2004 Dep'n	976	
NBV end Yr 3	3,072	NBV end Yr 3	3,072	

<sup>&</sup>quot;Straight-line" Calculation:

$$\frac{3,072}{3 \text{ yrs}} = \frac{2,928}{3} = 976$$

(b)

			Machines	
		$\mathbf{A}$	В	C
	Bought 1/1/20X0	3,000		
20X0	Dep'n 10% for 12 mths	300		
		2,700		
	Bought 1/4/20X1		2,000	
2001	Dep'n 10% x 2,700	270		
	Dep'n 10% for 9 mths		150	

		2,430	1,850	
	Bought 1/7/20X2			1,000
20X2	Dep'n 10% of 2,430	243		
	Dep'n 10% x 1,850		185	
	Dep'n 10% for 6 mths			50
	•	2,187	1,665	950
20X2	Total depreciation (243 + 185 + 50)		RWF478	

### E. DISPOSAL OF PROPERTY, PLANT AND EQUIPMENT

A profit/loss on the disposal of property, plant and equipment is calculated as the difference between the net disposal proceeds and the net book value. The profit / loss on disposal is included in the Statement of Comprehensive Income in the year in which the disposal occurs.

#### **Example**

On 1<sup>st</sup> July 20X2 M Ltd sold a plant for RWF4,500. The plant was bought on 1<sup>st</sup> January 20X0 for RWF16,000. Depreciation is calculated on a straight line basis over 4 years. The company's year-end is 31<sup>st</sup> December.

#### **Solution**

Profit/Loss on Disposal

1	RWF
Sale proceeds	4,500
Carrying Amount (W1)	(6,000)
Profit/(loss) on disposal	(1,500)

#### W1 Calculation of Carrying Amount/Net Book Value

	RWF
Cost 1 <sup>st</sup> January 20X0	16,000
Depreciation – Year-end	
31 <sup>st</sup> December 20X0	(4,000)
31 <sup>st</sup> December 20X1	(4,000)
31 <sup>st</sup> December 20X2 (4,000 x 6/12)	(2,000)
Carrying Amount as at 1 <sup>st</sup> July 20X2	6,000

#### F. LEDGER ACCOUNTS AND JOURNAL ENTRIES

#### **Property, Plant and Equipment – Additions**

When a tangible fixed asset is bought the cost is entered into a tangible fixed asset account in the nominal ledger....

#### Plant and Equipment Account

		1 1	
		RWF	RWF
$1^{st}$	Jan Bank	10,000	
X4			

The journal entry for the purchase of a tangible fixed asset is:

Debit Plant and Equipment

Account

Credit Bank

#### **Property, Plant and Equipment – Depreciation**

When property, plant and equipment is depreciated the charge for the year is entered in the depreciation expense account and the accumulated depreciation account.

#### Plant and Equipment - Accumulated Depreciation Account

RWF		RWF
	1 <sup>st</sup> Jan X4 Opening Balance	X
	31 <sup>st</sup> Dec Depreciation expense X4	2,500

#### Plant and Equipment -Depreciation Expense Account

31 <sup>st</sup> X4	Dec	Statement Comprehensive	of	RWF 2,500	31 <sup>st</sup> X4	Dec	Plant & Equipment	RWF 2,500
		Income					Acc Dep'n	

The journal entries for the depreciation charge for the year is:

Debit Plant and Machinery Depreciation Expense Account

Credit Accumulated Depreciation Account

The Depreciation Expense account is cleared out at the end of the year to the Statement of Comprehensive Income .

Debit Statement of Comprehensive Income - Depreciation

Credit Plant & Equipment – Depreciation Expense Account

The balance in the Accumulated Depreciation account represents the total amount of depreciation charged against the asset since the purchase date.

#### **Property, Plant and Equipment – Disposal**

When property, plant and equipment is sold or scrapped the cost is transferred to a disposal account. Also the accumulated depreciation to date should be transferred from the accumulated depreciation account to the disposal account.

Lastly the proceeds of sale should be credited to disposal account.

The journal entries for the disposal of property, plant and equipment are:

(1) Debit Disposal Account

Credit Property, Plant and Equipment Cost Account

To transfer the original cost of the asset to the disposal account

(2) Debit Accumulated Depreciation Account

Credit Disposal Account

To transfer the accumulated depreciation charged to the Statement of Comprehensive Income from date of purchase to date of disposal.

(3) Debit Bank

Credit Disposal Account

To record the cash received on sale/disposal of the asset

#### **Disposal Account**

				I I				
				RWF				RWF
1 <sup>st</sup> Jul X4	Plant	&	Equipment	10,000	1 <sup>st</sup> Jul X4	Acc	Depreciation	6,125
	A/C					Account		
					1 <sup>st</sup> Jul X4	Bank		3,000
						Loss to	Statement of	875
						Comprel	nensive	
						Income		
				10,000				10,000

#### **Trade in Allowance**

Often when a motor vehicle is being replaced it is traded in against a new vehicle. The double entry for this transaction is debit motor vehicles cost account and credit motor vehicles disposal account with the trade in value of the motor vehicle.

#### **Example**

X Limited traded in a motor vehicle which originally cost RWF20,000 against a new motor vehicle costing RWF35,000. The garage gave a trade-in allowance to X Limited of RWF10,000. At the date of the trade-in the accumulated depreciation on the old motor vehicle was RWF8,000. X Limited paid the garage a cheque for RWF25,000.

#### **Motor Vehicle - Cost Account**

(1) (3) (4)	Balance b/d Disposal A/C Bank	RWF 20,000 10,000 25,000 55,000	(2)	Disposal Account Balance c/d	RWF 20,000 35,000 55,000
	Balance b/d	35,000			

**Disposal Account** 

		RWF			RWF
(2)	Motor Vehicle A/C	20,000	(3)	Motor Vehicle A/C	10,000
			(5)	Acc. Depreciation A/C	8,000
			(6)	Loss to Statement of	2,000
				Comprehensive	
				Income	
		20,000			20,000

Notes to Ledger Account

- 1. Opening balance represents the original cost of the asset on hand at the start of the financial period.
- 2. The motor vehicle is traded in against a new vehicle, therefore the asset is removed (that is, credited) from the Motor Vehicle Cost Account and debited to the disposal account.
- 3. On disposal of the vehicle the company is given a trade in allowance rather than cash, the accounting entries are:
  - DR Motor Vehicle Cost
    - Cr Disposal Account
- 4. The cash paid out in addition to the trade in allowance for the new vehicle.
- 5. The total depreciation charged on the asset is debited from the Motor Vehicle Accumulated Depreciation Account and credited to the Disposal Account.
- 6. The loss on disposal balances the account, it is calculated as sales proceeds less the net book value:

Sales Proceeds/Trade in Allowance	10,000
Net Book Value (20,000 – 8,000)	_(12,000)
Profit/(loss) on disposal	(2,000)

#### G. RECOGNITION AND MEASUREMENT

An item of property, plant and equipment should be recognised as an asset when:

- It is probable that future economic benefits associated with it will flow to the entity and;
- Cost of the asset can be measured reliably.

#### **Initial Measurement**

Property, plant and equipment should initially be measured at cost. Cost is the purchase price, import duties and non-deductible purchase taxes/VAT. Cost should also include directly attributable costs of bringing the asset to working condition for its intended use.

Examples of directly attributable costs include initial delivery and handling costs, site preparation, installation costs, and cost of employee wages arising directly from construction or acquisition.

#### **Exchange of Assets**

Cost is measured at fair value of asset received which is equal to fair value of the asset given up e.g. trade-in allowance, plus cash transferred.

#### **Measurement Subsequent to Initial Recognition**

An entity may choose between the cost model and the revaluation model. The choice of measurement is applied consistently to the entire class of property, plant and equipment.

#### Cost Model

In this model the assets are carried at cost less accumulated depreciation and any accumulated impairment losses.

#### **Revaluation Model**

In this model the assets are carried at their re-valued amount, being fair value at date of revaluation, less any subsequent depreciation and any accumulated impairment losses.

#### **Accounting Treatment of Revaluation**

Any <u>revaluation increase</u> is normally credited directly to the revaluation surplus in equity. However, if the asset had previously been the subject of a revaluation decrease then the entity reverses the amount of the decrease previously taken to the Statement of Comprehensive Income.

#### Example

Original Cost of Asset 650,000

Current Carrying Amount 500,000

The asset has been re-valued and the surveyor believes its true value is RWF700,000.

#### Solution

The asset originally cost RWF650,000 but was previously re-valued downwards to RWF500,000, a decrease of RWF150,000. This decrease would have been debited to the Statement of Comprehensive Income, so now that the asset is being re-valued upwards what entries do we pass in our account:

Because of the previous diminution in value:

Dr	Asset		200,000	
	Cr	Statement of Comprehensive Income		150,000
	Cr	Revaluation Reserve – Statement of Financial Position		50,000

If the asset had not been the subject of a previous decrease in value through revaluation then the entries passed would have been:

Dr Asset 200,000

Cr Revaluation Reserve – Statement of Financial 200,000 Position

Any <u>revaluation decrease</u> is normally recognised in the Statement of Comprehensive Income , except where it reverses a previous revaluation increase of the asset then it is offset against the balance on the revaluation reserve.

#### **Example**

Original Cost of Asset 400,000

Current Carrying Amount 500,000

The asset has been re-valued and the surveyor believes its true value is RWF450,000.

#### **Solution**

The asset originally cost RWF400,000 but was previously re-valued upwards to RWF500,000, an increase of RWF100,000. This increase would have been credited to the Revaluation Reserve Account, so now that the asset is been re-valued downwards what entries do we pass in our account?

Because of the previous revaluation:

Dr Revaluation Reserve 50,000

Cr Asset 50,000

If the asset had not been the subject of a previous decrease in value through revaluation then the entries passed would have been:

Dr Statement of Comprehensive Income 50,000

Cr Asset 50,000

#### H. DISCLOSURE

The financial statements should disclose, for each class of property, plant and equipment:

- (a) The measurement bases used for determining the gross carrying amount.
- (b) The depreciation methods used
- (c) The useful lives or depreciation rates used
- (d) The gross carrying amount and the accumulated depreciation at the beginning and end of the period
- (e) A reconciliation of the carrying amount at the beginning and end of the period showing:
  - (i) Additions

- (ii) Disposals
- (iii) Increases or decreases during the period resulting from revaluations
- (iv) Depreciation

#### I. EXAMPLES

#### **Ouestion 1**

A company makes up its accounts to the 31<sup>st</sup> December each year. It provides for depreciation on a reducing balance method at a rate of 10%.

On 31<sup>st</sup> December 20X4 the assets consisted of the following items:

- Machine A purchased April 20X1 for RWF3,000
- Machine B purchased July 20X2 for RWF2,000
- Machine C purchased October 20X3 for RWF1,000

#### **Required:**

Calculate the depreciation charge for the year-end 31<sup>st</sup> December 20X4.

#### **Question 2**

An asset was bought in 20X0 for RWF3,000. It had an expected useful life of 10 years with no expected residual value. In February 20X5 a decision was taken to sell the asset for RWF1,200. The Year-end is 31<sup>st</sup> December 20X5. Assume a full year's depreciation in the year of purchase and none in the year of sale.

#### Required:

Calculate the profit / loss on disposal under each of the methods:

- a) Reducing Balance at 10%,
- b) Straight Line Method

#### **Question 3**

An asset was purchased on 1<sup>st</sup> July 20X0 for RWF10,000, if has an expected life of 5 years. The company uses the straight line method of depreciation. The asset was sold in 1<sup>st</sup> April 20X3 for RWF5,000. Company year-end is 31<sup>st</sup> December.

#### Required:

Prepare the ledger accounts for each of the years assuming:

- a) The company pro-rates the depreciation charge in the year of purchase and disposal.
- b) The company takes a full years charge in the year of purchase of none in the year of disposal.

#### **Solution – Question 1**

A B C Bought 1.4.20X1 3,000

20X1	Dep'n 10% x 3,000 x 3/4	$\frac{225}{2,775}$		
	Bought 1.7.20X2	,	2,000	
20X2	Dep'n 10% x 2,775	277		
	Dep'n 10% 2,000 x 1/2		100	
		2,498	1,900	
	Bought 1.10.20X3			1,000
20X3	Dep'n 10% of 2,498	249		
	Dep'n 10% x 1,900		190	
	Dep'n 10% x 1,000 x 3/12			25
		2,248	1,710	975
20X4	Depreciation @ 10%	225	171	97
Net Bo	ok Value	2,023	1,539	878

Depreciation Charge for 20X4 is (225 + 171 + 97)

RWF493

Solution – Question 2	Straight Line Method	Reducing Balance
COST	3,000	3,000
DEPRECIATION Y/E 31.12.X0	(300)	(300)
NET BOOK VALUE 31.12.X0	2,700	2,700
DEPRECIATION Y/E 31.12.X1	(300)	(270)
NET BOOK VALUE 31.12.X1	2,400	2,430
DEPRECIATION Y/E 31.12.X2	(300)	(243)
NET BOOK VALUE 31.12.X2	2,100	2,187
DEPRECIATION Y/E 31.12.X3	(300)	(219)
NET BOOK VALUE 31.12.X3	1,800	1,968
DEPRECIATION Y/E 31.12.X4	(300)	(196)
NET BOOK VALUE 31.12.X4	1,500	1,772
	Straight Line Method	Reducing Balance
PROCEEDS	1,200	1,200

### **Solution – Question 3**

NET BOOK VALUE

PROFIT/(LOSS) ON DISPOSAL

(a)

#### **Asset – Cost Account**

(1,500)

(300)

(1,772)

(572)

1.7.X0	Bank	RWF 10,000 10,000		Balance c/d	RWF 10,000 10,000
1.1.X3	Balance b/d	10,000	4.X3	Disposal Account	10,000

Asset – Accumulated Depreciation

	Asset	t – Accumula	ated Deprecia	ation	
31.12.X0	Balance c/d	RWF 1,000	31.12.X0	Statement of Comprehensive Income	RWF 1,000
31.12.X1	Balance c/d	3,000	1.1.X1 31.12.X1	Balance b/d Statement of Comprehensive Income	1,000 2,000 3,000
31.12.X2	Balance c/d	5,000	1.1.X2 31.12.X2	Balance b/d Statement of Comprehensive Income	3,000
1.4.X3	Disposal Account	5,000	1.1.X3 31.3.X3	Balance b/d Statement of Comprehensive	5,000 5,000 500
		5,500 Disposal	Account	Income	5,500
Pr Co	otor Vehicle A/C ofit – Statement of omprehensive	RWF 10,000 500	Ва	ank cc. Depreciation A/C	RWF 5,000 5,500
In	come	10,500			10,500

Depreciation X0:  $10,000 \times 20\% = 2,000 \times 6/12 = 1,000$ Depreciation X3:  $2,000 \times 3/12 = 500$ 

(b) Full year Depreciation in the year of purchase and none in the year of sale.

	Asset – Co	ost Account	
1.7.X0 Bank	RWF 10,000 10,000	Balance c/d	RWF 10,000 10,000
1.1.X3 Balance b/d	10,000	4.X3 Disposal Account	10,000
Asse	et – Accumul	lated Depreciation	
	RWF		RWF
31.12.X0 Balance c/d	2,000	31.12.X0 Statement of Comprehensive Income	2,000
	2,000		2,000
31.12.X1 Balance c/d	4,000	1.1.X1 Balance b/d 31.12.X1 Statement of Comprehensive	2,000 2,000
	4,000	Income	4,000
31.12.X2 Balance c/d	6,000	1.1.X2 Balance b/d 31.12.X2 Statement of Comprehensive	4,000 2,000
	6,000	Income	6,000
1.4.X3 Disposal Account	6,000	1.1.X3 Balance b/d	6,000
	Dienosa	l Account	
	RWF	- I I COUNT	RWF
Motor Vehicle A/C	10,000	Bank	5,000
Profit – Statement of Comprehensive	1,000	Acc. Depreciation A/C	6,000
Income	11,000		11,000

# Study Unit 14 IAS 18 – Revenue Contents A. Objective B. Definitions C. Recognition & Measurement D. Sale of Goods E. Rendering of Services F. Interest, Royalties and Dividends

G.

**Disclosure** 

### A. OBJECTIVE

The objective of this standard is to provide assistance in determining when to recognise revenue. It should be recognised when it is probable that economic benefits that can be **measured reliably** have accrued to the entity. IAS 18 Revenue sets out the criteria as to when revenue should be recognised and gives practical guidance as to the application of these criteria.

### **B. DEFINITIONS**

*Revenue* is the gross inflow of economic benefits during the period arising in the course of the ordinary activities of an entity when those inflows result in increases in equity, other than increases relating to contributions from equity participants.

Revenue only represents amounts received by the entity in its own account, it excludes monies received on behalf of third parties, such as sales taxes and value added taxes. When the entity acts as an agent the commission earned is treated as revenue and not the amounts received on behalf of the principal.

Fair Value is the amount for which an asset will be exchanged, or a liability settled, between knowledgeable, willing parties in an arm's length transaction.

### C. RECOGNITION AND MEASUREMENT

IAS 18 Revenue states that revenue shall be measured as fair value either received or receivable taking into account any trade discounts or volume rebates allowed. The consideration in the vast majority of cases is in the form of cash and cash equivalents, however, companies may offer interest free credit and in this case the fair value is calculated by discounting the future cash flows using an imputed rate of interest. This imputed rate of interest is determined by either:

- 1) The prevailing rate of interest on similar credit facilities, or
- 2) The rate of interest that discounts the nominal amount of the facility to the current cash sales price of the goods or services.

In some circumstances it is necessary to recognise separately identifiable components of a transaction. For example, the sale of goods that includes a service contract: the entity should recognise a portion of the proceeds now that relates to the sale of the goods and defer an amount over the period of the service contract.

Goods and services may be exchanged for similar goods and services; this is not recognised as a transaction that generates revenue. If the goods and services swapped are dissimilar then the transaction is recognised as a transaction that generates revenue and the revenue recognised is fair value of the goods / services received adjusted by the amount of any cash or cash equivalents transferred. Fair value of goods received is only appropriate when it can be

measured reliably, otherwise use the fair value of goods / services given up adjusted by the amount of cash / cash equivalents transferred.

### D. SALE OF GOODS

Revenue from the sale of goods will be recognised when the following conditions are all met:

- a) The entity (seller) has transferred all the significant risks and rewards of ownership to the purchaser,
- b) The entity has no managerial involvement or control of the asset,
- c) The amount of revenue attributed to the sale can be measured reliably,
- d) Economic benefits will flow to the entity (seller) as a result of the transaction and
- e) The costs associated with the transaction can be measured reliably.

In most cases the transfer of significant risks and rewards usually occurs when legal title to the goods / asset is transferred. Revenue and expenses relating to a particular transaction should be recognised at the same time, this is known as *matching*.

### E. RENDERING OF SERVICES

When an entity is involved with the provision of services, the revenue relating to a transaction is recognised in the Statement of Comprehensive Income by considering the stage of completion of the service at the Statement of Financial Position date. The result of a transaction can be estimated reliably when the following conditions are satisfied:

- a) Revenue can be measured reliably,
- b) Economic benefits will probably flow to the entity,
- c) The stage of completion of the transaction can be measured reliably at the Statement of Financial Position date and
- d) Both the costs incurred to date and the costs to complete can be measured reliably.

If the outcome of a transaction cannot be measured reliably or there is uncertainty, revenue should only be recognised to the extent of the expenses that have been recognised that are recoverable.

### F. INTEREST, ROYALTIES AND DIVIDENDS

Revenue is recognised on the following bases:

- a) *Interest* recognised as the effective interest method per IAS39 (not examinable at Formation 2).
- b) Royalties recognised on an accruals basis.
- c) Dividends recognised when the shareholder's right to receive payment is established.

# G. DISCLOSURE

An entity will make the following disclosures:

- 1) The entity's accounting policies for recognising revenue and determining the stage of completion of transactions involved in the provision of services.
- 2) Revenue analysed between:
  - (i) Sale of Goods
  - (ii) Rendering of Services
  - (iii) Interest
  - (iv) Royalties and
  - (v) Dividends
- 3) Amount of revenue from exchange of goods or services included in each of the categories identified in (2) above.

# **Study Unit 15 IAS 20 - Government Grants Contents Objective** В. **Basic Concepts** C. **Definitions Types of Grant Available** D. **Accounting Treatment** Ε. F. **Disclosure Repayment of Grants** G.

H.

**Grant Recognition** 

### A. OBJECTIVE

The objective of IAS 20 is to set out the accounting treatment for both government grants and other forms of government assistance.

Government assistance takes many forms, including grants, equity finance, subsidised loans and advisory assistance. Government grants are made in order to persuade or assist enterprises to pursue courses of action, which are deemed to be socially or economically desirable. The range of grants available is wide and changes regularly, reflecting changes in government policy. More significantly, different grants tend to be given on different terms as to eligibility, manner of determination, manner of payment and conditions to be fulfilled. The term 'government' covers national government and all of the various tiers of local and district/regional government of any country, government agencies and 'non-departmental public bodies'.

### **B. BASIC CONCEPTS**

The accruals concept requires that revenue and costs are accrued, matched with one another so far as their relationship can be established or justifiably assumed, and dealt with in the Statement of Comprehensive Income of the period to which they relate. Government grants should be recognised in the Statement of Comprehensive Income so as to match them with the expenditure towards which they are intended to contribute.

The prudence concept requires that revenue and profits are not anticipated, but are recognised by inclusion in the Statement of Comprehensive Income only when realised in the form either of cash or of other assets the ultimate cash realisation of which can be established with reasonable certainty. Accordingly, government grants should not be recognised in the Statement of Comprehensive Income until the conditions for their receipt have been complied with and there is reasonable assurance that the grant will be received.

In many cases, the grant-making body has the right to recover all or part of a grant paid if the enterprise has not complied with the conditions under which the grant was made. On the assumption that the enterprise is a going concern, the application of the prudence concept does not normally require postponement of the recognition of the grant in the Statement of Comprehensive Income solely because there is a possibility that it might have to be repaid in the future. The enterprise should consider regularly whether there is a likelihood of a breach of the conditions on which the grant was made. If such a breach has occurred, or appears likely to occur, and it is probable that some grant will have to be repaid, provision should be made for the liability.

### C. DEFINITIONS

Government Grants are assistance by government in the form of transfers of resources to an entity in return for past or future compliance with certain conditions relating to the operating activities of the entity. They exclude those forms of government assistance which cannot reasonably have a value placed upon them and transactions with government which cannot be distinguished from the normal trading transactions of the entity.

### D. TYPES OF GRANT AVAILABLE

Government grants may be given for a number of projects. Examples would be:

- (a) Grants related to Assets: Primary condition is that the entity qualifying for them should purchase, construct or otherwise acquire long-term assets
- (b) Grants related to Income: Other than those related to assets e.g. towards staff training costs

### E. ACCOUNTING TREATMENT

### **Grants Related to Assets**

Government grants shall be recognised as income over the periods necessary to match them with the related costs on a systematic basis. They shall not be credited directly to shareholders' interests.

### **Presentation of Grants Related to Assets**

Government grants related to assets shall be presented in the Statement of Financial Position either by setting up the grant as deferred income or by deducting the grant in arriving at the carrying amount of the asset.

### **Example**

B Limited has an asset to which the following details apply:

Asset cost RWF20,000 Useful life 5 years Grant received RWF5,000

The accounting treatment of this grant is as follows:

(a) Income Approach

RWF20,000 divided by 5 years = RWF4,000 depreciation expense per annum

RWF5,000 divided by 5 years = RWF1,000 income per annum

Each year Statement of Comprehensive Income (Extract)

			]	Dr	Cr
			R	WF	RWF
Grant amortisation					1,000
Depreciation expense			4,	000	
Statement of Financial Position (Extract)	Yr 1	Yr 2	Yr 3	Yr 4	Yr 5
	RWF	RWF	RWF	RWF	RWF
Non-Current Asset –	20,000	20,000	20,000	20,000	20,000
Cost					
- Accumulated	(4,000)	(8,000)	(12,000)	(16,000)	(20,000)
Depreciation					
- Net Book Value	16,000	12,000	8,000	4,000	Nil

Creditors: amounts due over/under

1 year				·	-
Government Grant	4,000	3,000	2,000	1,000	Nil

### Deferred Income method - Journal Entries on receipt of a Capital Grant

1. DR Bank

CR Liabilities

With the amount of the grant received

2. DR Liabilities

CR Statement of Comprehensive Income With the annual amount of the grant amortisation

### (b) Net Cost Method/Immediate Deduction Method

Cost Less grant Balance	RWF 20,000 5,000 15,000	Divided by 5 years = RWF3,000 depreciation per annum
Each year Statement of Comprehensive Income (Extract)  Depreciation cost	RWF 3,000	

Statement of Financial Position (Extract)	Yr 1	Yr 2	Yr 3	Yr 4	Yr 5
	RWF	RWF	RWF	RWF	RWF
Non-Current Asset – Cost	15,000	15,000	15,000	15,000	15,000
- Depreciation	(3,000)	(6,000)	(9,000)	(12,000)	(15,000)
- Net book value	12,000	9,000	6,000	3,000	Nil

### Immediate Deduction Method - Journal Entries on receipt of a Capital Grant

DR Bank

CR Fixed Assets

With the amount of the grant received

### **Grants Related to Income**

The matching of grants received and expenditure is straightforward if the grant is made as a contribution toward specified items of expenditure and is described as such. Once the relationship between the grant and the related expenditure has been established, the recognition of the grant in the Statement of Comprehensive Income will follow. The grant should be recognised in the same period as the related expenditure - 'matching' concept.

### Example

XYZ Ltd. incurred expenditure on staff training costs of RWF4,500 during the year-ended 31 December 20X6. They received a grant towards this cost of RWF2,200. Show the Journal entry and the Statement of Comprehensive Income for the period.

1.	DR	Staff Training Costs	RWF 4,500	RWF	
1.	DIX	CR Bank/Cash	1,500	4,500	
2.	DR	Bank CR Staff Training Costs	2,200	2,200	
3.		6 Statement of Comprehensive Income (Extract) 7 Training Costs	2,300	(4,500 2,200)	_

Difficulties arise where the terms of the grant do not specify precisely the expenditure it is intended to meet, but use such phrases as 'to assist with a project' or 'to encourage job creation' or where the basis of calculation is related to two or more criteria - e.g. the capital expenditure incurred and the number of jobs created. In these instances, it is usually appropriate to consider the circumstances which give rise to the payment of the grant. If the grant is paid when evidence is produced that certain expenditure has been incurred, the grant should be matched with that expenditure. If the grant is paid on a different basis, it will usually be paid on the achievement of a non-financial objective, such as the creation of a specified number of new jobs. In these circumstances, the grant should be matched with the identifiable cost of achieving that objective e.g. the cost of creating and, maintaining for the required period the specified new jobs.

### F. DISCLOSURE

- (a) The financial statement should disclose the accounting policy adopted for government grants, including the methods of presentation adopted in the financial statements
- (b) The nature and extent of grants recognised
- (c) An indication of other forms of government assistance providing direct benefit
- (d) Unfulfilled conditions and other contingencies attaching to government assistance recognised

### G. REPAYMENT OF GOVERNMENT GRANTS

A government grant that becomes repayable shall be accounted for as a revision to an accounting estimate.

Repayment of a grant shall be applied first against any unamortised credit. To the extent that the repayment exceeds any such deferred credit or where no deferred credit exists, the repayment shall be recognised immediately as an expense.

Repayment of a grant relating to an asset shall be recorded by increasing the carrying amount of the asset or reducing the deferred income balance by the amount repayable.

The cumulative additional depreciation that would have been recognised to date as an expense, if no grant had been received, shall be recognised immediately as an expense.

### Example

Using the example of B Limited above and assuming the grant of RWF5,000 was repaid in full in year 3, show the accounting entries in year 3 under:

- (a) The income approach and
- (b) The net cost method

For the repayment of the grant:

(a)	Income	Approach		
` ′		••	RWF	RWF
	Debit	Expense	2,000	
		Deferred Income – Grant	3,000	
	Credit	Bank		5,000
(b)	Net Cost Method			
			RWF	RWF
	Debit	Expense	2,000	
		Non-Current Asset – Cost	5,000	
	Credit	Bank		5,000
		Accumulated Depreciation		2,000

In the Statement of Comprehensive Income depreciation will be RWF4,000 for year 3 and in the Statement of Financial Position the non-current assets will be shown at RWF20,000 less accumulated depreciation of RWF12,000.

### H. GRANT RECOGNITION

A government grant is not recognised until there is reasonable assurance that the entity will comply with the conditions attaching to it and the grant will be received.

# **Study Unit 16**

IAS	AS 37 – Provisions, Contingent Liabilities and Contingent Assets		
Con	tents		
A.	Objective		
В.	Definitions		
C.	Recognition		
D.	Measurement		
Е.	Changes in Provisions		
F.	Use of Provisions		
G.	Application of the Recognition and Measurement Rules		
Н.	Disclosure		
I.	Example - Recognition		

### A. OBJECTIVE

The objective of this standard is to ensure that the appropriate recognition rules and measurement bases are applied to provisions, contingent liabilities and contingent assets. The standard also sets out the disclosure to be made to ensure that sufficient information is available to assist users in understanding the nature, timing and amount of any provisions, contingent liabilities and contingent assets.

### **B. DEFINITIONS**

A Provision is a liability of uncertain timing or amount.

A liability is a <u>present obligation</u> of an entity arising from <u>past events</u>, the settlement of which is expected to result in an outflow from the entity of resources embodying economic benefit.

An "obligating" event is an event that creates a legal or constructive obligation that results in an entity having no realistic alternative to settling that obligation.

A legal obligation is an obligation that derives from:

- a) A contract,
- b) Legislation or
- c) Operation of law.

A constructive obligation is an obligation that derives from an entity's actions where:

- a) By an established pattern or past practice, published policies or a sufficiently specific current statement, the entity has indicated to other parties that it will accept certain responsibilities, and
- b) As a result, the entity has created a valid expectation on the part of those other parties that it will discharge those responsibilities.

A contingent liability is:

- A possible obligation that arises from past events and whose existence will be confirmed only by the occurrence or non-occurrence of one or more uncertain future events not wholly within the control of the entity, and
- b) A present obligation that arises from past events but is not recognised because:
  - (i) It is not probable that an outflow of resources embodying economic benefits will be required to settle the obligations, or
  - (ii) The amount of the obligation cannot be measured with sufficient reliability.

A contingent asset is a possible asset that arises from past events and whose existence will be confirmed only by the occurrence or non-occurrence of one or more uncertain future events not wholly within the control of the entity.

An onerous contract is a contract in which the unavoidable costs of meeting the obligations under the contract exceed the economic benefits expected to be received under it.

A restructuring is a programme that is planned and controlled by management, and materially changes either:

- a) The scope of the business undertaken by an entity, or
- b) The manner in which that business is conducted.

A provision differs from other liabilities due to the uncertainty as to the timing and amount of the expenditure involved.

### C. RECOGNITION

A provision is recognised when all of the following conditions are met:

- a) An entity has a present obligation as a result of a past event,
- b) It is probable that there will be an outflow of economic benefits to settle the obligation,
- c) A reliable estimate of the amount of the obligation can be made.

### **Contingent Liability**

If the possibility of an outflow of economic benefit is remote then the entity does not need to disclose the contingent liability.

If the possibility of an outflow of economic benefit is probable and a reliable estimate of the amount can be made then a provision should be made.

### **Contingent Asset**

A contingent asset is the possibility of an inflow of economic benefits. Where the possibility is virtually certain the contingent asset should be recognised.

If the possibility of the inflow of economic benefits is probable then details of the contingent asset should be disclosed.

Both contingent assets and contingent liabilities should be reviewed continually to ensure that are accurately presented in the financial statements.

### D. MEASUREMENT

The amount of the provision presented in the financial statements will be the best estimate of the amount of the expenditure required to settle the present obligation as at the Statement of Financial Position date. These estimates are based on the judgement of the management of the entity with reference to their past experience of similar transactions and, on some occasions, the advice of experts.

### **Example**

COD Ltd sells domestic appliances with a warranty that covers the cost of repairs of any manufacturing defects that occur within the first year. If minor defects occurred in all goods sold, the cost would be RWF2m. If major defects occurred in all goods sold, the cost would

be RWF8m. Based on COD's past experience 80% of the goods sold will have no defects, 15% will have minor defects and 5% will have major defects.

The expected cost of the entity's warranty is:

No defects	(80% x Nil)	Nil
Minor Defects	(15% x RWF2m)	300k
Major Defects	(5% x RWF8m)	400k
Total Provision for Warranty Claims		700k

In calculating the best estimate of a provision consideration should be given to any risks and uncertainties that exist. This does not justify the creation of excessive provisions or a deliberate overstatement of liabilities.

Future events that may affect the amount required to settle an obligation shall be reflected in the amount of the provision where there is sufficient objective evidence that they will occur.

Where some or all of the expenditure required to settle a provision is expected to be reimbursed by another party, the reimbursement shall be recognised when, and only when, it is virtually certain that reimbursement will be received. The reimbursement shall be treated as a separate asset. The amount recognised for the reimbursement shall not exceed the amount of the provision. In the Statement of Comprehensive Income, the expense relating to a provision may be presented net of the amount recognised for a reimbursement.

### E. CHANGES IN PROVISIONS

Provisions should be reviewed annually at the Statement of Financial Position date to ensure that it represents the best estimate. If there is no longer a requirement for the provision, that is, we do not expect that there will be an outflow of economic benefit, we should reverse the provision.

### F. USES OF PROVISIONS

A provision should only be used for expenditure for which the provision was originally established.

# G. APPLICATIONOF THE RECOGNITION AND MEASUREMENT RULES

### **Future Operating Losses**

No provision shall be made for future operating losses.

### **Onerous Contracts**

If an entity has an onerous contract then the present obligation under the contract should be recognised and measured as a provision.

### Restructuring

The following are examples of events that are considered to be restructuring:

- a) Sale or termination of a part of the business,
- b) Closure of business in a country or region or the relocation of business activities from one country or region to another,
- c) Change in management structure,
- d) Fundamental reorganisation that have a material effect on the nature and focus of the entity's operations.

A constructive obligation to restructure arises only when an entity:

- a) Has a detailed plan for restructuring, identifying at least:
  - (i) Business or part of business concerned,
  - (ii) Principal locations affected,
  - (iii) Location, function, and approximate number of employees who will be compensated for termination of their services,
  - (iv) Expenditure to be undertaken and
  - (v) when the plan will be implemented and
- b) Has raised a valid expectation in those affected that it will carry out the restructuring by starting to implement that plan or announcing its main features to those affected by it.

A decision by the Board of Management <u>prior</u> to the Statement of Financial Position date to implement a restructuring plan does not of itself constitute a constructive obligation unless they have started to implement the restructuring plan or they have announced the main features of the plan to those affected.

No obligation arises for the sale of an operation until the entity is committed to the sale, that is, there is a binding sale agreement.

A restructuring provision shall include only the direct expenditure arising from the restructuring, which is both necessarily entailed by the restructuring and not associated with the on-going activities of the entity.

### H. DISCLOSURE

For each class of provision an entity must disclose:

- a) The carrying amounts at the beginning and end of the period,
- b) Additional provisions made in the period, including an increase to existing provisions,
- c) Amounts used during the period,
- d) Unused amounts reversed during the period and
- e) Any increase during the period in the discounted amount arising from the passage of time and the effect of any change in the discount rate.

Comparative information is <u>not</u> required.

An entity shall disclose for each class of provision:

- a) A brief description of the nature and timing of any expected outflow of economic benefit,
- b) Details of any uncertainties about the amount and timing of these outflows, it may be necessary to disclose any major assumptions made concerning future events,
- c) Amount of any expected reimbursement, stating the amount of any asset that has been recognised for that expected reimbursement.

For each Contingent liability where the possibility of the settlement is not remote the entity should provide a brief description of the nature of the contingent liability, and where practicable:

- a) An estimate of the financial effect,
- b) An indication of the uncertainties relating to the amount or timing of any outflow,
- c) The possibility of any reimbursement.

For each contingent asset disclose:

- a) A brief description of the nature of the contingent asset,
- b) An estimate of the financial effect.

### I. EXAMPLES - RECOGNITION

### Warranties

The obligating event is the sale of the product with a warranty. It is probable that there will be an outflow of resources. A provision is recognised for the best estimate of the cost of correcting the defects on goods sold prior to the Statement of Financial Position date.

### Contaminated Land - Legislation virtually certain to be enacted

It is probable that there will be an outflow of resources as the enactment of the legislation is virtually certain and therefore an obligating event. It is necessary to recognise a provision for the best estimate of the cost to clean up the contaminated land.

# Contaminated Land – No environmental legislation but company has a widely publicised environmental policy to clean up any contamination

The company has an obligation to clean up the contaminated land as a result of its past practice. The likelihood that there will be an outflow of resources to correct the contamination is probable. The entity will recognise a provision for the best estimate of the costs of the clean-up.

### **Offshore Oilfield**

A licensing agreement requires it to remove the oil rig at the end of the production and restore the seabed. Ninety per cent of the eventual costs relate to the removal of the rig and

the restoration of the damage to the seabed, the remaining ten per cent arises through the extraction of the oil.

The obligating event is the construction of the oil rig and its removal and restoration of the seabed. The likelihood attaching to the event is highly probable. A provision should be raised for the best estimate of the cost of removing the oil rig and restoring the sea bed, that is, the ninety per cent of the eventual costs. The balance is recognised as a liability when the oil is extracted.

### **Refunds Policy**

A retail company refunds dissatisfied customers even though this is not required by legislation. The obligating event is the sale of goods to customers who have an expectation based on past experience that they will receive a refund if they are unhappy with their purchases. The likelihood that the company will have to refund customers is probable. A provision is recognised for the best estimate of the cost of the refunds.

# Closure of a Division – No implementation before the Statement of Financial Position Date

There is no obligating event as no action has been taken at the Statement of Financial Position date so therefore no provision can be raised.

# Closure of a Division – Communication / Implementation before Statement of Financial Position Date

The fact that the company has communicated its plans to close a division. As a result of the communication it is highly probable that the division will be closed. A provision should be recognised, this should represent the best estimate of the cost involved in closing the division.

### Staff retraining as a result of changes in the Statement of Comprehensive Income

For example, changes in Income Tax Legislation: certain companies will need to retrain their administrative staff to ensure compliance with the legislation. At the Statement of Financial Position date no retraining has taken place. There is no obligating event because no retraining has taken place, so no provision is recognised.

### **Onerous Contract**

A company has moved during the year to new premises but their old premises still has 4 years remaining on its lease. The company cannot cancel the lease and they cannot sublet the premises. The obligating event is the signing of the original lease agreement and this gives rise to a legal obligation. A provision is recognised for the best estimate of the unavoidable lease payments.

### **Refurbishment Costs – No legislative Requirement**

A furnace has a lining that needs to be replaced every five years for technical reasons. At the Statement of Financial Position date, the lining has been in use for three years. There is no obligating event as at the Statement of Financial Position date as the lining exists independently of the company's future actions – even the intention to incur the expenditure depends on the company deciding to continue operating the furnace or to replace the lining. Instead of a provision being recognised, the depreciation of the lining takes account of its consumption, that is, it is depreciated over five years. The re-lining costs then incurred are

capitalised with the consumption of each new lining shown by depreciation over the subsequent five years. There is no event so no provision is recognised.

### **Refurbishment Costs – Legislative Requirement**

An airline is required by law to overhaul its aircraft once every three years. There is no event so therefore no provision is recognised.

The rationale is the same as in the previous example of Refurbishment costs where there is no legislative requirement.

# **Study Unit 17** IAS 38 – Intangible Assets **Contents Objective** A. В. **Definitions Recognition and Measurement** C. **Internally Generated Intangible Assets** D. E. **Acquisition of Intangible Assets Accounting for Development Expenditure** F. **Accounting for Research** G. H. **Amortisation** I. **Disclosure**

### A. OBJECTIVE

IAS 38 sets out the accounting treatment to be followed for Intangibles in so far as <u>not</u> covered by other International Accounting Standards. The standard lays down the criteria to be met before an entity recognises an Intangible asset.

### **B. DEFINITION**

Amortisation is the systematic allocation of the depreciable amount of an intangible asset over its useful life.

*Development* is the application of research findings or other knowledge to a plan or design for the production of new or substantially improved materials, devices, products, processes, systems or services before the start of commercial production or use.

*Research* is original and planned investigation undertaken with the prospect of gaining scientific or technical knowledge and understanding.

An Intangible asset is an identifiable non-monetary asset without physical substance. Examples of intangible assets include patents, trademarks, licences, copyrights, motion picture films and video recordings.

Note: Whilst the device on which the film or video has been recorded is tangible, the art itself is not tangible.

Non-monetary assets that have no physical substance are held for use in the production or supply of goods or services or for rental to others or for administrative purposes.

### C. RECOGNITION AND MEASUREMENT

### Recognition

An intangible asset should be recognised when it complies with the definition of an intangible asset and meets the recognition criteria for an asset i.e. probable that future economic benefits will flow to the entity and the cost of the asset can be measured reliably.

### **Initial Measurement**

Intangible assets should be measured at cost initially.

### D. INTERNALLY GENERATED INTANGIBLE ASSETS

Internally generated goodwill should not be recognised. It is difficult to identify separately and cannot be measured reliably. Other internally generated assets may be recognised but it is difficult to identify whether there is an identifiable asset that will generate probable future economic benefits and to determine the cost of the asset reliably. An entity must classify expenditure into a research phase and a development phase. In the event that expenditure cannot be distinguished it should be regarded as research expenditure.

# E. ACQUISITION OF INTANGIBLE ASSETS

Intangible assets may be acquired in a number of different ways:

Separately - For example the purchase of computer software

As part of a business combination - H Limited bought 100% of S Limited for RWF2m. The net assets of S Limited at the date of acquisition were RWF1.7m. The intangible asset of Goodwill of RWF0.3m arises.

By way of a government grant e.g. mobile phone operating licence.

By an exchange of assets

### F. ACCOUNTING FOR DEVELOPMENT EXPENDITURE

Development expenditure should be recognised as an intangible asset if the entity can demonstrate all of the following criteria:

- The technical feasibility of completing the intangible asset
- The intention to complete and use or sell it
- The ability to use or sell the intangible asset
- How the intangible asset will generate probable future economic benefits
- The availability of adequate technical financial and other resources to complete the development and use or sale of the intangible asset
- The ability to measure expenditure attributable to the intangible asset.

Examples of development expenditure activities include the design, construction and testing of new or improved materials, devices, products, processes, systems or services, the design of tools, jigs, moulds and dies involving new technology.

### G. ACCOUNTING FOR RESEARCH EXPENDITURE

Expenditure on research should be recognised as an expense in the Statement of Comprehensive Income when it is incurred.

Examples of research expenditure include amounts spent on activities aimed at obtaining new knowledge, the search for alternatives for materials, devices, products, processes, systems.

The following costs would probably be treated as an expense in the Statement of Comprehensive Income: research costs, customer lists and publishing titles that are internally generated, advertising and related costs.

### H. AMORTISATION

The depreciable amount of an intangible asset should be allocated on a systematic basis over the best estimate of its useful life.

There is a presumption that the useful life will not exceed 20 years unless there is persuasive evidence to the contrary, in which case the intangible asset is amortised over a longer period.

### I. DISCLOSURE

The financial statements should disclose:

- 1. the accounting policies adopted for intangible assets, the amortisation method used and the useful life or the amortisation rate used;
- 2. the gross carrying amount and the accumulated amortisation at the start and end of the year including movements that have arisen during the year;
- 3. the line item of the Statement of Comprehensive Income in which the amortisation is included;
- 4. the total cost of research and development that has been recognised as an expense in the Statement of Comprehensive Income.

# **Study Unit 18**

IAS	AS 40 – Investment Property  Contents				
Cor					
Α.	Objective				
В.	Definitions				
С.	Recognition				
D.	Measurement at Recognition				
<b>E.</b>	Measurement After Recognition				
F.	Transfers				
G.	Disclosures				

### A. OBJECTIVE

IAS 40 sets out the accounting treatment and the disclosure requirements for Investment Properties.

### **B. DEFINITION**

An investment property (land/buildings) is held to earn rentals or for capital appreciation or both rather than for use in the production or supply of goods or services or for administrative purposes or for sale in the ordinary course of business.

The following are examples of an investment property:

- (a) A building owned by the entity and leased out under an operating lease i.e. a lease whereby all the risks and rewards of ownership lie with the landlord.
- (b) Land held for long-term capital appreciation.

A property that is being constructed or developed for future use as an investment property is not an investment property until construction or development is complete.

Owner-occupied property is property held (by the owner or by the lessee under a finance lease) for use in the production or supply of goods or services or for administrative purposes and is not an Investment Property.

### C. RECOGNITION

An investment property shall be recognised as an asset when it is probable that the future economic benefits that are associated with the investment property will flow to the entity and the cost of the investment property can be measured reliably.

### D. MEASUREMENT AT RECOGNITION

An investment property shall be measured initially at cost. The cost of a purchased investment property comprises its purchase cost and any directly attributable expenditure.

Directly attributable expenditure includes professional fees for legal services, transfer taxes and other transaction costs.

The cost of a self-constructed investment property is its cost at the date when the construction or development is complete.

### E. MEASUREMENT AFTER RECOGNITION

An entity shall choose as its accounting policy either the fair value model or the cost model and shall apply that policy to <u>all</u> of its investment properties.

## Fair Value Model

The fair value of an investment property is the price at which the property could be exchanged between knowledgeable, willing parties in an arm's length transaction.

A gain or loss arising from a change in the fair value of an investment property shall be recognised in the Statement of Comprehensive Income for the period in which it arises.

### **Cost Model**

An entity that chooses the cost model shall measure all of its investment properties in accordance with IAS 16 i.e. cost less any accumulated depreciation and less any accumulated impairment losses.

### F. TRANSFERS

Transfer can only be made when there is a change of use. There are four possibilities:

- From Investment Property to Owner occupied property use fair value at date of change.
- From Investment Property to inventory Carried at fair value from date of change.
- From Owner occupied to Investment Property to be carried at fair value. Note exception for previously re-valued assets.
- From Inventory to Investment Property to be carried at fair value. Any difference between previous carrying amount and fair value should be recognised in Statement of Comprehensive Income.

If a property is transferred from an investment property to an owner-occupied property or to inventory, the property's deemed cost for subsequent accounting shall be its fair value at the date of transfer. Essentially if the property is used for the purpose of the business, depreciation will be based on the fair value at the date of transfer over the remaining useful life.

If a property is transferred from an owner-occupied property to an investment property the property will be carried at fair value at that date. The revaluation surplus/deficit shall be dealt with in accordance with IAS 16.

### G. DISCLOSURE

### **Both Cost Based and Fair Value Base Investment Properties**

- a) Whether cost or fair value model applied,
- b) Amounts included in Statement of Comprehensive Income for rental income and operating expenses for the period,
- c) Any restrictions on the realisability of property or the remittance of income and proceeds of disposal,
- d) Contractual obligations to purchase, construct or develop investment properties.

### **Fair Value Based Properties**

- a) Methods and assumptions applied to determine the fair value of properties
- b) The extent to which fair value is based on a valuation by independent valuer
- c) Additions and disposals during the period
- d) Net gains or losses from fair value adjustments
- e) Transfers

### **Cost Based Investments**

- a) Depreciation methods used
- b) Useful lives or depreciation rates used
- c) Gross carrying amount and accumulated depreciation at the beginning and the end of the period
- d) Fair value of the investment property or if not reliable a description of the property and explanation why fair value is not reliable, and if possible, the range of estimates within which fair value is likely to lie.
- e) Reconciliation of carrying amount at the beginning and end of the period:
  - (i) Additions
  - (ii) Disposals
  - (iii) Depreciation,
  - (iv) Impairment losses recognised or reversed,
  - (v) Transfers.

Stud	Study Unit 19			
Sole	Traders			
Con	tents			
Α.	Preparing Financial Statements for Different Forms of Business Entity			
В.	Sole Trader Accounts - Introduction			
C.	Two Approaches in Preparing Accounts			
D.	Double Entry Approach			
Е.	Question/Solution			
F.	Single Entry Approach			
G.	Question/Solution			

**Use of Ratios** 

**Question/Solution** 

H.

I.

# A. PREPARING FINANCIAL STATEMENTS FOR DIFFERENT FORMS OF BUSINESS ENTITY

There are a number of different forms of business entity. These are:

- (i) Sole-trader e.g. shop-keeper
- (ii) Companies, limited by shares or by guarantee
- (iii) Companies, unlimited

A number of substantial differences exist between all of these. These are:

- 1. The business of the sole trader is not governed by <u>one identifiable Act</u> but is subject to provisions of customary / common law and other acts related to commercial activities..
- 2. A sole trader operates as a <u>single individual</u>. A private company must have a minimum of two members and a maximum of one hundred, while a public company must have a minimum of seven members with no maximum number of members. (Companies Act 7/2009, Article 6)
- 3. A sole trader operates his business on a <u>personal basis</u>; a company is a separate legal entity, distinct from its members.
- 4. The sole trader has the capacity to enter into <u>binding contracts</u>. The management of a company must act within the terms outlined in the Memorandum and Articles of Association of the company and is deemed to be an agent of the company.
- 5. A sole trader may commence trading without much formality. A company must complete a number of formalities before business can commence. Such legal documents include memorandum and articles of association.
- 6. A sole trader is liable for the debts of his business without limit.

### Company Limited by Guarantee

Company formed on the principle of having the liability of its members limited by its constitution to such amount as the members may respectively undertake to contribute to the assets of the company in the event of its being wound up.

### Company Limited by Shares

Company in which the liability of shareholders is limited to the number of subscribed shares, whether paid or not.

### Company Limited by Shares & Guarantee

- Is a Company formed on the principle of having the following liability of its members limited to:-
- (a) the amount paid by shareholders or the amount agreed to pay on the shares respectively held by them, if any;

(b) the security issued by shareholders equivalent to the amount agreed as surety in case of liquidations.

## Reference: Companies Act Law No 07/2009 of 27/04/09

- 7. Payables of a sole trader's business have a right of action against the sole trader personally. The payables of a company have a right of action against the company itself and not against its members.
- 8. The property of a sole trader belongs to the individual himself and may be used for his own purposes, irrespective of whether for business or private use. The assets of the company do not belong to the members but rather to the company in its own separate legal right.
- 9. A sole trader often experiences difficulty in negotiating loans as lending institutions seek security on such a loan by way of charges on assets. A company has that capacity as the shareholders do not have the capacity to remove the assets for their own personal use.
- 10. On death, the business of the sole trader ceases. The business of a company is unaffected by death of a member.
- 11. A sole trader <u>may sell his business to another</u> (the original owner is liable for all debts up to the date of sale).
- 12. The accounts of sole traders <u>need not be filed with any public office except possibly the Rwandan Revenue Authority for Income tax purposes.</u> Subsequently, those accounts are not available for inspection by other interested parties. A company, on the other hand, must make annual returns to the Office of Registrar General and these are available for inspection.

When preparing financial statements for any of the above, the principles of double-entry still apply. However, each will have their own individual requirements.

### B. SOLE TRADER ACCOUNTS - INTRODUCTION

The business activities of a sole trader should be separate from his personal transactions. To assist in preparing the accounts, the sole trader should operate two bank accounts - one for the business and one for personal expenses. Any money put into the business from the sole trader's private resources are treated as capital. Any assets withdrawn from the business during the course of the year is known as drawings e.g. stock taken for own use, cash, motor vehicle. Drawings are not included as expenses in the Statement of Comprehensive Income . Rather, the drawings are debited to the capital account in the Statement of Financial Position. The profit at the end of the period belongs solely to the trader. At the end of the accounting period, the profit is credited to the capital account in the Statement of Financial Position while a loss is debited.

One major disadvantage of being a sole trader is that the sole trader has not got limited liability; i.e. should the business incur debts and there are insufficient resources in the business to pay all the payables, the sole trader must pay the payables from private funds. In some instances, the sole trader's private assets i.e. house, may have to be sold to pay the debts involved

When preparing the accounts of sole traders or other small businesses, the books or records may fall short of a complete system of double entry. Such situations may vary from cases where virtually no records or bank accounts are maintained to cases where bank accounts and some record of transactions are maintained. Such accounting records, which fall short of a system of complete double entry, are known as *incomplete records*.

The approach of the accountant in preparing accounts from incomplete records will depend on the extent of the incompleteness of the records. However, in all cases he will be attempting to:

- (a) Compute an Statement of Comprehensive Income for the accounting period
- (b) Prepare a Statement of Financial Position at the end of the accounting period

### C. TWO APPROACHES IN PREPARING ACCOUNTS

Incomplete records can be divided into two types and there are, therefore, two methods of preparing accounts from such records. These are:

# (a) Double Entry Approach

In cases where the double entry approach is used, bank statements will exist and probably some other record of transactions for the year - possibly cash records and cheque books. The approach here is prepare an opening statement of affairs, to establish the balance on the capital account and then to open ledger accounts and complete the double entry for the year. A final trial balance at the year-end will then be prepared and from this, a trading, an Statement of Comprehensive Income, together with a Statement of Financial Position can be completed.

### (b) Single Entry Approach

In cases where the single entry approach is used, no bank account will have been maintained which means that it will not be possible to prepare a cash account for the year. In such cases, the accountant will prepare a statement of affairs as at the beginning and end of the accounting period, showing the total assets, total liabilities and net worth of the business at each of those dates. The increase in net worth i.e. net assets will be adjusted for cash introduced and drawings during the year and the resulting balance will represent the profit or loss for the year. In such cases, it will not be possible to prepare an Statement of Comprehensive Income for the year.

### D. DOUBLE ENTRY APPROACH

The followings are the steps that should be taken in preparing final accounts under the double entry approach.

### 1. Opening Statement of Affairs

A statement of affairs should be prepared as at the commencement of the accounting period. This will include a list of all the balances on the asset and liability accounts at that date and the resulting balance of net assets will represent the opening balance of the capital account for the period.

Each of the different classes of assets and liabilities will then be posted to the relevant ledger account as an opening balance.

### 2. Preparation of Cash Account

Using the bank statements, lodgement dockets and cheque stubs, all of the receipts and payments should be analysed for the year. In practice, ruled analysis sheets will be used in the preparation of such an analysis of expenditure. A cash account will then be prepared for the year showing the different classes of income received and expenditure incurred during the year. It is important to include in the cash account, cash receipts during the year which were not lodged and which may have been taken as drawings or used to purchase further goods or pay for expenses in cash.

### **Example**

Cash Account - Year Ended 31 December 20X4

		RWF			RWF
1.01.X4	Balance b/d	1,500	Payments to	trade payables	11,000
			(goods)		
	Receipts from		Expense	- ESB	1,500
			payments		
	Trade	12,500		- Rent	2,500
	Receivables				
	Cash Sales	2,000	Drawings		600
	Capital	3,500	31.12.X5 Bal	lance c/d	3,900
	Introduced				
		19,500			19,500
1.01.X5	Balance b/d	3,900			
		- ,- 0 0			

In order to complete the double entry, the individual items of income and expenditure will be posted to the appropriate ledger accounts.

### 3. Trade Receivables Control Account

The next step is the preparation of the trade receivables control account. This account should already contain an opening debit balance, which will be the figure posted from the statement of affairs. It will also contain a credit entry being the cash received from trade receivables during the year.

A listing of the outstanding trade receivables at the end of the accounting period should now be prepared and posted to the credit of the account as the closing balance. No adjustment should be made in the trade receivables control account for bad debts.

The balancing debit figure in the account will represent the value of sales during the period.

### **Example**

You are given the following information at 31 Dec 20X4 and are requested to prepare a debtors control account.

	RWF
Balance of trade receivables at 1 Jan 20X4	6,000
Cash received from trade receivables	27,500
Balance on trade receivables control 31 Dec 20X4	7,500

### Trade Receivables Control Account

1.01.X4	Balance b/d	RWF 6,000	Cash received – trade	RWF 27,500	
***		for 29,000	receivables 31.12.X4 Balance c/d	7,500	
	year	35,000		35,000	
1.01.X5	Balance b/d	7,500			
*** Bala	ncing figure				

### 4. Trade Payables Control Account

Similarly, a trade payables control account will be prepared for the year. This account will show an opening credit balance being the trade payables transferred from the statement of affairs and a debit entry being the payments made to trade payables during the year. A list of credit balances will be prepared and posted to the debit of the account as a closing balance. The value of cash purchases will also be posted to the debit of the account.

The balance on the account will now represent the value of purchases during the year.

### **Example**

Prepare a creditors control account from the following information extracted for the year ended 31 Dec 20X4.

	RWF
Balance on trade payables control at 1 Jan 20X4	15,000
Payments to trade payables	13,000
Balance on trade payables at 31 Dec 20X4	9,000

### Trade Payables Control Account

Payments to trade payables 31.12.X4 Balance c/d	RWF 13,000 9,000	1.01.X4 ***	Balance b/d Total purchases for year	RWF 15,000 7,000
	22,000			22,000

### 5. Accruals and Prepayments

At the end of the accounting period, a list of accruals and prepayments should be prepared, journalised and posted to the appropriate ledger account. Example of accounts on which accruals and prepayments might arise are:

- Rent Account
- Rates Account
- Electricity Account
- Subscription Account

### 6. Other asset and liability accounts

Postings should now be made on any other asset or liability accounts which affect the financial results of the business and which are not included above i.e. provision accounts. Examples:

- (a) Provision for depreciation
  - DR Depreciation account
    - CR Accumulated depreciation account/provision for depreciation account
- (b) Provision for bad debts
  - DR Bad debts account
    - CR Provision for bad debts account

### 7. Preparation of final accounts

- (i) An inventory figure at the end of the accounting period will be calculated.
- (ii) Transfer from the various accounts will be made to the Statement of Comprehensive Income . Accounts should be balanced and balances carried down to the next period.
- (iii) A Statement of Financial Position will be prepared from the list of closing balances. The balance on the Statement of Comprehensive Income will be added to the capital account. Having adjusted this account for drawings during the year, the closing balance will represent the capital of the business at the end of the accounting period.

### 8. Reasonableness check on results for year

A reasonableness check on the results for the year could be carried out, by comparing the gross profit ratios extracted from the accounts with:

- (a) The gross profit ratio in previous accounting periods
  - And/or
- (b) Gross profit ratios produced by similar business concerns.

A divergence in this ratio from the expected figure might raise doubts about accuracy of the stock figure or whether stock has been drawn from business for private use.

### 9. **Inventory for Private use**

The owner of the business may take goods for private use. This is accounted for by the following journal entry:

Debit **Drawings Account** 

Credit **Purchases Account** 

### **E. QUESTION/SOLUTION**

### **Question**

Joseph Otto has been in business five years. He does not maintain a ledger. His summary receipts and payments account for the year ended 31st March 20X4 is as follows:

	RWF		RWF
Balance 1/4/20X3	8,400	Drawings	31,500
Sales receipts	211,550	Purchases	188,500
Loan from Pascal Otto	25,000	Van Expenses	14,500
Sale of private car	4,350	Workshop: Rent	3,500
Balance 31/3/20X4	7,550	Rates	2,850
		Wages: Yves Moller	16,000
	256,850	-	256,850

### Additional information:

- Depreciation is provided on the van annually at the rate of 20% of the book value. (a)
- The loan from Pascal Otto was received on 1st January 20X4; interest is payable on the (b) loan at the rate of 10% per annum.
- In addition to the items mentioned above, the assets and liabilities of Joseph Otto were (c) as follows:

At 31 <sup>st</sup> March	20X3	20X4
Van purchased 1/10/20X2, at cost	20,000	20,000
Accumulated depreciation on van	2,000	2,000
Inventory	25,000	40,000
Trade receivables	23,000	61,450
Van expenses prepaid	-	500
Workshop rent accrued due	-	1,000
Trade payables	14,500	11,000

# **Requirement:**

Prepare the trading and Statement of Comprehensive Income for the year ended 31<sup>st</sup> March 20X4, and a Statement of Financial Position as at that date.

#### Solution

1. Opening Statement of Affairs

1<sup>st</sup> April 20x3

Assets	RWF
Van	20,000
Less Accumulated Depreciation	(2,000)
	18,000
Inventory	25,000
Trade Receivables	23,000
Bank	8,400
	74,400
<u>Liabilities</u>	
Trade Payables	14,500
∴ Opening Capital	RWF59,900

# 2. Bank Account as Per Question

3.

#### **Trade Receivables Control Account**

	RWF		RWF
Opening	23,000	Closing	61,450
∴ Sales	250,000	Bank	211,550
	273,000		273,000

4.

# **Trade Payables Control Account**

	RWF		RWF
Closing	11,000	Opening	14,500
Bank	188,500	Purchases	185,000
	199,500		199,500

5. (a)

# **Accruals and Prepayments: Van Expenses Account**

	RWF		RWF
Bank	14,500	Prepaid c/d	500
		Statement of Comprehensive	14,000
		Income	
	14,500		14,500

(b)

# **Workshop Rent Account**

	1		
	RWF		RWF
Bank	3,500	Statement of Comprehensive	4,500
		Income	
Accrued c/d	1,000		
	4,500		4,500

- 6. Other Asset/Liability Accounts
  - (a) Depreciation on Van:

Net book value at 1/4/X3 RWF18,000 x 20% = RWF3,600

(b) Loan Interest:

Loan from Pascal Otto  $RWF25,000 \times 10\% \times 3/12 = RWF625$ 

# 7. Preparation of Final Accounts:

# **Statement of Comprehensive Income**

Sales	RWF	RWF 250,000
Inventory 1/4/X3	25,000	
Purchases	185,00	
	0	
Inventory 31/3/X4	_40,000	
Cost of Sales		170,000
Gross Profit		80,000
Rent	4,500	
Rates	2,850	
Wages	16,000	
Van Expenses	14,000	
Loan Interest	625	
Depreciation	3,600	41,575
Net Profit		38,425

# **Statement of Financial Position**

	Cost	Accumulated	Net Book
		Depreciation	Amount
Non-currentNon-Current Assets	RWF	RWF	RWF
Van	20,00	5,600	14,400
	0		

<u>Current Assets</u>			
Inventories		40,000	
Trade Receivables		61,450	
Prepayment		500	
			101,950
			116,350
Capital:		RWF	
Balance 1/4/X4		59,900	
Sales of Private Car – capital introduced		4,350	
Add net Profit		38,425	
		102,67	
		5	
Less Drawings		31,500	
Ç		<del></del>	71,175
Non-current Liabilities			(25,000)
Current Liabilities			
Creditors	11,00		
	0		
Bank Overdraft	7,550		
Interest Due	625		
Rent Due	1,000		20,175
			116,350

#### F. SINGLE ENTRY APPROACH

#### Introduction

In certain cases, owing to the deficiency of the records, it will be impossible to complete double entry accounts as described above. This might occur because no bank accounts were maintained and the records of the cash received and payments made were insufficient to give details of the transactions entered into.

In order to establish the profit for the year and the financial position at the year end, the following steps should be taken: -

- 1. An opening statement of affairs should be prepared as described above.
- 2. A statement of affairs at the end of the accounting period should be prepared.
- 3. The net increase in capital for the year can then be found by subtracting the balances on the capital accounts in 1 and 2 above from one another. This net increase in capital will then be reduced by the capital introduced during the year, increased by the drawings during the year and the resulting balance will represent the profit or loss for the year.

#### G. QUESTION/SOLUTION

#### J.Klopper

J.Klopper is a dealer who has not kept proper books of account. At 31<sup>st</sup> August 20X4 his state of affairs was as follows:

	RWF
Cash	115
Bank Balance	2,209

Fixtures	4,000
Inventory	16,740
Trade Receivables	11,890
Trade Payables	9,052
Motor Van	3,000

During the year to 31<sup>st</sup> August 20X5 his drawings amounted to RWF7,560. Winnings from a Casino RWF2,800 were put into the business. Extra fixtures were bought for RWF2,000.

At 31<sup>st</sup> August 20X5 his assets and liabilities were: Cash RWF84, Bank Overdraft RWF165, Inventory RWF21,491, Trade Payables for goods RWF6,002, Payables for Expenses RWF236, Fixtures to be depreciated RWF600, Motor Van to be valued at RWF2,500, Trade Receivables RWF15,821, Pre-paid Expenses RWF72.

Draw up a statement showing the profit or loss made by Klopper for the year ended 31<sup>st</sup> August 20X5.

#### **Solution**

**Current Assets** 

# J. Klopper Opening Capital: 1st September 20X4

	RWF	RWF
Cash	115	
Bank	2,209	
Fixtures	4,000	
Inventory	16,740	
Trade Receivables	11,890	
Motor Van	3,000	37,954
Less Trade Payables		9,052
		28,902
	J. Klopper Statement of Financial Position as at 31st A	august 20X5
	RWF	RWF
Non-current Assets		
Motor Van	3,000	
Less Depreciation	500_	2,500
Fixtures	6,000	
Less Depreciation	600_	5,400
		7,900

Inventories	21,491	
Trade Receivables	15,821	
Prepaid Expenses	72	
Cash	84	37,468
		45,368
Financed By:		
Capital		28,902
Add Net Profit (W1)		14,823
Add Cash Introduced		2,800

46,525

Less Drawings		7,560
Current Liabilities		38,965
Trade Creditors	6,002	
Expenses Owing	236	
Bank Overdraft	165	6,403
		45,368
(W1) Net Profit Calculation		
()		RWF
Closing Net Assets		38,965
Minus Opening Net Assets		28,902
Increase		10,063
Add Drawings		7,560
C		17,623
Less Capital Introduced		(2,800)
Net Profit		14,823

#### H. USE OF RATIOS

Occasionally, ratios may be required to complete the question. Two key ratios are used – Mark-up and margin.

These two ratios are examined in a number of ways. Therefore, it is important to be fully familiar with them.

#### Example 1:

Goods cost RWF10,000. Mark-up by 20%. What is the selling price?

#### **Solution:**

Selling Price = 
$$\frac{10,000 \times 120}{100}$$
 = RWF12,000

#### Example 2:

GOODS COST RWF10,000. GROSS PROFIT PERCENTAGE IS 20%. WHAT IS THE SELLING PRICE?

#### **Solution:**

Selling = 
$$10,000 \times 100$$
 = RWF12,500

Price 80

#### Example 3:

Goods sold for RWF10,000. Gross Profit Percentage is 20%. What is the cost price? What is the mark-up expressed as a % of cost?

#### **Solution:**

$$\frac{\text{Cost}}{\text{Price}} = \frac{10,000 \times 80}{100} = \text{RWF8,000}$$

Mark Up = 
$$\frac{10,000 - 8,000 \text{ x}}{100} = 25\%$$

#### Example 4:

GOODS SOLD FOR RWF10,000. MARK-UP IS 10%. WHAT IS THE COST PRICE

#### **Solution:**

$$\frac{\text{Cost}}{\text{Price}} = \frac{10,000 \times 100}{110} = \text{RWF}9,091$$

# I. QUESTION/SOLUTION

# **Eric Grewar - Incomplete Records**

Eric Grewar commenced business as a retailer on 1<sup>st</sup> April 20X2. On the same date he opened a Bank Account but has not kept any proper accounting records. In May 20X4 you are called in to assist in the preparation of accounts for tax purposes. You ascertain that on 1<sup>st</sup> April 20X3 Grewar had the following assets and liabilities.

	RWF
Furniture and Equipment (Cost RWF5,400)	3,800
Motor Vehicles (Cost RWF2,800)	2,100
Goodwill (at cost)	2,000
Inventory	6,300
Loan from Jean Jones	1,500
Bank Overdraft	1,000
Trade Receivables	1,000
Trade Payables	3,200
Prepaid Expenses	500
Accrued Expenses	650

An analysis of the Bank Account for the year ended 31<sup>st</sup> March 20X4 revealed the following information:

Receipts		<b>Payments</b>	
_	RWF	•	RWF
Trade Receivables	5,200	Cash Purchases	23,200
Cash Sales	34,300	Trade Payables	8,900
New Loan from Jean Jones	5,500	Expenses	5,300
		Motor Vehicles	1,750
		Drawings	5,200
	45,000		44,350

The following additional information also came to light.

- (1) Mr Grewar has taken goods costing RWF100 for his own personal use.
- (2) The amounts outstanding for trade receivables and trade payables at the end of the current financial year were RWF1,300 and RWF3,800 respectively. Bad Debts of RWF100 had been taken into account in arriving at the trade receivables figure.
- (3) RWF450 was accrued and RWF520 prepaid at 31<sup>st</sup> March 20X4.
- (4) The inventory valuation at the end of the current year was RWF5,850.
- (5) Interest of 10% is to be provided for on both loans.
- (6) The agreed maximum on the bank overdraft is RWF5,000 and RWF50 interest is outstanding.
- (7) Depreciation of 20% on the original cost of all furniture, equipment and Motor Vehicles is to be provided.

#### You are required to:

Prepare the Statement of Comprehensive Income for the year ended 31<sup>st</sup> March 20X4 and a Statement of Financial Position at the same date, showing all relevant workings.

#### **Solution - Eric Grewar**

**Step 1** Prepare an opening statement of affairs in order to ascertain the capital at the beginning of the year.

Assets	RWF
Furniture and Equipment	3,800
Motor Vehicles	2,100
Goodwill	2,000
Inventory	6,300
Trade Receivables	1,000
Prepaid Expenses	500
	15,700
Liabilities	
Loan from Jean Jones	1,500
Bank Overdraft	1,000
Trade Payables	3,200
Accrued Expenses	650
	6,350

Opening Capital	RWF9,350
Opening Capital	KW17,330

Step 2 Prepare Cash and Bank Account

<b>T</b>		4	
Kan	z /	ccount	
Dani	$\Gamma$	LCCOUIL	

	RWF		RWF
Trade Receivables	5,200	Balance b/d	1,000
Cash Sales	34,300	Cash Purchases	23,200
New loan from Jean Jones	5,500	Trade Payables	8,900
Balance c/d	350	Expenses	5,300
		Motor Vehicles	1,750
		Drawings	5,200
	45,350		45,350
		Balance b/d	350

Step 3 Prepare Trade Receivables and Trade Payables Accounts to find Sales and Purchase

# **Trade Receivables**

	RWF		RWF		
Balance	1,000	Bank	5,200		
Sales	5,600	Bad debts	100		
		Balance	1,300		
	6,600		6,600		
Trade Payables					
RWF					
Bank	8,900	Balance b/d	3,200		
Balance c/d	3,800	Purchases	9,500		
	12,700		12,700		

**Step 4** Deal with Accruals and Payments

# **Expenses Account**

	RWF		RWF
Balance b/d	500	Balance b/d	650
Bank	5,300	Statement of Comprehensive Income	5,080
Balance c/d	450 6,250	Balance c/d	520 6,250

# Eric Grewar Statement of Comprehensive Income for the Year ended 31st March 20X4

	IX VV I	IZ AA I
Sales (5,600 + 34,300)		39,900
Cost of Sales		
Opening Inventory	6,300	
Purchases (W1)	32,60	
	0	

Cost of C Gross Pro	Expenses Bad Debts Loan Interest (7,000 x 10%) Overdraft Interest		38,90 0 5,850 5,080 100 700 50	33,050 6,850
	Depreciation 20% x 5,400	1,08 0		
Net Loss	Motor Vehicles (W2)	910	1,990	7,920 RWF(1,070)
W1				RWF
Credit Pu Cash Pur				$ \begin{array}{r}     8 \text{W}^{1} \\     9,500 \\     \underline{23,200} \\     \hline     32,700 \end{array} $
Less Goo	ods for Own Use			100 32,600
W2				DIVE
Acquired	ehicles at start of the year during the year st of Motor Vehicles			RWF 2,800 1,750 4,550
Deprecia	tion @ 20%			910

# Eric Grewar Statement of Financial Position as at 31st March 20X4

	Cost	Accumulated		Net
				Book
		Depreciation		Value
Non-current Assets	RWF	RWF	RWF	RWF
Goodwill	2,000			2,000
Furniture & Equipment	5,400	2,680		2,720
Motor Vehicles	4,550	1,610		2,940
	11,950	4,290		7,660
Current Assets				
Inventories			5,850	
Trade Receivables			1,300	
Prepaid Expenses			520	

			7,670 15,330
Represented by:			
Eric Grewar Capital 1/4/20X2			9,350
Less Loss for Year	1,070		
Drawings 5,200 + 100	5,300		6,370
			2,980
Loan – Eric Grewar (5,500 + 1,500)			7,000
Current Liabilities			
Trade Payables		3,800	
Accrued Expenses (W3)		1,200	
Bank Overdraft		350	
			5,350
			15,330
W3			
			RWF
Accrued Expenses			450
Bank Overdraft			50
Loan Interest			700
			1,200

# **Study Unit 20**

# **Company Accounts I**

<b>Contents</b>
-----------------

**Introduction – Statement of Comprehensive Income** В. **Dividends** C. **Transfer to Reserve Statement of Financial Position** D. E. **Share Capital Corporation Tax / Income Tax Expense** F. G. **Issue of Shares** H. **Ultra Vires** Returns, Statutory Books, Director's Reports, Notices, Resolutions and Accounts I. to be Filed

# A. INTRODUCTION – STATEMENT OF COMPREHENSIVE INCOME

In England in 1897 the House of Lords ruled in the case, Salomon V Salomon & Co. Ltd, that a company is a separate legal entity from its owners. The owners' liability to the company is limited to the amount of money the owner has invested in the company. This compares to the sole trader, who must make good all debts incurred by the business, even if he must provide funds from his own private resources. The owners of a company may walk away if the business is unable to pay its debts i.e. the members cannot be sued in their own right for the debts of the company. The exception to this is where a company traded fraudulently; the owners may be sued in their personal capacity. The owners are known as members or shareholders.

A company which is registered at the Office of Registrar General as a limited liability company according to Law 7/2009 of 27/04/2009 Relating to Companies must have the word "limited" after its name which indicates to third parties that the liability of the owner is limited to the amount invested. A company may be limited by shares or by guarantee. For the most part, companies are limited by shares.

The layout of the Statement of Comprehensive Income for a limited company for external reporting purposes is as follows:

	RWF
Revenue	20,000
Cost of Sales	_11,000_
Gross Profit	9,000
Administration Expenses	2,000
Distribution Expenses	2,000
Operating Profit	5,000
Finance Costs	(1,000)
Profit before Taxation	4,000
Income Tax	1,000
Profit for Year	3,000

#### **Corporation Tax / Income Tax:**

The figure shown in the Statement of Comprehensive Income is a provision for tax, based on the profits for the period. To record this provision, the following journal is posted:

DR Taxation (Statement of Comprehensive Income )

CR Taxation (Liabilities payable within 1 year B/S)

The corporation tax must be paid shortly after the year end. When it is paid, the journal to be posted is:

DR Taxation (Current Liability)

CR Bank

#### **B. DIVIDENDS**

Dividends represent the return given to the shareholders/owners for investing money in the company. There are two major categories of shares - preference shares and ordinary shares. The preference shareholder is entitled to a dividend before the ordinary shareholder can receive anything. The directors of the company decide on the dividend to be paid to the ordinary shareholder, based on their assessment of the requirement of the company to hold on to its reserves for working capital purposes and for future expansion. Should the directors decide that no dividend is payable to the ordinary shareholder, the shareholder is powerless to alter this decision.

The dividend to ordinary shareholders is expressed as Rwandan franc per share i.e. RWF.07 per share. The company may pay the dividend twice yearly - the interim dividend and the final dividend. When the interim dividend is paid, the necessary journal is:

DR Dividends paid account (Retained Earnings)

CR Bank

The rule is that a company that has no profits including retained profits cannot pay a dividend.

#### C. TRANSFER TO RESERVE

As said earlier, the directors decide the level of profits which must be retained for future growth. The profits are transferred to reserves, by completing the following entry:

DR Statement of Comprehensive Income

CR Reserves in Statement of Financial Position

#### D. STATEMENT OF FINANCIAL POSITION

SEE CHAPTER 9 IAS 1 FOR DETAILS ON THE LAYOUT OF STATEMENT OF FINANCIAL POSITION.

#### E. SHARE CAPITAL

The total amount of share capital the company can issue is governed by the companys' own Memorandum and Articles of Association. This is known as the authorised share capital of the company. The Memorandum and Articles also state the minimum amount for which the shares can be issued. This figure is normally shown, by way of example, as follows:

Authorised share capital - 100,000 shares of RWF1 each

Note: Not all the authorised shares are issued and the value shown is the nominal share price or par value.

When the company issues some of the shares, it must issue them at the par value or above. Where the shares are issued at par value, the double entry is:

DR Bank

CR Share Capital

#### **Share Premium:**

When the company issues the shares above the minimum price, the journal entry is:

DR Bank (Total received)

CR Share Capital (with the par value)

CR Share Premium (with the difference between the par value and the issued price)

The share premium account is a capital reserve in the company. It cannot, be distributed to the members by way of dividend.

The share premium account must be disclosed as part of the shareholders' funds in the Statement of Financial Position. This is achieved by:

- (i) Including the share premium account with the Capital Reserves in the Statement of Financial Position and showing by way of note, the make-up of the figure for Capital Reserves (including share premium), or,
- (ii) Showing the share premium account in the Statement of Financial Position separately from Share Capital and Capital Reserves

# F. CORPORATION TAX / INCOME TAX EXPENSE

The tax levied on a company is generally referred to as Corporation Tax (or Income Tax Expense as referred to in International Accounting Standards). The accounting entries for this are as follows:

DR Tax Charge – Statement of Comprehensive Income

CR Corporation Tax / Income Tax (Accruals) - Statement of Financial Position

#### Example

XYZ Limited have profits before tax of RWF90,000 for the year ended 31 December, 20X4. The estimated tax liability for the year is RWF35,000

20X4 Statement of Comprehensive Income Extracts	RWF
Profit before tax	90,000
Taxation/Income Tax	35,000
Profit after tax	55,000
20X4 Statement of Financial Position Extracts	RWF
Current Liabilities	
Corporation Tax/Income Tax	35,000

Often in the subsequent year, the estimated corporation tax provided proves to be inadequate or excessive. To account for the change in estimate, the following journal is posted:

Where there is an under provision:

DR Tax Charge – Statement of Comprehensive Income

CR Corporation Tax / Income Tax (Accruals) - Statement of Financial Position

Where there is an overprovision:

DR Corporation Tax / Income Tax (Accruals) - Statement of Financial Position

CR Tax Charge – Statement of Comprehensive Income

#### Example

In the year ended 31 December 20X5, XYZ Limited agreed and paid its tax liability for 31 December 2004 - the final agreed figure was RWF37,500

20X5 Statement of Comprehensive Income Extracts	RWF
Profit before tax	X
Taxation Charge	
Under-provision of Corporation Tax/Income Tax	2,500
Corporation Tax/Income Tax	X
Profit after tax	X

# **Corporation Tax/Income Tax Payable Account (Extract)**

		RWF			RWF
20X5	Bank	37,500	20X5	Balance b/d	35,000
			20X5	Statement of	2,500
				Comprehensive Income	
		37,500		_	37,500

#### Example

If the tax liability finally agreed and paid had been RWF32,000, the overprovision would have been accounted for as follows:

20X5 Statement of Comprehensive Income Extracts	RWF
Profit before tax	X
Taxation Charge	
Under-provision of Corporation Tax/Income Tax	3,000
Corporation Tax/Income Tax	X
Profit after tax	X

#### Corporation Tax/Income Tax Payable Account (Extract)

		RWF			RWF
20X5	Statement of	3,000	20X5	Balance b/d	35,000
	Comprehensive Income				
20X5	Bank	32,000			
		35,000			35,000
			1		

#### G. ISSUE OF SHARES

#### Introduction

When a company issues shares, it may issue them in a number of different ways such as rights issue, par value, at a premium and a bonus issue.

#### **Rights Issue**

If a company issues ordinary shares for cash, it must first offer them to its existing ordinary shareholders in proportion to their shareholdings.

#### Par Value

Shares issued at the same value to the value stated in the memorandum and articles of association i.e. authorised share capital RWF50,000 RWF1 shares - shares issued for RWF1 each

#### At a Premium

Shares issued at a value above the par value - this premium is recorded in the share premium account, e.g. issue of 10,000 RWF1 shares at RWF1.50, the premium of RWF5000 is recorded in the Share Premium Account.

#### **Bonus Issue**

In issuing shares, a company may capitalise available reserves in paying up the shares wholly or in part. The effect is to convert the reserves into permanent capital. The members pay for their additional shares by foregoing whatever right they had to the reserves. A bonus issue is usually made at 1 share for every x owned as per the register

#### **Issue and Forfeiture of Shares**

The recording of an issue and forfeiture of shares is best explained by way of example.

#### **Issue of Shares**

#### Example 1

X Ltd issued 100,000 ordinary shares @ RWF1 each - at par value (potential shareholders apply for shares which are then allocated)

We ultimately want the bank account and the issued share capital account to show an increase of RWF100,000.

Journal Entry:

DR Bank 100,000

CR Applicants Account 100,000

DR Allotment Account 100,000

CR Ordinary Share Capital 100,000

By joining the Applicants account and the Allotment account together to become the Applications and Allotment account, the above journal entry can be modified slightly to -

DR Bank Account 100,000

CR Application and Allotment 100,000

Account

DR Application and Allotment Account 100,000

CR Issued Ordinary Share Capital 100,000

Account

#### Example 2

Several years later from example 1, the Statement of Financial Position of X Ltd. is as follows:

	RWF
Net Assets	_150,000_
Issued Share Capital	100,000
Reserves	50,000
	150,000

The company decides to issue 100,000 shares at RWF1.50 - at a premium of RWF0.50 per share

Journal Entry:

DR Bank 150,000

CR Application and Allotment 150,000

Account

DR Application and Allotment Account 100,000

CR Issued Ordinary Share Capital 100,000

DR Application and Allotment Account 50,000

CR Share Premium Account 50,000

#### Example 3

Y Ltd issued 100,000 RWF1 shares at various stages - at par value

On application RWF0.20
On allotment RWF0.30

On 1st call RWF0.10

On final call RWF0.40

Let us assume that the issue was not over-subscribed.

Journal Entries:

On Application:

RWF RWF

DR Bank 20,000

CR Application and Allotment Account 20,000

On Allotment:

DR Bank 30,000

CR Application and Allotment Account 30,000

Then:

DR Application and Allotment Account 50,000

CR Issued Share Capital 50,000

On First Call:

DR Bank 10,000

CR First and Final Call Account 10,000

On Final Call:

DR Bank 40,000

CR First and Final Call Account 40,000

Then:

DR First and Final Call Account 50,000

CR Issued Share Capital 50,000

Example 4

Z Ltd issued 100,000 RWF1 shares at various stages - at par value

On application Rwf 0.2
On allotment Rwf 0.3
On final call Rwf 0.5

In this instance, the company received 1,200,000 applicants i.e. over-subscribed. Of the monies received on application, RWF100 per share is to be put against amounts due on allotment and the balance returned to the applicants.

Journal Entry:

#### On Application:

RWF

DR Bank 24,000

CR Application and Allotment Account 24,000

Being 120,000 applicants received x Rwf 0.2 per share

**Return of Funds:** 

DR Application and Allotment Account 3,000

CR Bank 3,000

Being RWF4,000 over-subscribed and returning RWF3,000 to applicants as instructed

**On Allotment:** 

DR Bank 29,000

CR Application and Allotment Account 29,000

Being amounts due on allotment less RWF1 from application as instructed

Then:

DR Application and Allotment Account 50,000

CR Issued Share Capital 50,000

**On Final Call:** 

DR Bank 50,000

CR First and Final Call Account 50,000

Then:

DR First and Final Call Account 50,000

CR Issued Share Capital 50,000

**Forfeited Shares - Example 1** 

A Ltd. issued 100,000 shares @Rwf1 each - at par value. All application and allotment money were received. One shareholder who acquired 1,000 shares failed to pay First & Final Call monies due.

On Application RWF0.20
On Allotment RWF0.30
On First & Final Call RWF0.50

Journal Entries:

On Application:

RWF

DR Bank 20,000

CR Application and Allotment Account 20,000

#### On Allotment:

DR Bank 30,000

CR Application and Allotment Account 30,000

Then:

DR Application and Allotment Account 50,000

CR Issued Share Capital 50,000

On Final Call:

DR Bank 49,500

CR First and Final Call Account 49,500

Being 99,000 shares @ RWF0.50 - i.e. actual amount received

Then:

DR First and Final Call Account 50,000

CR Issued Share Capital 50,000

Being 100,000 shares @ RWF0.50 - i.e. the expected amount to be received

This leaves a balance on the First & Final Call account of RWF500. This amount is referred to as calls in arrears and at the balance date is shown under current assets. In the event that the shareholder has not paid the balance due, the shares are not issued to him. The amounts paid by him on application and allotment are not refunded to him. This amounts to RWF500 i.e. 1,000 shares @ RWF0.20 and @ RWF0.30. To complete the task, ultimately we want to show that the issued share capital has increased by RWF99,000 only i.e. 99,000 shares @ RWF1 each. The necessary journal entries are:

			RWF	RWF
DR	Issued	Share Capital Account	1,000	
	CR	Forfeited Share Account		1,000
Bein	g 1,000	shares not issued		
DR	Forfeit	ted Share Account	500	
	CR	First and Final Account		500
Bein	g the fin	rst & final account being closed off		
DR	Forfei	ted Share Account	500	
	CR	Share Premium		500

Being the amount received on application and allotment on shares which were not subsequently reissued.

#### Example 2

Same details as above but the forfeited shares are re-issued at RWF1.10 per share. The journal entries as shown above as far as the first & final account are used here, thereafter, the journal entries are:

			RWF	RWF
DR	Issued	Share Capital Account	1,000	
	CR	Forfeited Share Account		1,000
Bein	ng 1,000	shares not issued		
DR	Forfei	ted Share Account	500	
	CR	First and Final Account		500
Bein	ng the fi	rst & final account being closed off		
DR	Forfei	ted Share Account	500	
	CR	Reissued Forfeited Share Account		500
Bein	ng the n	ecessary entry to close the Forfeited Shar	e Account	
DR	Reissu	ued Forfeited Share Account	1,000	
	CR	Issued Share Capital		1,000
Bein	ng the fo	orfeited shares being reissued		
DR	Bank		1,100	
	CR	Reissued Forfeited Share Account	,	1,100
Bein	ng the p	roceeds for the reissued forfeited shares		
DR	Reissu	ued Forfeited Share Account	600	
	CR	Share Premium Account		600

Being the premium on issue of the reissued forfeited shares

(This can be calculated independently - RWF500 on application and allotment originally and RWF100 on the reissue - 1,000 shares @ RWF0.10 (RWF1.10 - RWF1)

# H. ULTRA VIRES

A company is required to state the objects for which it has been incorporated in its memorandum of association. The company in the course of its business then pursues these objects. If the company pursues any object which is not in accordance with the provisions of the memorandum of association, it is beyond the company's capacity and is termed ultra vires.

Some cases in English Law have been used across the world and the two below are such:

#### Case: Ashbury Railway Carriage and Iron Company V Riche 1875

In this case, it was held that if a company has a main or dominant object, than all other activities specified in the memorandum of association are deemed to be subordinate or ancillary to that main object.

#### Case: German Date Coffee Ltd. 1882

A company was formed to obtain a German patent and carry on the business associated with that patent. The company failed to obtain a German patent but obtained a Swedish patent. The company traded using only the Swedish patent, although the memorandum specifically provided that the business of the company would be conducted once the German patent had been obtained.

Held: The Company must be wound up, as it had not obtained the German patent and the main object of the company could only be conducted when the German patent had been obtained. The deciding factor in this case was that it was impossible for the company to carry on its main objective as the German patent had not been obtained and all other activities specified in the memorandum of association were subordinate or ancillary to that main object.

The modern tendency is to state in substantial detail the objects of the company. But to ensure that the object clauses are not translated in too rigid a way certain clauses are inserted. These are:

#### 1. Plenipotentiary Clause (means "catch all")

A clause is inserted which enables the directors in their absolute discretion to decide that a particular contract be entered into by the company as such a contract would be for the benefit of the company.

#### 2. Independent Objects Clause

The company incorporates a clause, which provides that all of the objects are to be independent of each other. By doing so, the rigid application of the objects without this clause can be circumvented so the first object will not be deemed to be the main object of the company and subsequent objects treated as ancillary thereto.

Where a contract is ultra vires, the third party may be able to enforce that contract against the company by virtue of the modification of the ultra vires rule.

# I. RETURNS, STATUTORY BOOKS, DIRECTORS' REPORTS, NOTICES, RESOLUTIONS AND ACCOUNTS TO BE FILED

#### From Law No. 7/2009 of 27/04/2009 Relating to Companies

Article 258: Filing financial statements Every company, other than a small private company, shall ensure that, within thirty (30) days after the financial statements of the company and any group financial statements are required to be signed, copies of those

statements together with a copy of the auditor's report on those statements are filed with the Registrar General for registration.

Article 253: Financial statement preparation The Board of Directors of every company shall ensure that, within three (3) months following the end of a financial statement the audit is made and signed by at least one representative of the company. Such an audit shall be submitted to the Registrar General.

Article 254: Standards for financial statement preparation The financial statements of a company shall comply with international standards. Members of the Board of directors shall provide such information and explanations as are necessary for auditing process to be conducted.

Article 255: Obligation to provide consolidated financial statement The Board of Directors of a company that has one or more subsidiaries, shall, ensure that, within six (6) months after the financial year, a consolidated balance is prepared. Such a consolidated financial statement shall be signed by at least one of the parent company's shareholders. Such consolidated financial statements shall not be required for the case of a subsidiary of any company incorporated in Rwanda or for a virtually wholly owned subsidiary of any company incorporated in Rwanda which has obtained the approval of the minority shareholders.

**Article 259 : Providing a financial summary** A small private company shall file with the Registrar General a financial summary for registration.

#### Article 260: Where a company does not have financial statement

A company shall have a Statement of Financial Position date in each calendar year. A company may not have a Statement of Financial Position date in the calendar year in which it is incorporated where its first financial statement date is in the following calendar year and is not later than eighteen (18) months after the date of its formation or incorporation.

#### **Article 269 Format of the Annual Report**

Every annual report for a company shall be in writing and be dated and shall:

- 1. describe, so far as the Board believes is material for the shareholders to have an appreciation of the state of the company"s affairs and is not harmful to the business of the company or of any of its subsidiaries, especially any change during the accounting period in:
  - a) the nature of the business of the company or any of its subsidiaries;
  - b) the classes of business in which the company has an interest, whether as a shareholder of another company or otherwise;
- 2. include financial statements for the accounting period and any group financial statements for the accounting period completed and signed in accordance with this Law;
- 3. where an auditor's report is required in relation to the financial statements or group financial statements, included in the report, include that auditor"s report;

- 4. state particulars of entries in the interests register made during the accounting period;
- 5. state the amount which represents the total of the remuneration and benefits received by or due and receivable from the company and any related corporation by:
  - a) executive directors of a company engaged in the full time employment of the company and its related corporations, including all bonuses and commissions received by them as employees;
  - b) separate statement, the non-executive directors of the company;
- 6. state the total amount of donations made by the company and other subsidiaries during the accounting period;
- 7. state the names of the persons holding office as directors of the company as at the end of the accounting period and the names of any persons who ceased to hold office as directors of the company during the accounting period;
- 8. state the amounts payable by the company to the person or firm holding office as auditor of the company as audit fees and, as a separate item, fees payable by the company for other services provided by that person or firm;
- 9. be signed on behalf of the Board of Directors by two (2) directors of the company or, where the company has only one director, by that director;
- 10. disclose related party transactions and full information about the nature and extent of the conflict of interest;
- 11. Any other details which are necessary for the report to be well understood.

Any company whose subsidiary companies are located outside Rwanda shall also comply with the provisions of this article within eight (8) weeks after the dates contained therein. The above is only a summary and guide. For full details, it is recommended the student acquires a copy of the Law No. 7/2009.of 27/04/2009 Relating to Companies.

#### **Statutory Books**

- 1. Register of members. Gives names, addresses and amount of shares held by each shareholder. It enables those interested to establish the identities of the shareholders.
- 2. Register of debenture holders. Gives names, addresses and amount of debentures held. It enables those interested to establish the identities of the debenture holders.
- 3. Register of charges. Give details of charges on the company. It enables those interested to establish the amount of charges, what they have been secured on and the parties involved.
- 4. Register of Directors and Secretaries. Give particulars of those concerned. Open to those interested.

- 5. Register of Directors' interests in shares and debentures. Gives details of shares and debentures held by directors or their close relatives.
- 6. Minute Book General meetings. Gives account of items discussed and resolutions passed.
- 7. Minute Book Directors' meetings. Gives account of items discussed and decisions taken. It is not open for inspection.
- 8. Record of declarations by directors of interests in company contracts. Give details of declarations by directors of personal interests in company contracts. Its purpose is to avoid ethical problems and conflict of interest claims arising from directors having a personal interest in company business.

#### **DIRECTORS' REPORT**

A copy of the directors' report must be attached to its Statement of Financial Position and laid before the members of the company at the company's annual general meeting. The directors' report must refer to the state of affairs of the company and any of its subsidiaries. It must also refer to the amount, if any, which is to be paid by way of a dividend together with the amount of reserves, which it is proposed to carry. It must deal with any change during the financial year in the nature of the business of the company or of any of the company's subsidiary companies. It must give a fair review of the development of the business of the company and of its subsidiaries, if any, during the financial year. It must give particulars of any important events affecting the company or any of its subsidiaries, if any, which have occurred since the end of the financial year. It must give an indication of likely future development in the business of the company and of its subsidiaries. It must give an indication of the activities, if any, of the company and its subsidiaries, in the field of research and development. Where shares in the company have been acquired by the company by forfeiture or acquired by another person which are subject to a lien or other charge, the directors' report must state the number and nominal value of shares acquired, the maximum number and nominal value of shares held at any time during the year, the number and nominal value of shares disposed of during the year, the value or consideration of that disposal, the number and nominal value of shares as a percentage of the called-up share capital of the company and the amount of the charge (if relevant). The directors' report must also distinguish between subsidiaries and associated companies. Two directors on behalf of the board must sign the directors' report.

#### Notices

- 1. Directors' meetings no provision for a specified period of notice to be given.
- 2. Annual meetings minimum period of notice is not stated in the Law, but annual reports must be sent to shareholders 15 days before the Annual Meeting (Article 268).
- 3. The following persons are entitled to receive notice of Annual and Special meetings:-
  - (a) Every member of the company
  - (b) Personal representatives or the official assignee in bankruptcy if the member they represent would have been entitled to receive such notice
  - (c) Auditors of the company

4. If any of the rules relating to the giving of notice are breached in accordance with either the provisions of the laws relating to Companies or the articles of association of the company, it is possible for a shareholder to bring proceedings to have the meeting and the resolutions passed at that meeting rendered invalid.

#### Resolutions

- 1. Directors' meetings all questions arising may be decided by a majority of votes.
- 2. Annual Meeting two types of resolutions may be passed i.e. ordinary resolution or special resolution. An ordinary resolution is a resolution which requires a simple majority of the number of votes cast

#### **Ordinary resolutions**

- 1. Rights and obligations of shareholders changes by Board of Directors (BoD) to confirmed
- 2. Divide, subdivide or consolidate shares
- 3. Appointment of directors (unless provided otherwise by the memorandum of association
- 4. Removal from office of a director
- 5. A director of a private limited company may be removed from office by special resolution passed at a meeting called for that purpose.
- 6. Approval of the directors' remuneration,
- 7. The rescinding of decisions made by the BoD regarding remunerarion of directors or compensation for loss of office. Shareholders with at least 10% of the shares can call the meeting to which the motion is put. An ordinary resolution will decide.
- 8. Per Article 238 the appointment of an inspector to investigate the company's affairs

#### **Article 142: Powers exercised by special resolution**

The shareholders exercise a power to:

- 1. adopt articles of association, if it has, to alter or to revoke them;
- 2. approve a major transaction see Article 189 of Law 7/2009;
- 3. approve an amalgamation of the company;
- 4. put the company into liquidation;

Such power shall be exercised by special resolution. A special resolution shall only be rescinded by a special resolution.

#### Accounts to be Filed

Accounts must be prepared for two purposes – for shareholders and for publication.

#### **Definitions of Criteria:**

Turnover – Income from sale of goods and services, net of trade discounts, VAT and other sales taxes.

Statement of Financial Position Totals – Fixed assets and current assets

Employees – Total number of employees employed each week in the year divided by the number of weeks in the year.

#### DISCLOSURE REQUIREMENTS FOR EMPLOYEES

- 1. Average number of staff under contracts of service and the aggregate amount respectively of wages and salaries, social welfare costs and other pension costs.
- 2. The average number of staff sub-divided into categories selected by the directors having regard to the manner in which the company's activities are organised.

# DISCLOSURE REQUIREMENTS FOR DIRECTORS' EMOLUMENTS

The amount of

- 1. Emoluments (including fees, percentages, taxed allowances, pension contributions and estimated money value of taxed benefits-in-kind).
- 2. Directors' and past directors' pensions, except from a Pension scheme.
- 3. Particulars of commitments relating wholly or firstly to pensions payable to past directors.
- 4. Compensation to directors or past directors for loss of office.

# **BLANK**

# Study Unit 21 Company Accounts - 2 Contents A. Introduction B. Preparation of Limited Company Accounts C. Sample Question/Solution D. Questions/Solutions

#### A. INTRODUCTION

The following is a checklist of frequent adjustments. Students should ensure that they understand fully the treatment of each one:

- 1. Depreciation of Non-Current Assets,
- 2. Write off of Bad Debts
- 3. Change to Bad Debt Provision
- 4. Dividend to Preference Shareholders
- 5. Debenture Interest
- 6. Accrual / Prepayment of expenses
- 7. Opening stock under/over stated
- 8. Provision of Goods on Approval
- 9. Cost of asset included in closing stock valuation
- 10. Insurance Due for damage to stock
- 11. Proceeds from sale of motor vehicle included in sales
- 12. Proceeds from issue of shares included in sales
- 13. Stock damaged Include at lower of cost and net realisable value
- 14. Provision for discount on Trade Receivables
- 15. Extension to warehouse cost included in purchases and wages
- 16. Goods supplied free of charge by way of promotion
- 17. Revaluation of Land

We will now work through each of the adjustments listed above then work through a number of full exam standard questions.

#### **Adjustment 1 Depreciation**

#### Trial Balance (Extract) at 31.12.20X4

	RWF	RWF
Buildings	500,000	
Office Equipment	150,000	
Motor Vehicles	120,000	
Accumulated Depreciation		
Buildings		80,000
Office Equipment		60,000
Motor Vehicles		43,800

#### **Additional Information:**

Depreciation should be charged at:

• 2% on cost of Buildings

- 20% on cost of Office Equipment
- 20% on written down value of Motor Vehicles often referred to as the Reducing Balance Method.

### **Solution to Adjustment 1**

Cost	Buildings	Office Equipment	<b>Motor Vehicles</b>
As at 1 Jan 20X4	500,000	150,000	120,000
Additions	Nil	Nil	Nil
Disposals	Nil	Nil	Nil
As at 31 Dec 20X4	500,000	150,000	120,000
Accumulated Depreciation			
As at 1 Jan 20X4	80,000	60,000	43,800
Disposals	Nil	Nil	Nil
Depreciation (W1)	10,000	30,000	15,240
As at 31 Dec 20X4	90,000	90,000	59,040
Net Book Value	410,000	60,000	60,960

#### **W1 Depreciation Calculation**

Buildings:  $500,000 \times 2\% = 10,000$ 

Office Equipment:  $150,000 \times 20\% = 30,000$ 

Motor Vehicles: Depreciation is calculated on the net book value:

Cost 120,000 Less Accumulated (43,800)

Depreciation

Net Book Value 76,200

Depreciation 20% of Net Book Value 15,240 (76,200 x 20%)

#### **Adjustment 2 Write off Bad Debts**

#### Trial Balance (Extract) at 31.12.20X4

RWF RWF
Trade Receivables 46,800

Bad Debts 1,250

#### **Additional Information:**

A customer has been declared bankrupt owing RWF350. This is to be written off.

# Solution to Adjustment 2

The bad debt expense has to be increased and the balance on Trade Receivables reduced. The accounting entries are:

DR	Bad D	ebt Expense	350	
	CR	Trade Receivables		350

	Trade Receivables	<b>Bad Debts</b>	
	Statement of Financial Position RWF	Statement of Comprehensive Income RWF	
Balance per Trial Balance	46,800	1,250	
Write off – Bankrupt (Cr) / Dr	(350)	350	
- ' '	46,450	1,600	
Adjustment 3 – Provision for Bad Debts			
Trial Balance (Extract) at 31.12.20X4			
	RWF	RWF	
Trade Receivables		52,400	
Bad Debts	1,050		
Provision for Doubtful Debts		750	

# **Additional Information:**

- 1. A customer has been declared bankrupt owing RWF400. This is to be written off.
- 2. The provision for doubtful debts should be 2% of Trade Receivables.

# **Solution to Adjustment 3**

·	Trade	Bad
	Receivables	<b>Debts</b>
	RWF	RWF
Balance per Trial Balance	52,400	1,050
Write off – Bankrupt	(400)	400
	52,000	1,450
Provision Required – 2% of 52,000	1,040	
Current Provision	(750)	
Increase in Provision	290	

# **Statement of Comprehensive Income (Extract)**

_	RWF
<u>Expenses</u>	
Bad Debts	1,450
Increase	290

#### **Statement of Financial Position (Extract)**

	RWF
<u>Current Assets</u>	
Trade Receivables	52,000
Less Provision for Bad Debts	(1,040)
	50,960

**Note:** Take the increase / decrease in the provisions for doubtful debts to the Statement of Comprehensive Income but deduct the full amount of the provisions from the Trade Receivables figure in the Statement of Financial Position.

# **Adjustment 4 – Dividend on Preference Shares**

#### Trial Balance (Extract) at 31.12.20X4

	RWF	RWF
6% Redeemable Preference Shares		20,000
Preference Dividend	400	

Note: No adjustment will be listed in the additional information section of the question, so you must check whether the full amount of dividend due on the preference shares was paid if not the amount due will have to be accrued.

#### Solution to Adjustment 4

	RWF
Total Dividend Due – 20,000 x 8%	1,600
Dividend Paid	_ (400)_
Amount outstanding	1,200

#### **Statement of Financial Position (Extract)**

RWF

**Current Liabilities** 

Preference Dividend 1,200

#### **Adjustment 5 – Debenture Interest**

### Trial Balance (Extract) at 31.12.20X4

RWF 10% Debentures 50,000

Note: No adjustment will be listed in the additional information section of the question, so you must check whether the full amount of the interest on the debentures has been paid. Look down through the Trial Balance for an amount of debenture interest paid, if there is no entry then no payment for the interest has been made as at the year end.

#### **Solution to Adjustment 5**

	RWF
Total Interest to be paid – 50,000 x 10%	5,000
Less Interest paid per Trial Balance	Nil
Amount of Interest to be paid	5,000

# **Statement of Comprehensive Income (Extract)**

**RWF** 

Expenses Debenture Interest		5,000
	Statement of Financial Position (Extract)	RWF

**Current Liabilities** 

Interest Due (5,000)

# Adjustment 6 – Accrual / Prepayment

Trial Balance (Extract) at 31.12.20X4

	RWF
Rent and Rates	12,800
Wages	43,500

#### **Additional Information:**

- 1. The annual charge for Rent is RWF7,200 and this is paid up to 31<sup>st</sup> March 20X5.
- 2. Wages are outstanding at the Statement of Financial Position date of RWF2,750.

#### **Solution to Adjustment 6**

Solution to Aujustment o	
	Rent &
	Rates
	RWF
Balance per Trial Balance	12,800
Prepayment 7,200 x 3/12	(1,800)
	11,000
	Wages
	RWF
Balance per Trial Balance	43,500
Accrual	2,750
	46,250
Statement of Comprehensive Income (Extract)	
	RWF
<u>Expenses</u>	
Rent and Rates	11,000
Wages	46,250

# **Statement of Financial Position (Extract)**

DWE

Current Assets	KWF
Prepayments	1,800
Current Liabilities Accruals	2,750
Adjustment 7 Opening Inventory Understand	

#### **Adjustment 7 – Opening Inventory Understated**

# Trial Balance (Extract) at 31.12.20X4

1 riai Baiance (Extract) at 51.12.20A4		
	RWF	RWF
Opening Inventory	59,750	
Revenue Reserves		128,400

#### **Additional Information:**

1. Inventory on hand at 1<sup>st</sup> January 20X4 has been understated by RWF2,500 due to a clerical error.

#### Solution to Adjustment 7

	Inventory	Revenue
	•	Reserves
Balance per Trial Balance	59,750	128,400
Write off – Bankrupt	2,500	2,500
	62,250	130,900

The opening stock for this period was last year's closing stock, so if this figure was understated it means profit was understated. A simple example clarifies the point.

Sales		120,000		120,000
Less Cost of Goods Sold				
Opening Inventory	5,000		5,000	
Purchases	85,000		85,000	
	90,000		90,000	
Closing Inventory	(10,000)		(15,000)	
Cost of Goods Sold		(80,000		(75,000)
Gross Profit		40,000		45,000

The only difference between the two Trading accounts above is the value of the Closing Stock, as the value of closing inventory increases from RWF10,000 to RWF15,000, the net profit increase by the same amount from RWF40,000 to RWF45,000. If the opening inventory is overstated then the value of closing inventory and revenue reserves should be decreased.

#### **Adjustment 8 – Goods on Approval**

#### Trial Balance (Extract) at 31.12.20X4

	RWF	RWF
Sales		457,300

#### **Additional Information:**

- 1. Stock on hand at 31<sup>st</sup> December 20X4 was valued at RWF32,650.
- 2. Included in sales is an amount of RWF1,800 for goods sent on approval to a customer. On 5<sup>th</sup> January 20X5 the customer decided to accept part of the goods paying RWF1,200 and returning the balance. The mark up on the goods was 20%.

#### **Solution to Adjustment 8**

· ·	Inventory	Trade	Sales
	-	Receivables	
Balance per Trial Balance and Notes	32,650	76,350	457,300
Goods on Approval	1,500	(1,800)	(1,800)
<del>-</del> -	34.150	74.550	455,500

The above adjustments may seem to be confusing but a number of points need to be remembered:

- In the records provided a sale has been recognised for goods that have been provided to a customer but no confirmation of a sale has been received from the customer at the Statement of Financial Position date.
- In line with the prudence concept, revenue should not be recognised until the sale is a certainty; there is no certainty attaching at the Statement of Financial Position date therefore the sale should be reversed.
- The only way the sale could have been accounted for would be as a credit sale :
  - Dr Sales
  - Cr Trade Receivables
- The reversal against sales and Trade Receivables is for the full amount, that is, the cost of stock plus the mark up.
- Closing inventory figure is based on a physical inventory take. Therefore, the closing stock figure does not include the goods sent on approval to the customer. The adjustment required to the closing inventory figure is to increase it by the cost of the goods RWF1,500 (1,800 x 20/120).

#### Adjustment 9 – Asset included in stock

# Trial Balance (Extract) at 31.12.20X4

	RWF	RWF
Purchases	198,500	
Office Equipment – Cost	140,000	
Office Equipment – Accumulated Depreciation		56,000

#### **Additional Information:**

1. Inventory on hand 31<sup>st</sup> December 20X4 was RWF42,670, which included the following:

- (a) A printer for the sales office. This was purchased for RWF500 in November 20X4. The invoice has been included in purchases.
- 2. Depreciation is to be provided on office equipment held at the Statement of Financial Position date at a rate of 20% on cost.

#### Solution to Adjustment 9

	Inventory	Purchases
Per Trial Balance	42,670	198,500
Less cost of Printer	(500)	(500)
	42,170	198,000

Cost	Office Equipment
As at 1 Jan 20X4	140,000
Additions	500
Disposals	Nil
As at 31 Dec 20X4	140,500
Accumulated Depreciation	
As at 1 Jan 20X4	56,000
Disposals	Nil
Depreciation (140,500 x 20%)	28,100
As at 31 Dec 20X4	84,100
Net Book Value	56,400

#### Adjustment 10 – Insurance Due

#### Trial Balance (Extract) at 31.12.20X4

	RWF
Purchases	284,700

#### **Additional Information:**

- 1. Inventory on hand 31st December 20X4 was RWF34,500.
- 2. During November 20X4 a water pipe burst destroying inventory which had a cost of RWF1,500. Only one third of this amount will be recovered from the insurance company.

#### Solution to Adjustment 10

	RWF
Purchase per Trial Balance	284,700
Less destroyed inventory	(1,500)
	283,200
Cost of Damaged Inventory not recoverable from Insurance (1,500 x 2/3)	1,000
Insurance Due (1,500 x 1/3)	500

#### **Accounting Entries:**

DR Statement of Comprehensive Income – 1,000

Damaged Inventory

DR Current Assets – Insurance Due (Statement of 500

Financial Position)

CR Purchases 1,500

### Adjustment 11 – Proceeds from Motor Vehicle included in sales Proceeds

#### Trial Balance (Extract) at 31.12.20X4

	RWF	RWF
Sales		472,600
Motor Vehicles – Cost	150,000	
Motor Vehicles – Accumulated Depreciation		54,000

#### **Additional Information:**

- 1. Included in the sales figure is an amount of RWF8,500 which was the proceeds from the disposal of a van purchased in 20X1 for RWF20,000.
- 2. Depreciation is to be provided on Motor Vehicles at a rate of 20% on a reducing balance basis.

#### **Solution to Adjustment 11**

Sales per Trial Balance	472,600	
Less proceeds from sale of van	(8,500)	
	464,100	
Cost of asset purchased in 20X1	20,000	
Depreciation – year end 31.12.X1	(4,000)	20,000 x 20%
Net Bok Value	16,000	
Depreciation – year end 31.12.X2	(3,200)	16,000 x 20%
Net Book Value	12,800	
Depreciation – year end 31.12.X3	(2,560)	12,800 x 20%
Net Book Value	10,240	
Proceeds	8,500	
Net Book Value	(10,240)	
Profit/(loss) on disposal	(1,740)	

Cost	Motor Vehicle
As at 1 Jan 20X4	150,000
Additions	Nil
Disposals	(20,000)
As at 31 Dec 20X4	130,000
Accumulated	

Depreciation	
As at 1 Jan 20X4	54,000
Disposals (W1)	(9,760)
Depreciation (W2)	17,152
As at 31 Dec 20X4	61,392
Net Book Value	68,608

**W1**: Disposed Asset Accumulated Depreciation 9,760 (4,000 + 3,200 + 2,560).

**W2**: Depreciation  $(130,000 - 44,240) \times 20\% = 17,152$ 

44,240 = 54,000 - 9,760 (Accumulated Depreciation at the start of the year less the accumulated depreciation for the asset disposed of during the year)

#### **Statement of Comprehensive Income (Extract)**

	RWF	RWF
Sales		464,100
<u>Less Expenses</u>		
Loss on Disposal	1,740	
Depreciation – Motor Vehicles	17,152	

#### **Statement of Financial Position (Extract)**

	Cost	Acc Dep	NBV
Non-Current Asset			
Motor Vehicle	130,000	61,392	68,608

## Adjustment 12 – Proceeds from Share Issue included in Sales Trial Balance (Extract) at 31.12.20X4

, ,	RWF
Sales	513,000
Ordinary Shares – Rwf 0.5 each	100,000
Share Premium	20,000

#### **Additional Information:**

1. Included in the sales figure is RWF5,000 being the proceeds from the issue of ordinary shares.

#### **Solution to Adjustment 12**

	Sales	Ordinary	Share
		Shares	Premium
Balance per Trial Balance	513,000	100,000	20,000
Adjustment	(5,000)	500	4,500
-	508,000	100,500	24,500

We issued 1,000 ordinary shares each having a nominal value of Rwf 0.5 each, the total nominal value of the shares issued is RWF1,000. However, we have received RWF5,000.

The difference between the amount received and the nominal value is taken to the Share Premium Account.

#### **Statement of Financial Position (Extract)**

	RWF
Equity & Liabilities	
Shareholders' Equity	100,500
Share Premium	24,500
Total Equity	125,000

#### **Adjustment 13 – Damaged Inventory**

Inventory on hand 31<sup>st</sup> December 20X4 was valued at RWF25,480, which included inventory costing and included at RWF250 (selling price RWF320). This was damaged on 25<sup>th</sup> November 20X4 while being moved in the stores. It will cost RWF50 to repair this item and then it will be sold for RWF290.

#### Solution to Adjustment 13

Cost 250

Net Realisable Value 240 (Selling price less costs to achieve selling price –

290 - 50

IAS 2 rule for valuing inventories is the lower of:

- Cost and
- Net Realisable Value.

The valuation of the inventory item damaged should be reduced from RWF250 to RWF240. The value of closing inventory in the financial statements should be RWF25,470 (25,480 - 250 + 240).

#### **Adjustment 14 – Provision of Discounts**

#### Trial Balance (Extract) at 31.12.20X4

,	RWF	RWF
Trade Receivables		63,600
Bad Debts	1,400	
Provision for Doubtful Debts		1,600

#### **Additional Information:**

- 1. A customer has been declared bankrupt owing RWF600. This is to be written off.
- 2. The provision for doubtful debts should be 2% of Trade Receivables.
- 3. A provision is to be raised for discounts at a rate of 1%.

#### Solution to Adjustment 14

Trade	Bad
Receivables	Debts

Balance per Trial Balance Write off – Bankrupt	63,600 (600)	1,400 600
	63,000	2,000
Provision Required – 2% x 63,000	1,260	
Current Provision	(1,600)	
Decrease in Provision	(340)	
Provision for Discounts		
Trade Receivables less provision for Bad Debts (63,000 – 1,260)		61,740
Provision for Discounts – 61,740 x 1%		(617)
		61,123
Statement of Comprehensive Inc	come (Extract)	DWE
Expenses		RWF
Bad Debts		2,000
Decrease in Bad Debt Provision		(340)
Provision for Discounts		617
Statement of Financial Desiti	on (Extract)	
Statement of Financial Position	on (Extract)	RWF
Current Assets		22,1,2
Trade Receivables		61,123
Adjustment 15 – Extension to Warehouse		
Trial Balance (Extract) at 31.12.20X4		
	RWF	RWF
Wages	72,400	
Purchases	154,500	
Buildings – Cost	250,000	
Buildings – Accumulated Depreciation		50,000

### **Additional Information:**

- 1. Wages includes RWF5,400 and materials of RWF4,600 used for the construction of a warehouse extension.
- 2. Depreciation is to be provided at a rate of 2% on the cost of Buildings.

## **Solution to Adjustment 15**

	Wages	Purchases
Per Trial Balance	72,400	154,500
Warehouse Construction	(5,400)	(4,600)
	67,000	149,900

Cost	Buildings
As at 1 Jan 20X4	250,000
Additions (W1)	10,000
Disposals	Nil
As at 31 Dec 20X4	260,000
Accumulated Depreciation	
As at 1 Jan 20X4	50,000
Disposals	Nil
Depreciation (W2)	5,200
As at 31 Dec 20X4	55,200
Net Book Value	204,800

**W1**: Additions 10,000 (Wages 5,400 + Purchases 4,600)

**W2**: Depreciation  $260,000 \times 2\% = 5,200$ 

#### **Statement of Comprehensive Income (Extract)**

	•		RWF
<u>Expenses</u>			
Wages			67,000
Purchases			149,400
Depreciation – Buildings			5,200
	Statement of Financial	<b>Position (Extract)</b>	
	Cost	Acc Dep	NBV
Non-Current Asset			
Buildings	260,000	55,200	204,800

**Adjustment 16 – Goods Supplied Free of Charge**Inventory on hand 31<sup>st</sup> December 20X4 was valued at RWF33,670, which included at RWF290 were goods supplied free of charge by a supplier as a means of promoting a new product. The normal purchase price of these will be RWF400 and they are expected to retail at RWF500.

#### **Solution to Adjustment 16**

Closing Inventory	33,670
Less Goods supplied free of charge	(290)
	33,380

It is not appropriate to include a cost of RWF290 for goods which we have received free of charge. Remember our valuation rule set out in IAS 2 is the lower of cost and net realisable value. Our cost in this situation is zero.

## Adjustment 17 – Revaluation of Land

Trial Balance (Extract) at 31.12.20X4

RWF RWF

Land – Cost 250,000

Revaluation Reserve 50,000

#### **Additional Information:**

Surveyors Armitage & Co have provided a valuation of land of RWF400,000.

#### **Solution to Adjustment 17**

Accounting Entries to be passed are:

DR Land 150,000

CR Revaluation Reserve 150,000

To record the increase in valuation of Land

#### B. PREPARATION OF LIMITED COMPANY ACCOUNTS

To prepare the Statement of Comprehensive Income and Statement of Financial Position of a limited company the following steps should be followed:

#### Step 1

Extract a trial balance from the nominal ledger. In the Formation Two Accounting Framework examination this is normally given in the question.

#### Step 2

Ascertain the correct closing inventory figure. A closing inventory figure is usually given which requires certain adjustments:

- (a) Goods sold on a sale or return basis or on approval will have to be included in closing inventory at their cost.
- (b) Damaged inventory will be shown at the lower of cost and net realisable value.
- (c) Capital expenditure items incorrectly included in closing inventory.

#### Step 3

The sales figure will need to be adjusted for any or all of the following:

- (a) Goods on a sale or return basis or on approval, these should be deducted from sales with a corresponding reduction in Trade Receivables.
- (b) The proceeds from the sale of property, plant and equipment.
- (c) Value added recoverable tax which should be brought to the value added tax account.

#### Step 4

The opening inventory may be incorrectly stated. This can be dealt with by altering the opening inventory and the opening reserve figures.

#### Step 5

Purchases for operating expenditure may have to be adjusted for:

- (a) The fact that some of the goods may have been used in the construction of property, plant and equipment, in which case the amount should be excluded from purchases and included in the cost of the property, plant and equipment.
- (b) It may include items which are of capital nature e.g. purchase of office equipment.

#### Step 6

Wages should be adjusted if they include amounts paid to staff while involved in the construction of a property, plant and equipment.

#### Step 7

Account for bad debts, the bad debt provision, the discount allowed provision and Trade Receivables.

#### Step 8

Provide for depreciation as instructed in the question and calculate any profit/loss on disposal of property, plant and equipment.

#### Step 9

Account for accruals and prepayments including any interest accrual.

#### Step 10

Provide for proposed final dividends.

#### Step 11

Prepare an Statement of Comprehensive Income account.

#### Step 12

Prepare a Statement of Financial Position.

### C. SAMPLE QUESTION/SOLUTION

The following trial balance was extracted from the books of ABC Ltd, at the close of business on 31<sup>st</sup> December 20X4.

	DEBIT	CREDIT
	RWF	RWF
Buildings	160,000	
Plant and Machinery	75,000	
Vehicles	52,000	
Revenue Reserves		85,370
Ordinary Share RWF0.50 each		60,000

8% Preference Share Capital		10,000
Share Premium Account		10,000
10% Debentures		10,000
Provision for Depreciation:		
Buildings		20,000
Plant and Machinery		45,000
Vehicles		28,550
Inventory	27,500	
Purchases/Sales	165,00	315,800
Trade Receivables/Payables	17,960	10,510
Returns	780	870
Discounts	2,300	3,200
Provision for Doubtful Debts		760
Bank	1,760	
Ordinary Dividends	800	
Preference Dividends	800	
Rent and Rates	13,800	
Postage and Stationery	3,200	
Wages and Salaries	76,800	
Bad Debts	2,360	
	600,060	600,060

#### The following additional information is available:

- 1. Inventory on hands at 31<sup>st</sup> December 20X4:RWF32,350.
- 2. Included in sales is an amount of RWF1,500 for goods sent on approval to a customer. On 10<sup>th</sup> January 20X5 the customer decided to accept part of the goods paying RWF1,000, and returning the balance. The mark up on the goods was 50%.
- 3. A customer has been declared bankrupt owing RWF460. This is to be written off.
- 4. It has been declared that a 2% provision for discounts allowed should be made.
- 5. The provision for doubtful debts should be 5% of Trade Receivables.
- 6. The annual charge for rates is RWF6,000 and these are paid up to 30<sup>th</sup> September 20X5.
- 7. Wages includes RWF3,650 for materials used on the construction of a warehouse extension.
- 8. Depreciation is provided on assets held at the Statement of Financial Position date as follows:
  - (a) Buildings: 2% on cost
  - (b) Plant and Machinery: 20% on cost
  - (c) Vehicles: 25% reducing balance method.
- 9. It is proposed to pay a final dividend on the ordinary shares of RWF0.015 per share.
- 10. Included in the sales figure is an amount of RWF5,500 which was the proceeds from the disposal of a van purchased in 20X1 for RWF16,000.

### **Requirement:**

Prepare for internal use an Statement of Comprehensive Income account for the year ending 31<sup>st</sup> December 20X4 and a Statement of Financial Position as at that date.

### **Solutions – Workings**

Solu	itions	- workings	DIVE
1	C1	•	RWF
1.		ing Inventory	22.250
		Frial Balance	32,350
	Pius	Goods on Approval	1,000
		<del>-</del>	33,350
2.	Sala		
2.	Sale	<u>s</u> Γrial Balance	315,800
		Goods on Approval	(1,500)
		Sale Proceeds on Disposal of Van	(5,500)
	LCSS	- Suic Froceeds on Disposar of Van	308,800
		<del>-</del>	300,000
3.	Purc	hases_	
٥.		Trial Balance	165,000
		Goods used on Construction of Warehouse Extension	(3,650)
			161,350
		<del>-</del>	
4.	Wag	es and Salaries	
	_	Trial Balance	76,800
		Wages Paid on Construction of Warehouse Extension	(4,350)
		<u>-</u>	72,450
		-	
5.	Bad	Debts Etc	
	(a)	Trade Receivables	17,960
	` /	Less Bad Debt	(460)
			17,500
		Less Goods on Approval	(1,500)
			16,000
		<del>-</del>	
	(b)	Provision at 5%	800
		Less Opening Provision	(760)
		Increase	40
	(c)	Trade Receivables	16,000
		Less Provision	(800)
		<u>-</u>	15,200
		Discount Allowed provision @ 2%	304
6.	-	reciation	
	(a)	Buildings: RWF160,000 + RWF3,650 + RWF4,350 = RWF168,000 @ 2% =	RWF3,360

	(b)	Plant:	RWF75,000 x 20%	=		RWF15,000
	(c)		Cost	Acc		Book Value
		Motor	RWF 52,000	Depn RWF 28,550		RWF 23,450
		Vehicles Disposal	(16,000) 36,000	(9,250) 19,300	_	(6,750) 16,700
			<u> </u>		<del>-</del>	= RWF4,175
			Van	Disposal Account		
			RWF			RWF
		Cost	16,000	Sale Procee		5,500
					ed Depreciation	9,250
			16,000	Loss on Sal	le	1,250
			16,000	-		16,000
		Accumulated	Depreciation:			
		riccumulated	Depreciation.	RWF		Acc Depn
		Cost		16,000		1
		DEPN 20X1	-25%	(4,000)		4,000
				12,000		
		DEPN 20X2	-25%	(3,000)		7,000
		DEDN 201/2	250/	9,000		0.250
		DEPN 20X3	-25%	$\frac{2,250}{6,750}$		9,250
				0,730		
7.	Accı	ruals and Prepa	yments			
	(a)	-	erest RWF10,000 x 1	0% =		RWF1,000
	(b)	Rent and Rate	es			~~
		D T : 1 D 1				RWF
		Per Trial Bala				13,800
		Aud Acciuai	RWF6,000 x 3/12			1,500 15,300
			A D	C Ltd.		13,300
Sta	teme	nt of Compreh	ensive Income Acc		ending 31 <sup>st</sup> Dec	ember 20X4
500		or compress				
Sale	<b>)</b> C			RWF	RWF	RWF 308,800
	s Retu	rns				780
	. 11010					308,020
Cos	t of Sa	ales				- , - •
	•	1/1/20X4			27,500	
Pur	chases	3		161,350		

Less Returns	870	160,480	
Less Inventory 31/12/20X4		187,980 33,350	
Cost of Sales		33,330	154,630
Gross Profit			153,390
Discounts Received			3,200
210000000			156,590
Discounts Allowed		2,300	
Rent and Rates		15,300	
Post and Stationery		3,200	
Wages and Salaries		72,450	
Bad Debts		2,820	
Provision for Bad Debts		40	
Provision for Discounts		304	
Loss on Sale of Van		1,250	
Depreciation:			
Buildings		3,360	
Plant and Machinery		15,000	
Vehicles		4,175	101 100
Debenture Interest		1,000	121,199
Net Profit			35,391
Movement on Reserves:			
Net Profit			35,391
Less Ordinary Dividends			
Paid		800	
Less Preference Dividends			
Due		800	(1,600)
Retained for Year			33,791
Balance Brought Forward			85,370
Balance Carried Forward			119,161
ABC L	td.		
Statement of Financial Position		cember 20X4	
	Cost	Acc Depn	NBV
	RWF	RWF	RWF
Non-Current Assets			
Buildings	168,000	23,360	144,640
Plant and Machinery	75,000	60,000	15,000
Vehicles	36,000	23,475	12,525
	279,000	106,835	172,165
Current Assets			
Inventories		33,350	
Trade Receivables	16,000		
Less: Provisions Bad Debts	800	14005	
Discounts	304	14,896	
Cash and Cash Equivalents		1,760	

		50,006
Equity and Liabilities		222,171
Ordinary Share Capital	60,000	
Preference Share Capital	10,000	
Share Premium Account	10,000	
Revenue Reserves	119,161	199,161
Non-Current Liabilities		
10% Debentures		10,000
Current Liabilities		
Trade Payables	10,510	
Rent	1,500	
Debenture Interest	1,000_	
		13,010
		222,171

## D. QUESTIONS/SOLUTIONS

#### **Question - TDR Ltd**

The following trial balance was extracted from the books of TDR Ltd as at 31<sup>st</sup> December 20X4.

	<b>DEBIT</b> RWF	<b>CREDIT</b> RWF
Buildings	140,00	10,11
	0	
Office equipment	25,000	
Vehicles	32,000	
Revenue Reserves	,	35,270
Ordinary shares		40,000
8% Redeemable Preference Share Capital		10,000
Share Premium account		10,000
10% Debentures		20,000
Provision for depreciation:		
Buildings		30,000
Office equipment		15,000
Vehicles		8,500
Inventory	31,700	
Purchases/Sales	135,60	283,700
	0	
Trade Receivables/Payables	20,400	11,220
VAT		1,100
Returns	690	960
Discounts	3,200	2,300
Provision for doubtful debts		560
Bank	1,760	
Ordinary dividends	400	
Preference dividends	400	
Bad Debts	900	
Rent and rates	13,800	
Postage and stationary	3,200	
Wages and salaries	56,800	
Motor expenses	2,760	
	468,61	468,610
	0	

The following additional information is available:

- 1. Inventory on hand at 31<sup>st</sup>December 20X4: RWF35,170, which included the following:
  - (a) A printer for the sales office. This was purchased for RWF400 in May 20X4. The invoice had been posted to purchases.
  - (b) Inventory costing and included at RWF200 (selling price RWF280). This was damaged on 15<sup>th</sup> November 20X4 while being moved in the stores. It will cost RWF60 to repair this item and then it will be sold for RWF250.

- (c) Also included at RWF320 were goods supplied free of charge by a supplier as a means of promoting a new product. The normal purchase price of these will be RWF450 and they are expected to retail for RWF630
- 2. Inventory on hand at 1<sup>st</sup> January 20X4 had been overstated by RWF4,000 due to a clerical error.
- 3. A customer has been declared bankrupt owing RWF400. This is to be written off.
- 4. It has been decided that a 1% provision for discounts allowed should be made.
- 5. The provision for doubtful debts should be 2% of Trade Receivables.
- 6. The annual charge for rates is RWF6,000 and these are paid up to 30<sup>th</sup> September 20X4.
- 7. During November 20X4 water from a burst pipe destroyed inventory which had cost RWF2,000. Only half of this amount will be recovered from the insurance company.
- 8. Depreciation is provided on assets held at Statement of Financial Position date as follows:

(a) Buildings: 2% on cost

(b) Plant & machinery: 20% on cost

(c) Vehicles: 25% Reducing Balance Method

#### **REOUIREMENT:**

Prepare for internal use, a draft Statement of Comprehensive Income account for the year ending 31<sup>st</sup> December 20X4 and a draft Statement of Financial Position as at that date.

#### **Solution**

1.	<u>Closing Inventory</u>	RWF
	Per Question	35,170
	Less Printer	(400)
	Less Damaged Inventory Cost	(200)
	Add Damaged Inventory Net Realisable Value (250-60)	190
	Less Goods Supplied Free	(320)
		34,440

#### 2 Opening Inventory

This was overstated by RWF4,000, reduce opening inventory and reduce opening Revenue Reserves.

#### 3. <u>Purchases</u>

Per Trial Balance	135,600
Less Printer	(400)
Less Inventory Destroyed	(2,000)
	133,200

#### 4. Bad Debts etc

a) Trade Receivables per Trial Balance 20,400

		Bad Debts			(400) 20,000
	(b)	Provision RWF20,000 @ 2% Less Opening Provision Decrease			400 560 160
	(c)	Provision for Discount Allow Trade Receivables Less Bad Debt Provision RWF19,600 x 1% = RWF196			20,000 (400) 19,600
5.	_		RWF140,000 @ 2% RWF25,000 + 400 @ 20% RWF32,000 - 8,500 @ 25%		2,800 5,080 5,875
6.	Cost	on Destroyed Inventory of Inventory Insurance Debtor			2,000 (1,000) 1,000
7.	Accr (a) (b)	nuals and Prepayments Debenture Interest:  Rent and Rates per Trial Balance Add Accrual	RWF20,000 x 10% RWF6,000 x 3/12	=	2,000 13,800 1,500 15,300
8.		dends erence	RWF10,000 x 8%	= RWF800 – paid RWF400	400

TDRs Ltd Statement of Comprehensive Income	e Account for	or the year ending RWF	g 31 <sup>st</sup> 20X4 RWF
Sales	IX VV I	IX VV I	283,700
Less Returns			690
Less Returns			283,010
Cost of Sales			203,010
Inventory 1/1/20X4		27,000	
Purchases	133,200	. ,	
Less Returns	960	132,240	
		159,940	
Inventory 31/12/20X4		34,440	
Cost of Sales			125,500
Gross Profit			157,510
Discounts Received			2,300
Provision for Bad Debts			160
			159,970
Loss on Destroyed Inventory	1,000		,
Discounts Allowed	3,200		
Rent and Rates	15,300		
Post and Stationery	3,200		
Wages and Salaries	56,800		
Bad Debts (900 + 400)	1,300		
Motor Expenses	2,760		
Provision for Discounts	196		
Depreciation:			
Buildings	2,800		
Plant and Machinery	5,080		
Vehicles	5,875		
Debenture Interest	2,000		
Preference Dividend	800		(100,311)
			59,659
Movement on Reserves			
Profit Before Tax			59,659
Less Ordinary Dividends			
Ordinary Paid			(400)
			59,259
Balance Brought Forward			31,270
Balance Carried Forward			90,529

TDR Ltd Statement of Financia	al Position as at 31 <sup>s</sup>	t December 20X	4
	Cost	Acc	NBV
		Depn	
	RWF	RWF	RWF
Non-Current Assets			
Buildings	140,000	32,800	107,200
Plant and Machinery	25,400	20,080	5,320
Vehicles	32,000	14,375	17,625
	197,400	67,255	130,145
Current Assets			
Inventories		34,440	
Trade Receivables	20,000		
Provision: Bad Debts	(400)		
Discounts	(196)	19,404	
Insurance Due	<del></del>	1,000	
Cash and Cash Equivalents		1,760	56,604
1			186,749
Equity and Liabilities			
Ordinary Shares			40,000
Share Premium			10,000
Revenue Reserves			90,529
Te venue reserves			140,529

10% Debentures		20,000
8% Redeemable Preference Shares		10,000
Current Liabilities		
Payables	11,220	
Dividends Due	400	
Interest	2,000	
VAT	1,100	
Rates	1,500	16,220
	<u>—</u>	186,749

Non-Current Liabilities

#### **Question - HWNHWN Company Limited**

The following list of balances was extracted from the books of the HWN Co. Ltd at 31<sup>st</sup> December 20X4:

	RWF	RWF
RWF1 Ordinary Shares		150,000
8% Redeemable Preference Shares		50,000
7% Debentures		100,000
General Reserve		65,000
Land at Cost	111,000	
Plant and Machinery at Cost	382,000	
Undistributed profit at 1 January 20X4		35,000
Share Premium Account		20,000
Inventory at 1 January 20X4	35,000	
Sales		290,000
Discount Allowed and Received	3,200	4,600
Trade Receivables and Payables	48,000	27,000
Provision for depreciation –		
Plant and Machinery at 1 January 20X4		85,500
Bank	7,500	
Carriage Inwards	1,100	
Purchases	165,000	
Suspense Account		400
Wages	23,500	
Lighting and Heating	2,900	
Office Salaries	8,600	
Debenture Interest	7,000	
Directors Fees	12,800	
Interim Dividends:		
Ordinary (5%)	7,500	
Preference (4%)	2,000	
Provision for Doubtful Debts		1,500
General Expenses	11,900	
	RWF829,	RWF829,
	000	000

Inspection of the books and records of the company yields the following additional information:

- (a) On 31 December 20X4 the company issued bonus shares to the ordinary shareholders on a 1 for 10 basis. No entry relating to this has yet been made in the books.
- (b) The authorised share capital of the company is 200,000 RWF1 ordinary shares and 50,000 8% RWF1 irredeemable preference shares.
- (c) Inventory at 31 December 20X4 was valued at RWF41,000.

- (d) The suspense account (RWF400) relates to cash received for the sale of some machinery on 1 January 20X4. This machinery cost RWF2,000 and the depreciation accumulated thereon amounted to RWF1,500.
- (e) The directors, on the advice of an independent valuer, wish to revalue the land at RWF180,000 thus bringing the value into line with current prices.
- (f) Wages owing at 31 December 20X4 amount to RWF150.
- (g) Depreciation is to be provided on plant and machinery at 10% on cost.
- (h) General expenses (RWF11,900) includes an insurance premium (RWF200) which relates to the period 1 April 20X4 to 31 March 20X5.
- (i) The provision for doubtful debts is to be reduced to  $2\frac{1}{2}$ % of Trade Receivables.
- (j) The directors wish to provide for:
  - (i) A final preference dividend.
  - (ii) A transfer to general reserve of RWF5,000.

You are required to prepare, in vertical form, the Statement of Comprehensive Income accounts of the HWN Company Ltd. for the period ended 31 December 20X4 and a Statement of Financial Position as at that date.

#### **Solution - HWN Company Limited Notes**

1. The bonus share issue of 1/10 x 150,000 shares can be made out of the share premium: i.e.

DR Share Premium Account

RWF15,000

CR Ordinary Share Account

RWF15,000

The issued share capital is now RWF165,000 and the share premium RWF5,000.

2. The sale of the plant and machinery has not yet been entered in the accounts, since the cash received has been debited to cash, but credited to a suspense account.

**Disposal of Plant and Machinery** 

Disposai of Flant and Machinery			
	RWF		RWF
Plant & Machinery		Suspense Account – Sale	400
Account		price	
- Cost of Plant &	2,000	Provision for Depreciation of	
Machinery sold		Plant	
		& Machinery Account	1,500
		Loss on Disposal – Statement	100
		of Comprehensive Income	
	RWF2,000		RWF2,000

3. Plant and machinery at cost is now RWF382,000 - RWF2,000 sold = RWF380,000.

4. Depreciation for the year on plant and machinery 10% of RWF380,000 = RWF38,000. Accumulated provision for depreciation

		RWF
	Per Trial Balance	85,500
	Less Depreciation on Plant and Machinery Sold	1,500
		84,000
	Add Depreciation for the year	38,000
		122,000
5.		RWF
	Land and Revalued Amount	180,000
	Land at Cost* (per trial balance)	111,000
	Credit to Revaluation Reserve	69,000

<sup>\*</sup>The land is not depreciated so there is no net book value to consider.

6. The insurance premium paid includes a prepayment of 3/12 x RWF200 = RWF50, and so general expenses in the Statement of Comprehensive Income will be RWF11,900 - RWF50 = RWF11,850.

7.	Trade Receivables	48,000
	Provision for Doubtful Debts required (2½%)	1,200
	Provision per Trial Balance	1,500
	Reduction in Provision (Credit Statement of Comprehensive Income )	300

8. Since debenture interest (7% of RWF100,000) - RWF7,000 is included in the trial balance in full, this means that it must already have been paid for the year, and accounted for by:

DR Debenture Interest RWF7,000
CR Cash RWF7,000

## $\begin{array}{c} HWN\ Limited\ Statement\ of\ Comprehensive\ Income\ \ Account\ for\ the\ period\ ended\ 31^{st}\\ December\ 20X4 \end{array}$

	RWF	RWF	RWF
Sales			290,000
Less: Cost of Sales			
Opening Inventory		35,000	
Purchases		165,000	
Carriage Inwards		1,100	
		201,100	
Less Closing Inventory		41,000	
Cost of Sales			160,100
Gross Profit			129,900
Provision for Doubtful Debts			300
Discounts Received			4,600
			134,800
Less: Expenses			
Wages		23,650	
Office Salaries		8,600	
Directors Fee		12,800	
General Lighting		11,850	
Light and Heating		2,900	
Depreciation on Machinery		38,000	
Loss on Sale of Machinery		100	
Discounts Allowed		3,200	
Debenture Interest		7,000	108,100
Net Profit Before Tax			26,700
Tier From Berote Tan			
Movement on Reserves:			
Profit Before Tax			26,700
Dividends Paid (interim)			20,700
5% Ordinary	7,500		
8% Preference x 6 months	2,000	9,500	
Dividends Due	2,000	2,000	
General Reserve Transfer		*	(16 500)
General Reserve Transfer		5,000	(16,500)
He distributed Due fit at 1 January 20V4			10,200
Undistributed Profit at 1 January 20X4			35,000
Undistributed Profit at 31 December 20X4			45,200

### **HWN Limited Statement of Financial Position as at 31 December 20X4**

11 WN Limited Statement of Financial 1 ostdon as	at 31 December 20	) <b>A</b> 4
	RWF	RWF
Non-Current Assets		
Land (at valuation)		180,000
Plant and Machinery (cost)	380,000	
Less Depreciation	122,000	258,000
_		438,000
Current Assets		
Inventories	41,000	
Trade Receivables and Prepayments	46,850	
Cash and Cash Equivalents	7,500	93,350
•		533,350
Equity & Liabilities		
Called Up and Issued Share Capital		
165,000 RWF1 Ordinary Shares	165,000	
50,000 8% Irredeemable Preference Shares	50,000	
Share Premium	5,000	
Revaluation Reserve	69,000	
General Reserve (65,000 + 5,000)	70,000	
Undistributed Profit	45,200	404,200
Non-Current Liabilities		
Loan Capital: 7% Debentures		100,000
•		100,000
<u>Current Liabilities</u>		
Payables and Accruals	27,150	
Dividends Accruals	2,000	27,150
		533,350

#### **Question - WKS Ltd**

WKS Ltd. has an authorised capital of RWF550,000 divided into 400,000 ordinary shares of RWF1 each and 150,000 12% Irredeemable Preference shares of RWF1 each. The following trial balance was extracted from its books on 31/12/20X3.

	RWF	RWF
Issued Capital		
300,000 Ordinary Shares @ RWF1 each		300,000
50,000 12% Irredeemable Preference Shares @ RWF1 Each		50,000
Freehold Premises (cost RWF250,000)	235,00	
	0	
Delivery Vans (cost RWF57,000)	46,800	
Machinery (cost RWF260,000)	200,00	
	0	
Trade Receivables and Payables	40,500	32,000
15% Debentures		80,000
Calls in Arrear	200	
Inventory (including stationery RWF200) at 1/1/20X3	47,700	
Carriage on Sales	2,600	
Salaries and General Expenses	95,000	
Advertising	4,000	
Carriage on Purchases	1,800	
Rent Account 1/1/20X3	100	
Rent		5,600
Debenture Interest (for first 3 mths) accrued		3,000
Debenture Interest	3,000	
Purchases and Sales	570,00	800,000
	0	,
Provision for Bad Debts		1,100
Stationery	1,500	,
Discounts	650	
Interim Dividend on Preference Shares (1/4 yr)	1,500	
Income Statement Balance	2,000	
Bank	19,350	
	1,271,70	1,271,700
	0	1,-,1,,00

The following information and instructions are to be taken into account:

- 1. Inventory at 31/12/20X3 is valued at RWF45,800 and included stock of stationery RWF300.
- 2. Provision is to be made for Debenture Interest due.
- 3. Advertising includes an amount of RWF2,100 which is full payment for an advertising campaign which will not end until 30<sup>th</sup> April 20X4 and which commenced on 1<sup>st</sup> May 20X3.
- 4. Goods with a sales value of RWF1,000 were sent out to a customer during December 20X3 on a "sale or return" basis. These goods had been treated in the books as a credit sale at a mark-up on cost of 25%.

- 5. On 1<sup>st</sup> January 20X3 a Delivery Van, which had cost of RWF4,800, was sold for RWF660 cash. At the date of sale the book value of the van was RWF500. This sale had been treated in the books as a sale of trading inventory.
- 6. A bad debt of RWF200 written off in 20X0 is now known to be recoverable in full. A further debt of RWF600 is to be written off and the provision for bad debts is to be adjusted to 4% of Trade Receivables.
- 7. The figure for bank in the trial balance has been taken from the firm's cash book. However a bank statement dated 31/12/20X3 has subsequently arrived showing a balance of RWF6,700. A comparison of the cash book and bank statement has revealed the following discrepancies:
  - (a) Trade Payables cheques not yet presented for payment RWF800.
  - (b) Rent for 3 months ending 31/12/20X3 paid direct into firm's bank account RWF1,600.
  - (c) Bank charges RWF50.
- 8. The directors recommend that:
  - (a) Depreciation be provided for as follows:

Machinery 20% of cost Delivery Vans 25% of cost

(b) The preference dividend due to be provided for.

#### You are required to prepare a:

- (a) Statement of Comprehensive Income Account for the year ended 31/12/20X3
- (b) Statement of Financial Position at 31/12/20X3.

## Solution

Woı	rkings:	RWF	RWF	RWF
1.	Sales			
	As per Trial Balance		800,000	
	Less: Goods on Sale or Return	1,000		
	Proceeds from Sale of Van	660	(1,660)	798,340
2.	Opening Inventory			
	As per Trial Balance		47,700	
	Less: Stationery Inventory		(200)	47,500
3.	Closing Inventory			
	As given in question		45,800	
	Less Stationery Inventory		(300)	45,500
4.	Profit on Sale of Van			
	Proceeds		660	
	Less: Book Value		(500)	160
5.	Rent Receivable:			
	Received as per Trial Balance		5,600	
	Add: Paid directly to Bank Account		1,600	
	Less: Accrued due at 1/1/X3		(100)	7,100
6.	Trade Receivables and Provision for Bad Debts			
•	Trade Receivables as per Trial Balance		40,500	
	Add: Debt previously written off as bad		200	
	Less: Goods on sale or return		(1,000)	
	Written off as bad		(600)	39,100
	Provision for bad debts required: 4% x 39,100			1,564
	Increase required to reach new provision (1,56	54		464
	less 1,100) Bad debts written off (RWF600 less RWF20	00		
	previously written off	,,,		
	and now recoverable			400
7.	Stationery:			
, .	RWF1,500 Plus Opening Inventory		200	
	Less Closing Inventory		(300)	1,400
8.	Advertising:			2 200
	RWF4,000 less 1/3 of RWF2,100 prepayment			3,300
9.	Delivery Vans and Depreciation thereof:			
	Delivery Vans: Balance as per Trial Balance		57,000	
	Less Disposal		(4,800)	52,200

	Depreciation:	25% x 52,200		13,050
10.	Bank:			
	Balance as per 7	Trial Balance	19,350	
	Add: Re	nt paid direct into bank	1,600	
	Less: Ba	nk Charges	(50)	20,900

# WKS Limited Statement of Comprehensive Income for the Year Ended $31^{st}$ December 20X3

	RWF	RWF
Sales		798,340
Less: Cost of Sales		
Opening Inventory	47,500	
Purchases	570,000	
Carriage Inwards	1,800	
	571,800	
	619,300	
Closing Inventory	(46,300)	
Cost of Sales		573,000
Gross Profit		225,340
Profit on Sale of Van		160
Rent Receivable		7,100
		232,600
Less: Expenses		,
Salaries and General Expenses	95,000	
Bad Debts Written Off	400	
Provision for Bad Debts	464	
Stationery	1,400	
Depreciation on Premises	5,000	
Depreciation on Machinery	52,000	
Bank Charges	50	
Discount Allowed	650	
Debenture Interest	12,000	
Preference Dividend	6,000	
Carriage Outward	2,600	
Advertising	3,300	
Depreciation of Delivery Vans	13,050	191,914
Profit Before Tax		40,686
Movement on Reserves:		
Profit Before Tax		40,686
Balance brought forward		(2,000)
Balance carried forward		38,686

## WKS Limited Statement of Financial Position as at 31st December 20X3

	Cost	<b>Acc Depn</b> RWF	<b>NBV</b> RWF
Non-Current Assets			
Freehold Premises	250,000	(20,000)	230,000
Machinery	260,000	(112,000)	148,000
Delivery Vans	52,200	(18,950)	33,250
	562,200	(150,950)	411,250
Current Assets			
Inventories (Trade)	46,300		
(Stationery)	300	46,600	
Trade Receivables and Prepayments	39,800		
Less Provision for Bad Debts	(1,564)	38,236	
Calls in Arrears		200	
Cash and Cash Equivalents		20,900	105,936
			517,186
Equity & Liabilities			
Share Capital	Authorised	<b>Issued</b>	
	RWF	RWF	RWF
Ordinary RWF1 each	400,000	300,000	300,000
Retained Profit			38,686
			338,686
Non-Current Liabilities			
15% Debentures			80,000
12% Redeemable Preference Shares			50,000
Comment Lightlities			,
Current Liabilities Trada Parables		22,000	
Trade Payables Debenture Interest		32,000	
		12,000 4,500	18 500
Proposed Dividends		4,300	48,500
			517,186

## **Study Unit 22**

## **Income and Expenditure Accounts**

4	$\overline{}$			4			4
Į		O	n	ш	eı	n	ts

- A. Income and Expenditure Accounts Introduction

  B. Sources of Income
- C. Expenditure
- D. Statement of Financial Position
- E. Question/Solution

#### A. INCOME AND EXPENDITURE ACCOUNTS INTRODUCTION

Clubs, societies, credit unions and other non-profit organisations do not draw up Statement of Comprehensive Income s; instead they prepare an INCOME AND EXPENDITURE ACCOUNT.

Where income is greater than expenditure the excess is referred to as the surplus of income over expenditure.

Where expenditure is greater than income the excess is referred to as the excess of expenditure over income.

In the Statement of Financial Position commercial entities describe the net assets as CAPITAL whereas non-profit organisations describe net assets as accumulated funds.

#### **B. SOURCES OF INCOME**

The main sources of income for clubs and societies are:

- 1. Social events
- 2. Members subscriptions
- 3. Life members' subscriptions
- 4. Special events e.g. annual dinner evening
- 5. Investment income

#### 1. Social event - Example

The RGT Sports and Social Club have provided you with the following information:

Takings Payments for purchases	RWF 4,552 2,674
At the start of the year Restaurant and Bar Inventory was	190
And Trade Payables were	275
At the year-end Inventory was	225
And Trade Payables were	324
Staff wages	764

#### **Requirement:**

Prepare an Statement of Comprehensive Income for the year assuming the steward is entitled to a bonus of 10% of the surplus after charging the bonus.

#### **Solution**

#### Social events Statement of Comprehensive Income for the Year Ended ...

Sales	RWF	RWF 4,552
Opening Inventory	190	
Purchases (324 + 2674 - 275)	2,723	
Closing Inventory	(225)	
Cost of Sales	<del></del>	2,688
Gross Surplus		1,864
Staff Wages		764
Profit before Bonus		1,100
Bonus RWF1,100 x 10/110		100
Surplus		RWF
		1,000

#### 2. Members Subscriptions

Members of clubs and societies usually pay an annual subscription to the club/society. The income received plus arrears of subscriptions for the current year, less arrears subscriptions for the previous year are treated as income in the income and expenditure account. Subscriptions received in advance are treated as an accrual in the Statement of Financial Position.

#### **Example**

The RGT Sports and Social Club has provided you with the following details in relation to its subscriptions:-

	RWF
Members subscriptions received	4,970
Members subscriptions owing at the start of the year	140
Members subscriptions owing at the end of the year	175
Members subscriptions received in respect of the forthcoming year	70

#### **Solution**

#### **Members Subscription Club**

	RWF		RWF
Balance b/d	140	Bank	4,970
Balance c/d	70	Balance c/d	175
Income and Expenditure	4,935		
Account			
	5,145		5,145
Balance b/d	175	Balance b/d	70

#### 3. Life Members' Subscription

Often members of a club/society may pay a life members subscription, this should be recognised in the income and expenditure account over a defined period of time for

example 10 years. The residue should be shown in the Statement of Financial Position beneath the accumulated fund.

#### **Example**

The RGT Sports and Social Club received RWF12,000 in life members' subscriptions during the year. It is the accounting policy of the club to amortise life members' subscriptions to the income and expenditure account over 10 years.

In the income and expenditure account RWF1,200 is recognised as income. In the Statement of Financial Position RWF12,000 - RWF1,200 i.e. RWF10,800 is shown beneath the accumulated fund and described as the life members fund account.

#### 4. Special Events

It is usual to show the surplus/deficit arising on special events as a separate item of income/expenditure in the income and expenditure account.

#### **Example**

The RGT Sports and Social Club has supplied you with the following information regarding its competitions:

	RWF
Competition receipts	722
Competition prizes	311
Stock of competition prizes at the start of the year	40
Stock of competition prizes at the end of the year	48

#### **Solution**

The surplus on competitions to be shown in the income and expenditure account is as follows:

#### Income and Expenditure Account for the Year Ended ...

Surplus on competitions		RWF419
This is calculated as follows:	RWF	RWF
Competition receipts		722
Competition Prizes:		
Opening Inventory	40	
Purchases/Payments	311	
Closing Inventory	(48)	
		303
Surplus		419

#### 5. Investment Income

The investment income accruing for the year should be included in the income and expenditure account.

#### **Example**

The RGT Sports and Social Club has a building society bank deposit account. Interest is credited by the bank to the deposit account on 2 January and 2 July. On 2 July 20X8, RWF25 was credited; RWF27 was credited on 2 January 20X9 and RWF31 on 2 July 20X9. The club's year end is the 30 June 20X9.

#### **Solution**

The investment income to be included in the income and expenditure account for the year ended 30 June 20X9 is RWF27 + RWF31 i.e. RWF58. The amount received on 2 July 20X8 relates to the year ended 30 June 20X8.

#### C. EXPENDITURE

The main items of expenditure for clubs and societies are: rent, rates, light and heat, postage and stationery, depreciation of equipment, staff wages and a secretary's/treasurer's honorarium.

#### D. STATEMENT OF FINANCIAL POSITION

The Statement of Financial Position of a club/society follows the same format as commercial entities. However, the net assets are represented by an accumulated fund rather than capital.

#### E. QUESTION/SOLUTION

The treasurer of the OT Social & Sports Club has produced the following receipts and payments account for the year ended 30 June 20X1.

RECEIPTS	RWF	Payments	RWF
Balance at Bank 1/7/20X0	229	Bar purchases	2,642
Credit Union a/c 1/7/20X0	400	Rent	600
Members subscriptions	1,824	Rates	120
Entrance fees	160	Staff wages	840
Bar takings	3,175	Electricity & water	435
Competition receipts	412	Competition prizes	210
Interest received	35	Postage & stationery	320
		Credit Union a/c 30/6/X1	835
		Balance at bank 30/6/X1	233
	6,235		6,235

The assets of the club on 1 July 20X0 were furniture and equipment RWF3,200, prizes RWF50 and bar inventory RWF180. Bar suppliers were owed RWF290.

On 30 June 20X1 bar suppliers were owed RWF310; bar inventory amounted to RWF175 and prizes on hand had cost RWF30; subscriptions unpaid totalled RWF50.

During the year ended 30 June 20X1 subscriptions received included RWF35 in respect of the previous year and RWF20 in respect of the year beginning 1 July 20X1.

The Steward is to receive a bonus of 5% of the restaurant profits after deducting the bonus. Interest on the Credit Union account is credited on 2 January and 2 July each year.

On 2 July 20X0 RWF15 was credited; RWF20 was credited on 2 January 20X1 and RWF25 on 2 July 20X1.

Furniture and equipment should be depreciated by 10%.

The rent paid was for the year ending 31 December 20X1. The rent for 20X0 was RWF480.

#### **Requirement:**

- (a) A Restaurant trading account for the year ending 30 June 20X1.
- (b) An income and expenditure account for the year ending 30 June 20X1.
- (c) A Statement of Financial Position as at 30 June 20X1.

#### **Solution**

Postage & stationery

Depreciation (W6)

Surplus

·	RWF	RWF
Sales	10,11	3,175
Opening inventory	180	
Purchases (W1)	2,662	
	2,842	
Closing inventory	175	
Cost of Sales		2,667
Gross profit		508
Bonus		24
Profit		484

#### OT SOCIAL AND SPORTS CLUB

#### **Income and Expenditure Account for the year ended 30 June 20X1**

	RWF	RWF
Income		
Subscriptions (W2)		1,819
Financial Institution Interest (W3)		45
Entrance fees		160
Surplus on competitions (W4)		182
Restaurant profit		484
		2,690
Expenditure		
Rent (W5)	540	
Rates	120	
Staff wages	840	
Electricity & water	435	

320

320

2,575

115

|--|

	RWF	RWF
Non-Current Assets		
Furniture (3,200 – 320)		2,880
Current Assets		
Inventory: bar	175	
Prizes	30_	205
Prepayment: Rent		300
Subscription in arrears		50
Credit Union account		835
Interest due		25
Bank		233
		4,528
Current Liabilities		
Bar Creditors	310	
Subscriptions in advance	20	
Bonus due to Steward	24	354
		4,174
Accumulated fund: Balance 1/7/20X0		4,059
Surplus for year		115
-		4,174

## Workings 1.

## **Restaurant Trade Payables**

Bank Balance c/d	RWF 2,642 310	Balance b/d Purchases	RWF 290 2,662
	2,952		2,952

2.

## Subscriptions

	RWF		RWF
Balance b/d	35	Cash	1,824
Income and Expenditure	1,819	Balance c/d	50
Balance c/d	20		
	1,874		1,874

## **Statement of Opening Accumulated Fund**

				RWF
	Bank			229
	Credit Union			400
	Rent			240
	Furniture			3,200
	Bar inventory			180
	Interest due			15
	Prizes			50
	Subs. in arrears			35
				4,349
	Owing			290
				4,059
3.	Credit Union Interest: $RWF20 + 25 = RWF45$			
4.	Surplus on Competitions			
				RWF
	Competition Receipts			412
	Competition Prizes			
	Opening Inventory		50	
	Purchases		21	
			0	
			26	
			0	
	Closing Inventory		30	
			<u> </u>	230
	Surplus on Competitions			182
5.	Rent			
•	Tont			RWF
	Prepaid at start of Year RWF480 x 6/12	=		240
	Paid for Year			600
	- 11-11-2-2-2-2-2-2-2-2-2-2-2-2-2-2-2-2-			840
	Prepaid at end of Year RWF600 x 6/12	=		300
	1			540
6.	Depreciation			
	Furniture and Equipment			RWF3,200
	Depreciation at 10%			RWF320

# **Study Unit 23**

# IAS 7 – Cash Flow Statements

1AS / – Cash Flow Statements		
Con	tents	
Α.	Objective	
В.	Operating Activities	
C.	Investing Activities	
D.	Financing Activities	
Е.	Reporting Cash Flows from Operating Activities	
F.	Worked Examples	
G.	Disposal of a Tangible Fixed Asset	
Н.	Taxation	
I.	Dividends	
J.	Worked Example	

### A. OBJECTIVE

The objective of IAS 7 is to require an entity to provide information about the historical changes in cash and cash equivalents by means of a cash flow statement. Cash flows are classified into:

- Operating Activities
- Investing Activities
- Financing Activities

Cash equivalents are short term highly liquid investments that are readily convertible to known amounts of cash and which are subject to an insignificant risk of changes in value.

### **B.** OPERATING ACTIVITIES

The cash flow from operating activities is a key indicator of the extent to which the operations of the entity has generated cash to:

- Repay loans
- Maintain the operating capability
- Pay dividends
- Make new investments

Without using external sources of finance.

### **Examples of Cash Flows from Operating Activities**

- (a) Cash receipts from sale of goods and the rendering of services.
- (b) Cash payments to suppliers.
- (c) Cash payments to employees.
- (d) Cash payments/refunds of income tax.

### C. INVESTING ACTIVITIES

It is important to disclose the cash flows from investing activities because these represent the extent to which expenditures have been made for resources intended to generate future income and cash flows.

### **Examples of Cash Flows from Investing Activities**

- (a) Cash payments to acquire property, plant and equipment and intangibles.
- (b) Cash receipts from sales of property, plant and equipment and intangibles.
- (c) Cash payments to acquire an investment in shares or loans in other entities.

- (d) Cash receipts from sale of investments
- (e) Cash advances and loans made to other parties (non-financial institutions)
- (f) Cash receipts from the repayment of advances and loans made to other parties (again non-financial institutions)

### D. FINANCING ACTIVITIES

The disclosure of cash flows arising from financing activities is useful in predicting claims on future cash flows by providers of capital.

### **Examples of Cash Flows from Financing Activities**

- (a) Cash proceeds from issuing shares.
- (b) Cash payments to owners to buy back shares.
- (c) Cash proceeds from issuing debentures and loans.
- (d) Cash repayments of amounts borrowed.

### E. REPORTING CASH FLOWS FROM OPERATING ACTIVITIES

The reporting of cash flows from operating activities can be either by:

(a) The **Direct Method**, whereby major classes of gross cash receipts and gross cash payments and cash receipts from customers, and cash payments to suppliers are disclosed

OR

(b) The **Indirect Method**, whereby profit or loss is adjusted for the effects of transactions of a non-cash nature and the accrual or deferral of past or future operating cash receipts or payments e.g. profit adjusted for depreciation and any increase in trade payables and accruals.

The standard encourages the use of the direct method as it provides information which may be useful in estimating future cash flows.

### **Interest and Dividends**

Cash flows from interest and dividends received and paid should each be disclosed separately. IAS 7 does not specify the classification of these under operating, investing or financing activities. However, each should be classified in a consistent manner.

### **Taxes on Income**

Cash flows from taxes on income should be separately disclosed and classified under operating activities unless they can be specifically identified with financing and investing activities.

# **Indirect Method Cash Flow Statement**

Cash Flow from Operating Activities Profit before taxation	RWFm 3,450	RWFm
Adjustments for: Depreciation	470	
Investment Income	(400)	
Interest Expense	350	
1	3,870	
Increase in Trade Receivables	(600)	
Increase in Inventory	(1,120)	
Increase in Trade Payables	400_	
Cash Generated from Operations	2,550	
Interest Paid	(270)	
Income Tax Paid	(900)	
Net Cash from Operating Activities		1,380
Cook Flow from Investing Astinities		
Cash Flow from Investing Activities Purchase of Property, Plant and Equipment	(900)	
Proceeds from Sale of Plant and Equipment	(900)	
Interest Received	200	
Dividends Received	200	
Net Cash Used in Investing Activities		(480)
The Cash Osea in investing Neuvilles		(100)
<b>Cash Flow from Financing Activities</b>		
Proceeds from Issue of Shares	250	
Proceeds from Long Term Borrowing	160	
Dividend Paid	(1,200)	
Net Cash Used in Financing Activities		(790)
Net Increase in Cash and Cash Equivalents		110
Cash and Cash Equivalents at Start of Year		120
Cash and Cash Equivalents at End of Year		230
•		
<b>Direct Method Cash Flow Statement</b>		
Cash Flow from Financing Activities Cash Received from Customers Cash Paid to Suppliers and Employees Cash Generated from Operations	RWFm 30,150 (27,600) 2,550	RWFm
Interest Paid	(270)	
Income Taxes Paid	(900)	
Net Cash Flow Operating Activities		1,380

The remainder of the cash flow statement is the same as the indirect method.

### F. **WORKED EXAMPLES**

A cash flow statement essentially links together the opening Statement of Financial Position, the Statement of Comprehensive Income and the closing Statement of Financial Position.

### Example 1

Net increase in Cash

Z Ltd's opening Statement of Financial Position had cash of RWF60,000 and ordinary shares of RWF60,000. Its trading activities for the year ended 31 December 20X4 are as follows:

	RWF	RWF
Cash Sales		100,000
Cash Purchases	70,000	
Closing Inventory	Nil_	
Cost of Sales		(70,000)
Gross Profit		30,000
Cash Expenses		(12,000)
Profit		18,000
		<u> </u>
The Statement of Financial Positions at the year end a below:	and at the start of the y	ear are set out
	Year End	Start
	RWF'000	RWF'000
Non-Current Assets	Nil	Nil
Cash (60 + 18)	78	60
Cush (00 + 10)	78	60
Shareholders' Equity	70	
Ordinary Shares	60	60
Retained Earnings	18	00
Retained Lainings	78	
		60
CASH FLOW STATEMENT - IN	NDIRECT METHOD	)
		RWF
Profit		18,000
Adjusted for depreciation and changes in inventory et	c.	Nil
Net cash from operating activities		18,000
Net increase in cash		18,000
Cash at Start of Year		60,000
Cash at End of Year		78,000
Cash Flow Statement - Direct Method		
		RWF
Cash received from customers		100,000
Cash paid to suppliers		(70,000)
Cash paid to employers and other cash payments		(12,000)
Net Cash from operating activities		18,000
N . ' C 1		10,000

18,000

Cash at Start of Year	60,000
Cash at End of Year	78,000

### Example 2

In the year ended 31 December 20X3, Z Ltd borrowed RWF40,000 on a long-term basis. It bought equipment for RWF20,000. Its trading activities for the year ended 31 December 20X3 are as follows:

		RWF
	RWF	
Cash sales		130,000
Cash purchases	90,00	
•	0	
Closing Inventory	Nil	
Cost of sales		(90,000)
Gross profit		40,000
Cash expenses		(14,000)
Depreciation		(5,000)
		21,000
Interest paid		2,000
Profit before Taxation		19,000

The opening and closing Statement of Financial Positions are set out below:-

The opening and closing Statement of Thiancial Losition	ons are set out below.	
	Statement of Financial	
	Position	
	Year End	Start
	RWF	RWF
	'000	,000
Non-Current Assets $(20-5)$	15	Nil
Cash*	122	78
	137	78
Liabilities	<del></del>	
Loan	40	_
	40	
Shareholders' Equity		
Ordinary Shares	60	60
Retained Earnings	37	18
	97	78
Total Liabilities and Equity	137	78
	DWE	
	RWF	
*Cook at atom	'000	
*Cash at start	78	
Cash sales	130	
Cash purchases	(90)	
Cash expenses	(14)	
Loan	40	

Interest Paid Non-Current Asset	(2) (20) 122	
Cash Flow Statement – Indirect Method		
Cash Flows from Operating Activities Profit before Taxation Adjustments for: Depreciation Interest Expense	RWF 19,000 5,000 2,000	RWF
Cash Generated from Operations Interest Paid	26,000 (2,000)	24,000
Net Cash from Operating Activities		24,000
Cash Flows from Investing Activities Purchase of Equipment Net Cash used in Investing Activities	(20,000)	(20,000)
Cash Flows from Financing Activities Proceeds from Loan	40,00	
Net Cash from Financing Activities		40,000
Net Increase in Cash Cash and Cash equivalents at Start of Year Cash and cash equivalents at End of Year		44,000 78,000 122,000
Cash Flow Statement - Direct Method		DWE?
		RWF' 000
Cash Received from Customers Cash Paid to Suppliers Cash Paid to Employees and Other Cash Payments		130 (90) (14)
Interest Paid Net Cash Inflow from Operating Activities		(2) 24

Investing and Financing Activities as above.

# Example 3 In the year ended 31 December 20X3 Z Ltd had the following trading activities:

	RWF'000	RWF'000
Sales		175
Opening Inventory	Nil	
Purchases	116	
Closing Inventory	(25)_	
Cost of Sales		(91)
Gross Profit		84
Cash Expenses		(22)
Depreciation		(5)
Operating Profit		57
Interest Paid		(4)
Profit before Taxation		53
Income Tax Paid		(14)
Profit after Taxation		39

The opening and closing Statement of Financial Positions are as follows:

The opening and crossing statement of I maneral I ostitons are as	Statement of	
	Positi	
	Year End	Start
	RWF'	RWF
	000	'000
Non-Current Assets	10	15
Inventory	25	-
Receivables	18	-
Bank*	139	122
	182	122
Total Assets	192	137
Liabilities		
Trade Payables	16	_
Tax Payable	_	_
	16	
Loan	40	40
Total Liabilities	56	40
Shareholders' Equity		
Ordinary Shares	60	60
Retained Earnings	76	37
Total Shareholders' Equity	136	97
Total Liabilities and Shareholders' Equity	192	137
1, 7	<del></del>	
*Bank at Start	122	
Received from Customers (175 – 18)	157	
Paid to Suppliers (116 – 16)	(100)	
Cash Expenses	(22)	
Interest Paid	(4)	
Tax Paid	(14)	
1 ax 1 alu	139	
	139	

Cash Flow Statement – Indirect Metl	hod	
Cash Flows from Operating Activities	RWF	RWF
	'000	'000
Profit before Taxation	53	
Adjustments for:	~	
Depreciation	5	
Interest Expense	62	
Increase in Inventory	(25)	
Increase in Trade Receivables	(18)	
Increase in Trade Payables	16	
Cash Generated from Operations		35
Interest Paid		(4)
Income Tax Paid		(14)
Net Cash from Operating Activities		17
<b>Cash Flows from Investing Activities</b>		-
Cash Flows from Financing Activities		-
Net Increase in Cash		17
Cash at Start of Year		122
Cash at End of Year		139
Cash Flow Statement – Direct Meth		
Cash Flows from Operating Activities	RWF	RWF
C + D + C + C + (175 + 10)	'000	'000
Cash Receipts from Customers (175 – 18)	157	
Cash Paid to Suppliers (116 – 16) Cash Paid to Employees and Other Cash Payments	(100) (22)	
Interest Paid	(4)	
Income Tax Paid	(14)	
Net Cash from Operating Activities		17
Example 4		
In the year ended 31 <sup>st</sup> December 20X4 Z Ltd had the following to	rading activities:	
in the year ended of 2 econics of 2011. — 200 min the form wing the	RWF'000	RWF'000
Sales		220
Opening Inventory	25	
Purchases	127	
Closing Inventory	(34)	
Cost of Sales		(118)
Gross Profit		102
Cash Expenses		(28)
Depreciation Operation Profit		(5)
Operating Profit Interest Expense		69 (4)
Profit before Taxation		(4) 65
Income Tax		(22)
moomo rua		(22)

Profit after Taxation		43
Dividend Paid		(10)
Retained for Year		33
The opening and closing Statement of Financial Positions are a	s follows:	
r - 2		of Financial
		sition
	Year End	Start
	RWF'000	RWF'000
Non-Current Assets	5	10
	34	25
Inventory		
Trade Receivable	23	18
Bank	186	153
	243	196
Total Assets	258	206
Liabilities		
Trade Payables	25	16
Interest Accrued	2	-
Income Tax Payable	22	14
,	49	30
Loan	30	40
Total Liabilities	79	70
Shareholders' Equity		70
Ordinary Shares	60	60
	109	76
Retained Earnings		
TO A 1 1 1 1 1 1 1 1 1 1 1 1 1 1 1 1 1 1	169	136
Total Liabilities and Shareholders' Equity		206
CASH FLOW STATEMENT – INDIRECT METHOD	DILIE	DIFF
Cash Flows from Operating Activities	RWF'000	RWF'000
Profit before Taxation	65	
Adjustments for:		
Depreciation	5	
Interest Expense	4	
	74	
Increase in Inventory	(9)	
Increase in Trade Receivable	(5)	
Increase in Trade Payable	9	
Cash Generated from Operations	69	
Interest Paid (4 – 2)	(2)	
Income Tax Paid	(14)	
Net Cash from Operating Activities		53
The Cash from Operating Frontines		33

# **Cash Flow from Investing Activities**

### **Cash Flow from Financing Activities**

Loan Repaid	(10)	
Dividend Paid	(10)	
Net Cash Used in financing Activities		(20)
Net Increase in Cash		33
Cash and Cash Equivalents at Start of Year		153
Cash and Cash Equivalents at End of Year		186

### G. DISPOSAL OF A TANGIBLE NET ASSET

The disposal of a tangible net asset has two implications for a cash flow statement:

(i) Adjust the profit before taxation for any profit or loss on disposal, if a loss, add to profit before taxation and if a profit deduct from profit before taxation

### and

(ii) The sale proceeds will be included under the heading "investing activities".

### Example

		Yr 1	Yr 2
		RWF'000	RWF'000
Plant	- cost	1,000	800
	- depreciation	400	480

During the year plant costing RWF200,000 which had been depreciated by RWF120,000 was sold for RWF90,000.

The depreciation charge and profit/loss on disposal can be ascertained using 'T' accounts:

Plant – Depreciation

rant – Depreciation			
	RWF000		RWF000
		Balances b/f	400
Disposal	120	Statement of Comprehensive	200
		Income (bal. Figure)	
Balance c/f	480		
	600		600
		1	

### PLANT – DISPOSAL

	RWF000		RWF000
Plant – cost	200	Plant – depreciation	120
Profit on disposal (bal.	10	Bank	90
figure)	210		210

Cash Flow Statement (Extracts)

**Cash Flows from Operating Activities** 

RWF '000

Profit before Taxation	X
Adjustments for:	
Depreciation	200
Profit on Disposal of Plant	(10)
Cash Flow from Investing Activities	
Proceeds from Sale of Plant	90

### H. TAXATION

The taxation paid figure in the cash flow statement is calculated as follows:

	Taxatio	n Account	
	RWF000		RWF000
Balance b/d	135	Balance b/d	120
∴Bank tax paid	120	Statement of Comprehensive Income	135
	255		255

### I. DIVIDENDS

The dividends paid figure in the cash flow statement is calculated in a similar fashion to the taxation paid:

Dividend Account			
	RWF000		RWF000
Balance c/d	100	Balance b/d	80
∴Bank Dividend paid	80	Statement of Comprehensive Income	100
	180		180

### J. WORKED EXAMPLE

The financial statements of E Ltd are set out below:

# E Ltd Statement of Comprehensive Income For The Year Ended 31 December Year 2

	RWF000
Sales	2,553
Cost of sales	1,814_
Gross profit	739
Distribution costs	125
Administrative expenses	264
Operating profit	350
Interest received	25
Interest paid	75

Profit before taxation	300
Taxation	140
Profit after taxation	160
Dividends	100
Retained profit for the year	60

# **Statement of Financial Positions As At 31 December**

	<b>Yr 2</b> RWF000	<b>Yr 1</b> RWF000
Non-Current Assets		
Tangible	380	305
Intangible	250	200
Investments	-	25
	630	530
<u>Current Assets</u>		
Inventory	150	102
Trade receivables	390	315
Investments	50	-
Cash in hand	2	1
	592	418
Total Assets	1222	948
Shareholders' Equity		
Share Capital	200	150
Share Premium	160	150
Retained Earnings	260_	200_
	620	500
Non-Current Liabilities	100_	
	520	500
<u>Current Liabilities</u>		
Trade Payables	127	119
Bank Overdraft	85	89
Income Tax Payable	190	160
Dividend Payable	100	80
Total Liabilities and Shareholders' Equity	1,222	948

Notes:

(1)

	RWF <b>000</b>	RWF <b>000</b>
Cost	720	595
Depreciation	340	290
Net book value	380	305

- (4) 50,000 ordinary RWF1 shares were issued at a premium of RWF0.2 per share during Yr 2.
- (5) The current asset investments are readily disposable.

### Required:

Prepare a cash flow statement for the year ended 31 December Yr 2 using the indirect method to comply with the provisions of IAS 7 Cash Flow Statements.

### E Ltd Cash Flow Statement for the Year Ended 31 December Year 2

Cash Flows from Operating Activities	RWF '000	RWF' 000
Profit before Taxation	300	
Adjustments for:		
Interest Paid	75	
Interest Received	(25)	
Depreciation	90	
Profit on Disposal of Investment	(5)	
Loss on Disposal	13	
	448	
Increase in Inventory	(48)	
Increase in Trade Receivables	(75)	
Increase in Trade Payables	8	
Cash Generated from Operations	333	
Interest Paid	(75)	
Income Tax Paid	(110)	
Net Cash from Operating Activities		148
Cash Flows from Investing Activities		
Payments for Tangible Non-Current Assets	(210)	
Payments for Intangible Assets	(50)	
Proceeds from Disposal of Tangibles	32	
Proceeds from Disposal of Investments	30	
Interest Received	25	
Net Cash Used in Investing Activities		(173)
Cash Flows from Financing Activities		
Proceeds from Issue of Shares	60	
Proceeds from Long-Term Loan	100	
Dividend Paid	(80)	
Net Cash from Financing Activities		80
Net Increase for Cash and Cash Equivalents		55

Cash and Cash Equivalents at Start of Year (89 – 1) Cash and Cash Equivalents at End of Year		(88)
Cash and Cash Equivalents at End of Year Investments	50	

Investments 50
Cash 2
Bank Overdraft (85)
(33)

# Workings

1.

# **Non-Current Assets**

	RWF'000		RWF'000
Opening	595	Closing	720
Additions	210	Disposal	85
	805		805

# **Accumulated Depreciation**

Closing 340 Opening Disposal 40 Depreciation	RWF'000 290 90 380
--	-----------------------------

# Disposal

	RWF'000		RWF'000
Cost	85	Accumulated Depreciation	40
		Bank	32
		Loss	13
	85		85

2.

In	CO	me	T	'ax

Closing Bank	RWF'000 190 110	Opening Statement of Comprehensive	RWF'000 160 140
Бапк	110	Statement of Comprehensive	140
		Income	
	300		300

3.

# Dividends

	RWF'000		RWF'000
Closing	100	Opening	80
Bank	80	Statement of Comprehensive	100
		Income	
	180		180

# **Study Unit 24**

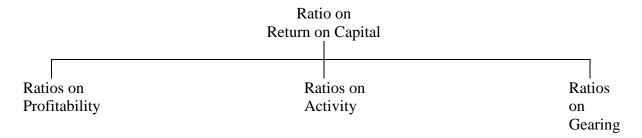
# **Ratio Analysis and Interpretation of Financial Statements**

Con	tents
A.	General
В.	Ratios on Return on Capital
C.	Ratios of Profitability
D.	Ratios of Activity
Е.	Ratios of Liquidity
F.	Ratios of Gearing (Leverage)
G.	Limitations of Ratio Analysis
Н.	Summary
I.	Checklist

### A. GENERAL

Accounting ratios provide a useful basis on which to review a company's performance from its accounts. The essence of the approach is to measure company performance by a criterion, which takes account of the profit generated by the company, and the resources utilised to generate that profit. This criterion is called return on capital which is referred to as the primary ratio. In essence, it is the return, which the shareholders earn for every RWF1 invested by them in the company for the time being. The ratio is compared from one period to the next. In order to establish the reasons for changes in the ratio i.e. improvement or deterioration in return on capital, the ratio is broken down into its component elements. The component elements are also ratios and are referred to as secondary ratios.

The relationship between the primary ratio, return on capital, and the secondary ratios of which it is composed can be seen from the following ratio pyramid.



The mathematical relationship can be simply expressed as can be seen from the following:

	<u>Profitability</u> x	K	Activity	х _	Gearing	<u> </u>
Profit	Sales		Total A	ssets		Capital
	V -	v			v	Employed
Sales	Total	- х	Capi	tal	— х —	Shareholders'
	Assets		Emplo	yed		Funds

A movement in any one of these four components will affect the return on shareholders' funds. A fall in any one of the ratios will yield a lower return on shareholders' funds. Correspondingly if any one of the ratios increases, there will be an increase in return to the shareholders.

In addition to the categories of ratios referred to above, there are also ratios of liquidity which are used to gauge the solvency of the enterprise. Ratios, therefore, come under the following headings:

- Ratios of Return on Capital
- Ratios of Profitability
- Ratios of Activity
- Ratios of Gearing
- Ratios of Liquidity

### **B. RATIOS ON RETURN ON CAPITAL**

The ratio that the shareholders are concerned with is: -

Net Profit Before
Taxation
Average Shareholders'
Funds

Average shareholders' funds would be the average amounts of the shareholders' funds during the year, usually a simple average of the amounts shown by the opening and closing Statement of Financial Positions. This is the return to the shareholders, which is derived by the business.

Another way of measuring return on capital is: -

Net Profit Before Interest and
Taxation
Average Capital Employed

Average capital employed is again the average of the opening and the closing Statement of Financial Positions figures for capital employed. Capital employed, however, includes both shareholders' funds and long-term liabilities. This ratio shows the average return generated by the company on all long term capital used by it. As such, it is of less significance to the shareholder. It is useful to management in assessing the overall performance of the company in utilising all of its long-term capital.

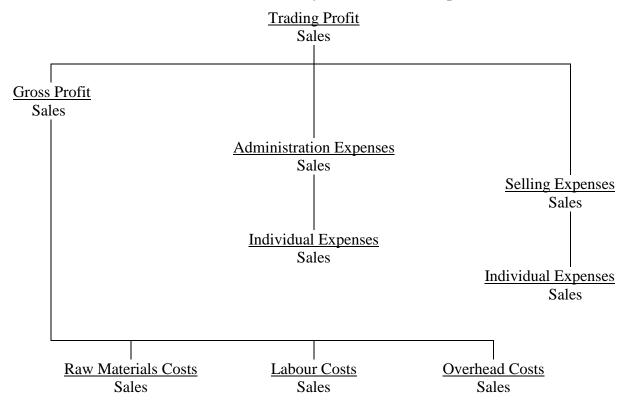
### C. RATIOS ON PROFITABILITY

These ratios measure the profitability of the company's sales. They state the average amount of profit or the amount of specific expenses included per RWF1 of sales by the company. The following are the ratios commonly computed and their interrelationship.

### Ratios of Profitability - commonly computed

- (a) Cost of goods sold to Sales (**Key ratio**)
- (b) Net profit to Sales (**Key ratio**)
- (c) Production materials to Sales
- (d) Direct Labour to Sales
- (e) Overhead costs to Sales

### **Ratios of Profitability - Inter-relationship**



### **Gross Profit to Sales**

This ratio is invariable expressed as a percentage. It reveals the gross profit as a percentage of the sales value. The figure obtained should be uniform for all firms in the same industry whether they are the largest or the smallest.

Any significant deviation or change in the ratio may be due to:

- (i) Manipulation of Inventory, purchase or sales figures
- (ii) Changes in price policy
- (iii) Changes in the purchases or sales mix
- (iv) Changes in the cost of raw materials without a corresponding change in sales prices

Businesses with a faster Inventory turnover usually have a low gross profit margin e.g. a supermarket. On the other hand the lower the Inventory turnover the higher the gross profit margin e.g. a furniture retailer.

### **Net Profit to Sales**

The profit margin indicates the extent to which the business is protected against potential losses arising from increased costs or falling prices.

A low ratio indicates that a firm's selling prices are too low or that its costs are too high or both. However, the ratio may be lowered by a high charge for depreciation on Non-Current Assets and raised by a low charge for depreciation.

### **Profit Margin on Sales**

Profit Before Interest and Taxation
Sales

### **Production Materials to Sales**

Production Materials Costs

Sales

### **Direct Labour to Sales**

Direct Labour

Sales

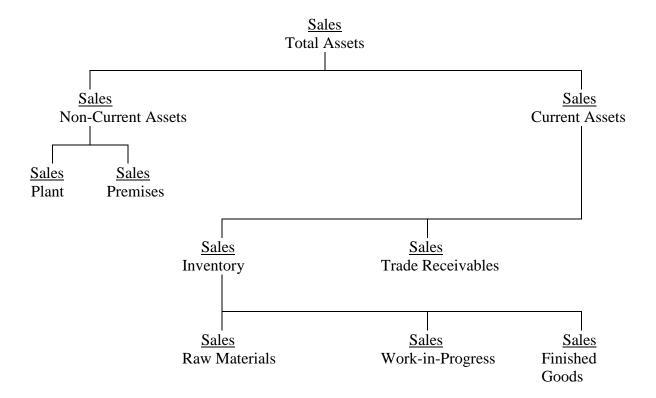
Other ratios, which may prove useful in the analysis of Operating Statements, include administration/sales, showing the percentage of administrative costs to sales; selling and distribution costs/sales showing the percentage of sales costs to sales. Care should be taken with the latter ratio, as high selling and distributive costs may be incurred in a new product launch.

Questions prompted by the use of Profitability Ratios:

- (a) Manipulation of Inventories, purchases and sales figures
- (b) Changes in product mix
- (c) Changes in pricing policy
- (d) Changes in costs of raw materials
- (e) The velocity of Inventory turnover
- (f) The incidence of costs including depreciation in earning profits
- (g) The margin of safety
- (h) The proportions of materials, direct labour, administrative cost to sales

### D. RATIOS OF ACTIVITY

Ratios of activity measure the extent of use made of the assets of the company measured in terms of turnover generated per RWF1 of asset used. Turnover is related to total assets and to each category of asset individually to establish by comparison from year to year if the efficiency of usage of any asset is declining. The following is the inter-relationship between the ratios: -



The following should be noted about the individual ratios.

### **Sales/Non-Current Assets**

This ratio is not of great value because the numerator and denominator are very often not comparable.

Non-Current assets are stated at their cost, perhaps many years prior to the Statement of Financial Position date. Sales, however, are valued at prices prevailing in the current year and hence the two values are incomparable. Furthermore, non-Current assets will decline in value due to depreciation without any reduction in the capacity of the plant and equipment. However, the reduction in value of the denominator increases the ratio and gives a false impression of higher utilisation of non-current assets. For this reason, a ratio-measured in terms of tonnage produced per unit of plant capacity tends to be more meaningful than the sales to non-current assets ratio.

### Sales/Inventory

There are three main ways of presenting the relationship of sales to Inventories

This relationship expresses the frequency with which the average level of inventory investment was 'recouped' or 'turned over' through operations. Presumably, the higher the turnover, the better the performance by the firm, for it has managed to operate with a relatively small average commitment of funds. This, in turn, may indicate that the inventory

must be relatively 'current' and useful, and contains little unusable inventory. On the other hand, a high turnover could mean Inventory shortages and incomplete satisfaction of customer desires. The final judgement will depend upon the industry, company and the method of valuing inventory and any observable trends.

The ratio is a cruder standard for the same purposes as (a). The most important shortcoming is in the use of the ending inventory figure, which may not be representative of the level of inventory throughout the year. Furthermore, the investment in inventory corresponds in terms of value to the cost of goods sold, whereas sales contain the mark-up for other costs and profit over and above the recorded cost of the goods as carried in inventory. Thus, the relationship is not entirely that of comparable figures. Finally, comparability between companies may be impaired through differences in the gross margin taken on sales, which is more adequately represented by cost of goods sold.

The Sales/Inventory ratio can also be broken down into:-

- (a) Sales/Raw Materials Inventories
- (b) Sales/Work-in-Progress
- (c) Sales/Finished Goods Inventory

### **Sales/Trade Receivables**

The result is expressed in terms of "days' sales represented by Trade Receivables" or, more commonly, as the "collection period". This measure can be compared to the credit terms granted to customers in the industry in question and a major deviation from this norm toward slower collections will be a warning signal, especially if there is a trend over a number of periods. The promptness with which accounts are collected is an indicator of the managerial effectiveness of the credit department, as well as a reflection of the quality of the Trade Receivables. Extremely close adherence to credit terms could, on the other hand, mean that the credit policies of the company are unduly strict and profits from sales to somewhat slower customers are being lost. The ratio can be computed as follows:

As pointed out before, the collection period is a rough measure of the overall quality of the Trade Receivables and of the credit policies of a business, but is subject to distortion, especially if sales fluctuate widely in a given period. Also, a business selling both for cash and on account presents a problem, since a separation of credit sales must be made. For a more exact picture, a detailed "ageing" of Trade Receivables can be prepared, through a classification of accounts into groups by dates of sale, in monthly or other relevant time intervals (depending on the credit terms) to see which portion is current and which is overdue. A ratio analysis of overdue accounts in proportion to outstanding accounts from

selected or all periods can then be made. This information is not always available to the outsider, however.

# E. RATIOS OF LEVERAGE/GEARING

These ratios measure the extent to which the company has managed to finance its assets from sources of finance other than the shareholders and in particular from:

**Total Assets** 

(i) Trade Payables

And

(ii) Long term loan capital

The inter-relationship between the ratios can be seen to be as follows: -



Capital employed is the total long-term finance of the business from shareholders and by way of loan capital. If total assets exceed capital employed, Trade Payables must finance them. A measure of the extent of the financing by Trade Payables is got from the total assets to Capital Employed ratio. It should be remembered that this form of finance is free since no interest would normally be paid to Trade Payables on their outstanding balances (as would be paid on Loan Capital finance).

This ratio of capital employed to shareholders funds indicates the proportion of the long-term capital of the business provided by shareholders.

Another important ratio of gearing is the average period of credit received from Trade Payables.

### **Average Period of Credit Received**

Trade Payables	
Credit	– x 365
Purchases	Days

From the point of view of the creditor of a business, as well as the financial analyst, it is often desirable to apply a test to Trade Payables similar to the one for Trade Receivables. The basis of this measure is a comparison of the creditor balance with the purchases for the period. Again, a detailed ageing of the accounts would yield the most exact picture of the way in which the business handles its obligations to Trade Payables, that is, how promptly its bills are paid. In the absence of such data, the rougher measure must suffice. This ratio can be compared to the credit terms extended by the suppliers of the business to see if any abuses of these terms are made, and trends may be significant.

However, this ratio is seldom available to outsiders, since the amount of purchases are not commonly made public. In the case of a manufacturing firm, purchases may be approximated by taking the material cost from the Manufacturing Account, if available and adjusting for the change in the raw materials content of Inventories. Lacking such detail, some analysts take cost of goods sold, if available, and adjust for the change in Inventories. The latter measure is a very crude approximation, since usually cost of goods sold contains many cash charges, such as labour, repairs and so forth. It can be used without difficulty in the case of a wholesales or retailer, however. Another difficulty lies in the fact that Trade Payables often include debts incurred for purposes other than raw material purchases and such debts may vary greatly from time to time. Consequently, the ratio, if obtained, is usually less reliable than the Trade Receivables measure.

Finally, the remaining gearing ratio to be considered is the coverage of fixed interest charges. This ratio tells the number of times by which profit before interest would have to fall before the company is unable to pay its interest on loan capital. It is computed as follows:

Profit Before
Interest
Total Interest
Payable

# F. RATIOS OF LIQUIDITY

There are two key ratios of liquidity:

- (i) The Current Ratio
- (ii) The Acid Test Ratio

### **The Current Ratio**

Current Assets
Current Liabilities

The current ratio is one of the most commonly used indices of financial strength, although it is a rather crude measure. The basic question underlying this ratio is the ability of the business to meet its current obligations with a margin of safety to allow for a possible shrinkage of value in its various current assets, such as Inventories and Trade Receivables. This test, applied at a single point in time, implies a liquidation approach rather than a

judgement on the going concern, for it does not explicitly take into account the revolving nature of current assets and current liabilities.

The general impression regarding this measure is that the higher the ratio the better. In fact, there are many instances where financial managers try to improve the current ratio of periodic Statement of Financial Positions by paying off with cash as many of their current obligations as possible on the day prior to the Statement of Financial Position date. If the company has a current ratio of better than 1:1, this process will raise the current ratio, since the same amount will be deducted from both sides of the ratio. The process will worsen the picture if the ratio is less than 1:1. From the point of view of the Trade Payables, this may be true. From the standpoint of prudent management, there may be serious doubts about the wisdom of an excessive build-up, especially of redundant cash lying idle, or worse, a build-up of Inventories out of proportion to the needs of the business. Another distorting factor is the seasonal character of some businesses, which can be reflected to a great extent in a fluctuating current ratio. In the interpretation of this ratio thought should, therefore, be given to the components (for example, cash, Trade Receivables, Inventories, Trade Payables, and so forth) forming the ratio, the character of the business and the industry, as well as future expectations.

A general popular rule of thumb for the current ratio is considered to be a 2:1 relationship. Used without caution and discrimination, however, such a vague overall standard is rather dangerous. A 2:1 current ratio or even a 10:1 current ratio does not of itself guarantee reserve strength to meet current obligations, or the ability to turn current assets (especially Inventories) into cash as needed liquidity. Much depends on the quality and character of the current assets. Furthermore, the type of industry involved plays a major role in the need for more or less current financial strength and liquidity. For instance, a public utility with a preponderance of Non-Current Assets and a steady cash flow faces a need for current payment much different from those of wholesalers whose primary investment is in Inventory and Trade Receivables subject to changes in value. A manufacturer has financial problems different from those of a rental store, because of differences in the character of investments and operations.

A figure related to the current ratio is the item "net current assets" or "net working capital". This is simply the difference between current assets and current liabilities. The analyst (especially the credit analyst) looks upon this figure, and its movements over several periods, as an indicator of reserve strength to weather adversities. Bank loans are often tied to a minimum requirement for working capital (i.e. restrictive covenants).

### The Liquidity Ratio or "Acid Test"

Trade Receivables, Cash, Marketable Securities	Current Assets – Closing Inventory
Current Liabilities	Current Liabilities

This ratio arises from the same basic desire to measure a business' ability to meet its current obligations through the use of its current assets as does the current ratio. It is, however, a far more severe test since it is an attempt is eliminate some of the disadvantages of the current

ratio by concentrating on strictly liquid assets whose value is fairly certain. By excluding investors from consideration, the questions asked in fact become: "If the business were to stop selling today, what are its chances for paying off its current obligations with the readily convertible funds on hand?" The acid test thus again backs away from the assumption of a going concern, by not considering future funds flows of the business.

A rule of thumb of 1:1 is commonly applied here with a little more justification, since a preselection of presumable liquid assets has been made. A result far below 1:1 can be a warning signal, but a blind application of this rule should be avoided.

### G. LIMITATIONS OF RATIO ANALYSIS

There are a number of points, which should be borne in mind when using ratio analyses in interpreting accounting information.

- (i) The source information on which ratios are based is usually the final accounts of a business comprising of the Statement of Comprehensive Income and the Statement of Financial Position of the concern in question. The Statement of Financial Position is a position of the firm at a specific point in time. If the Statement of Financial Position has been drawn up one month earlier or later it would perhaps have shown a completely different picture especially the Current Asset/Current Liability situation. The Statement of Financial Position is a static piece of accounting information and therefore any ratio based wholly or partly on Statement of Financial Position figures must suffer from the same defect. In addition seasonal variations must also be considered.
- (ii) The revenue accounts of a business i.e. the Statement of Comprehensive Income show a cumulative or dynamic situation. In other words, the underlying trends of the concern would be equally well shown by revenue accounts drawn up for periods of less than one year bearing in mind seasonal variation. Therefore, more reliability may be placed on those ratios computed wholly from revenue account figures.
- (iii) A ratio by itself may be almost worthless, a standard will, therefore, have to be established, this may be found either from a firm at a similar stage of development in the same industry, or from previous years accounts of the same firm. As sources of information, these have their limitations as they are based on published accounts.
- (iv) Ratio analysis does not provide the answers to business problems. It is a tool, which enables the financial manager or investigator to ask the right questions.

### H. SUMMARY

The prime objectives of analysis and interpretation of accounting information is to ascertain:

- (i) The operating performance of the firm in terms of how well the business is utilising its assets
- (ii) Whether there is excessive investment in Non-Current Assets
- (iii) If the business is adequately financed

- (iv) The Inventories position of the firm and find out if it carries excessive or obsolete Inventories
- (v) The liquidity position of the concern
- (vi) Whether its profit margin are in line with comparable businesses

In other words, the objective of ratio analysis is to discover the reality behind the situation.

### I. CHECKLIST

### Introduction

The purpose of this checklist is to illustrate in a logical sequence the main points, which should be highlighted when analysing and interpreting financial information. It may be used in a general situation where an overall analysis is required or in a specialised situation where only particular information is needed by making reference to specific sections.

### **SECTION 1**

### Liquidity

### (i) Current Ratio

The ability of the firm to meet its current obligations.

1.5 to 1 leaves a reasonable margin: greater than 2 indicate idle assets.

Less than 1 indicates inability to satisfy current obligation out of current assets.

### (ii) Liquidity Ratio

1 to 1.1 is ideal

Compare with Current ratio to show incidence of Inventory as a current asset.

General - Large Trade Receivables/Trade Payables, little cash or large overdraft may indicate **overtrading**.

Overtrading - A firm is said to be 'overtrading' when it conducts a volume of trade far in excess of that justified by the proprietors "own funds", so that the substantial circulating assets needed to support the high level of trade are unduly dependent on outside finance.

### (iii) Trade Receivables Ratio

- (a) The question of Credit Control
- (b) Incidence of Bad Debts
- (c) Suggest preparation of age Analysis of Trade Receivables
- (d) Examine the mix of cash to credit sales

### (iv) Trade Payables Ratio -

- (a) Easing or tightening of credit by suppliers
- (b) Mix of cash to credit purchases

Express (iii) and (iv) above in terms of days. Take a year as being 365 days. In practice, it is customary to take the figure for Trade Receivables or Trade Payables at the year end and express the Trade Receivables/Trade Payables Ratios by the number of months' sales or purchases the figure represents.

General - Trade Payables Ratio should exceed Trade Receivables Ratio so as to take maximum advantage of finance provided. However, take note nature of business e.g. in <a href="supermarket">supermarket</a> business, there are cash sales and, therefore, no Trade Receivables while in the <a href="professional">professional</a> business, there are few Trade Payables, but normally a high debtor's figure.

### (v) Inventories

- (a) Over/undervaluation
- (b) Obsolete or slow moving Inventory
- (c) Second quality/sub-standard goods
- (d) Too much/too little to support level of business activity
- (e) Poor Inventory control

### **Definitions**

**Solvency** A business is said to be SOLVENT when it can meet its CURRENT AND FIXED LIABILITIES out of its TOTAL ASSETS

**Liquid** A business is said to be LIQUID when it can meet its CURRENT LIABILITIES out of its CURRENT ASSETS

### **SECTION 2**

### **Efficiency**

### (i) Return on Capital Employed

- (a) Compute in terms of MARKET VALUE of assets
- (b) Prime yardstick for measuring EFFICIENCY of business

### (ii) Net Asset Turnover

- (a) Utilisation of assets, but note incidence of costs to achieve this objective
- (b) Compute in conjunction with Profit/Sales Ratio to achieve (i) above

### (iii) Fixed Asset Turnover

- (a) High Ratio Greater efficiency in fixed asset utilisation
- (b) Low Ratio Poor efficiency. Remedy dispose of idle assets

### (iv) Sales to Net Current Assets

The amount of capital required achieving an additional RWF1 of sales, given no shortage of capacity

### **SECTION 3**

### **Profitability**

- (i) Gross Profit to Sales
  - (a) Use of comparison with previous years and other firms in the same industry
  - (b) Deviations
    - Manipulations in Inventory, purchases, sales
    - Changes in purchases/sales mix
    - Changes in raw materials costs with a corresponding
    - Change in sales prices
    - Poor cut-off

### (ii) Profit Margin on Sales

- (a) Compute with Net Asset Turnover above
- (b) Selling price too low/costs too high

### (iii) Other ratios, which are Significant in Analysis of Operating Statements.

- i.e. (i) Production Materials/Sales
  - (ii) Direct Labour/Sales
  - (iii) Employee Ratio Sales per employee

# Study Unit 25 Manufacturing Accounts Contents A. General B. Division of Costs C. Layout of a Manufacturing Account

### A. GENERAL

A manufacturing account is prepared in addition to the trading and profit and loss accounts. It is produced for internal use, mainly for the owners and managers of organisations.

### **B.** DIVISION OF COSTS

Costs in a manufacturing business are divided into different types. These can be defined as Prime Costs and Production Costs.

Cost of Production = Prime Cost + Factory Overheads+ Opening Work in Progress- Closing Work in Progress.

A direct cost is known as a prime cost,

### Examples:

- > direct materials
- > direct labour
- > direct expenses.

If a cost cannot easily be traced to the item being manufactured, then it is an indirect cost and will be included under indirect manufacturing costs.

**Examples of Indirect Costs:-**

- ➤ Wages to Cleaners
- > Rent of a factory
- > Factory lighting
- > Factory Power

Administration expenses include manager and administrative salaries, legal and accountancy fees, depreciation of machinery.

Selling and distribution expenses include sales staff salaries and commission, carriage outwards, depreciation of delivery vans, promotion and display expenses.

Financial charges include expenses items such as bank charges and discounts allowed, bad debts.

Administration expenses, selling and distribution expenses and financial charges are charged to the Profit and Loss account part of the manufacturing account.

Rent can be allocated as following in the manufacturing account:-

- > Selling and Distribution
- > Factory Part
- ➤ Administration Buildings

Only one figure of rent may be paid, and can be apportioned using a range of methods including

- > Floor area
- > Property valuations of each part of the buildings and land

# C. LAYOUT OF A MANUFACTURING ACCOUNT

**Company Name** 

# Manufacturing, Trading and Profit and Loss Account for the year ended 31 December 200X

	RWF	RWF	RWF
Raw Materials			
Opening Stock		XXX	
Purchases (Raw Materials)	XXXX		
Add: Carriage Inwards	XX		
_	XXXX		
Less Return Outwards	(xx)		
		XXXX	
	_		
Less: Closing Stock (Raw Materials)		(xx)	
	_		
Cost of Raw Materials consumed Direct Materials			XXXX
			XXX
Direct Expenses (Royalty)			XXX
PRIME COST		_	XXXX
FACTORY OVERHEADS:			
Factory rent and rates		XXX	
Fuel and power		XXX	
Indirect wages		XX	
Lubricants ( )		XXX	
Depreciation of plant and machinery		XXX	
	-		XXXX
		_	XXXX
WORK-IN-PROGRESS			
Opening Work-in-Progress (1.1.200x)		XXXX	
Less: Closing Work-in-Progress (31.12.200y)		(xxx)	
	_		XXX
PRODUCTION COST OF GOODS COMPLETED c/d		_	XXXX

(Trading Account) **Finished Goods** Sales XXXXLess: Cost of Goods Sold Opening Stock XXX Add: Production Cost of Goods Completed b/d XXXXXXXX Less: Closing Stock (xxx)(xxx)**GROSS PROFIT** XXX **Less: Expenses Administrative Expenses (Office expenses)** Office rent and rates e.g. Administrative salaries General administration expenses Depreciation of office furniture, office equipment **Selling and Distribution Expenses** e.g. Advertising expenses **Sales Commissions Carriage Outwards Financial Expenses** Discounts allowed e.g. **Bad Debts** Provisions for Bad Debts (xxx)XXX NET PROFIT FOR THE YEAR

Statement of Financial Position as at 31 December 200X

FIXED ASSETS		Accumulated Depreciation	Net Book Value
Machinery	XXXXX	XXX	XXXX
Office Equipment	XXXX	XXX	XXXX
	XXXXX	XXX	XXXX
CURRENT ASSETS			
Stock: Raw Materials		XXX	
Work in Progress		XX	
Finished Goods		XXX	
Debtors Less: Provisions for Bad Debts	XXX (XXX)		
Less. I Tovisions for Bad Deots	$(\Lambda\Lambda\Lambda)$	XXX	
Prepaid Expenses		XX	
Bank		XXX	
Cash		XXX	
Logg. CUDDENT LIADULTUES		XXXX	
Less: CURRENT LIABILITIES Creditors	XXX		
Accrued expenses	XX		
riceraea expenses		(xxx)	
Working Capital			xxx
		_	XXXX
FINANCED BY: Capital on 1.1.200x Add: Net Profit for the year			XXXX
•			XXX
		_	xxxx
Less: Drawings			(xxx)
			XXXX

# **BLANK**

Study Unit 26	
IPS	AS
Contents	
<b>A.</b>	Introduction
В.	IPSAS 1
C.	IPSAS 2
D.	IPSAS 12
Е.	IPSAS 3
F.	IPSAS 14
G.	IPSAS 17
Н.	IPSAS 31
I.	IPSAS 16
J.	IPSAS 19
К.	IPSAS 9 and 23

## A. INTRODUCTION

## **International Public Sector Accounting Standards (IPSASs)**

Recent years have seen ongoing efforts to codify a set of accounting standards that can be applied specifically to the public sector. Most of these have focused on variations of private sector accounting based on the IFRS regime. In some countries, such as the United Kingdom, New Zealand and Australia a national version of the IFRSs for the public sector has been prepared. However a set of international –public sector standards have also been developed, the IPSASs, and these are gaining increasing credibility across the globe. They have been adopted by a number of countries, including Rwanda, in theory although there is still a considerable amount of practical work to be done before they may be considered to be practically implemented. They have also been adopted by some leading international organisations such as the United Nations and the World Food Programme.

IPSASs have been in existence from 2000 but a major updating process on them took place in 2009. Recognising that cash accounting is still in place for the public sectors of many countries, there is a Cash-Basis IPSAS. There are also 32 accruals-based IPSASs in existence as at the end of 2011. Recognising that there are many countries that plan to transition from a cash to an accruals based method of accounting in the public sector, there is also a section of the IPSAS devoted to disclosures that could be made under a modified cash basis, which essentially provides guidance on the data that could be collected and disclosed as part of an interim step from one to the other.

The IPSAS are published by the IPSAS Board (IPSASB) which is part of the IFAC (International Federation of Accountants) organisation based in New York. In the same way as would be the case with an IFRS there will be a consultation process involving the issuance of an Exposure Draft for public comment before publication.

#### The 32 accruals-based IPSAS are:

- IPSAS 1—Presentation of Financial Statements
- IPSAS 2—Cash Flow Statements
- IPSAS 3—Accounting Policies, Changes in Accounting Estimates and Errors
- IPSAS 4—The Effects of Changes in Foreign Exchange Rates
- IPSAS 5—Borrowing Costs
- IPSAS 6—Consolidated and Separate Financial Statements
- IPSAS 7—Investments in Associates
- IPSAS 8—Interests in Joint Ventures
- IPSAS 9—Revenue from Exchange Transactions
- IPSAS 10—Financial Reporting in Hyperinflationary Economies
- IPSAS 11—Construction Contracts
- IPSAS 12—Inventories
- IPSAS 13—Leases
- IPSAS 14—Events after the Reporting Date
- IPSAS 15—Financial Instruments: Disclosure and Presentation
- IPSAS 16—Investment Property
- IPSAS 17—Property, Plant, and Equipment

IPSAS 18—Segment Reporting

IPSAS 19—Provisions, Contingent Liabilities and Contingent Assets

IPSAS 20—Related Party Disclosures

IPSAS 21—Impairment of Non-Cash-Generating Assets

IPSAS 22—Disclosure of Financial Information about the General

Government Sector

IPSAS 23—Revenue from Non-Exchange Transactions

(Taxes and Transfers)

IPSAS 24—Presentation of Budget Information in Financial Statements

IPSAS 25—Employee Benefits

IPSAS 26—Impairment of Cash-Generating Assets

IPSAS 27—Agriculture

IPSAS 28—Financial Instruments: Presentation

IPSAS 29—Financial Instruments: Recognition and Measurement

IPSAS 30—Financial Instruments: Disclosures

IPSAS 31—Intangible Assets IPSAS 32 – Service Concessions

There is an increasing recognition that good accounting is good accounting whether it be in the private or public sector, though there is also an understanding that the uses for which financial information is used is often different in each case. For example, financial information in the private sector is frequently prepared with the aim of meeting the needs of investors including shareholders whereas in the public sector it is more an aid to assisting in holding spenders of public funds accountable for their actions.

There are though many similarities in good practice. As a result, most of the accruals-based IPSASs are derived from an IFRS (the sequencing of this is important: normally an IFRS will come first and will be followed by an IPSAS that is derived from it). Whilst there will be some redrafting to take account of the specific needs of the public sector in a number of cases the most marked difference between an IFRS and its connected IPSAS is one of terminology (for example whereas an IFRS will talk about an Statement of Comprehensive Income an IPSASs will discuss a Statement of Financial Position or an IFRS will mention equity whereas an IPSAS will discuss net assets). Each IPSAS will explain how it is different in any material way from the IFRS from which it is derived. In common with IFRS, the IPSAS regime is an accounting and reporting tool, explaining both how to account for various transactions and also the level of disclosures that are required.

The exceptions to the general rule that an IPSAS is normally linked to an IFRS are as follows:

IPSAS 21: Impairment of Non-Cash Generating Assets – non-cash-generating assets are those which are not used for a commercial purpose, which covers many in the public sector

IPSAS 22: Disclosure of Financial Information about the General Government Sector

IPSAS 23: Revenue from non-exchange transactions, which gives guidance on how to account for taxes and transfers as revenues

IPSAS 24: Presentation of budget information in financial statements, which recognises that budgeting is an important method of ensuring accountability in the public sector whereas in the private sector it is more a method of internal control

## B. IPSAS 1

### **Presentation of Financial Statements - IPSAS 1**

IPSAS 1 ("Presentation of Financial Statements") gives general guidance as to the types of financial statements to be prepared in the public sector (along with IPSAS 2 on the cash flow statement). It is drawn primarily from IAS 1. It should be applied to all general purpose financial statements prepared and presented under the accrual basis of accounting in accordance with IPSASs. In common with most IPSASs, it applies to all public sector entities other than Government Business Enterprises which use IFRSs for their financial reporting.

It outlines that there are six basic components of financial statements namely a Statement of Financial Position, a Statement of Financial Performance, a statement of changes in net assets/equity, a cash flow statement, a comparison of budget and actual amounts (only if the budget is made publicly available) and the notes to the financial statements. It is important to emphasise that the disclosures in the notes are considered a fundamental part of the financial statements – but detailed guidelines on what should go into the notes for specific elements of the financial statements are found in individual IPSASs on the topics involved and not in IPSAS 1, which sets out high level contents only.

Many of these financial statements are similar to those in use within the private sector. One important difference however is the comparison of budget and actual amounts. This reflects the fact that in the public sector the budget has a greater and different significance than it does in the private sector. In particular it is a tool to help ensure accountability of those responsible for the control of resources and their effective, efficient and economic use. IPSAS 1 does not give detailed guidance on the budget v actual comparison statement which is covered in more detail within IPSAS 24, "Presentation of Budget Information in Financial Statements" (this is one of the few IPSASs for which there is no equivalent IFRS).

Entities are encouraged to present other information than that included in the financial statements to assist users in assessing the performance of the entity, its stewardship of assets and making an informed evaluation about decisions on the allocation of resources. Such information might include performance indicators, statements of service performance, program reviews and other reports by management. These areas will be further covered in the "Conceptual Framework" which is currently being prepared by IFAC to provide a framework within which future IPSASs will be prepared and current IPSASs possibly revised.

IPSAS 1 states that financial statements shall present fairly the financial position, financial performance, and cash flows of an entity. Fair presentation requires the faithful representation of the effects of transactions, other events, and conditions in accordance with the definitions and recognition criteria for assets, liabilities, revenue, and expenses set out in IPSASs. The application of IPSASs, with additional disclosures when necessary, is presumed to result in financial statements that achieve a fair presentation.

An entity whose financial statements comply with IPSASs shall make an explicit and unreserved statement of such compliance in the notes. Financial statements shall not be described as complying with IPSASs unless they comply with all the requirements of IPSASs – in other words selective application of IPSASs is not permitted.

In addition to the over-arching consideration of 'fair presentation' other important concepts are included, for example;

- that the financial statements are prepared on the basis that the entity is a 'going concern'
- that there is in normal circumstances consistency of presentation from one reporting period to the next
- the concept of materiality and aggregation of large numbers of transactions into classes for reporting purposes
- that the offsetting of assets and liabilities, or revenue and expenses, is not permitted unless specifically allowed or required by an IPSAS
- that comparative information for previous periods will be included in the financial statements unless an IPSAS allows or requires its non-inclusion (e.g. in the first reporting period for a new entity)

Much of the detailed guidance in IPSAS 1 replicates that found in IAS 1 and is therefore not replicated here. The main differences between the two are shown below:

- Commentary additional to that in IAS 1 has been included in IPSAS 1 to clarify the applicability of the Standard to accounting by public sector entities, e.g., discussion on the application of the going concern concept has been expanded.
- IAS 1 allows the presentation of either a statement showing all changes in net assets/equity, or a statement showing changes in net assets/equity, other than those arising from capital transactions with owners and distributions to owners in their capacity as owners. IPSAS 1 requires the presentation of a statement showing all changes in net assets/equity.
- IPSAS 1 uses different terminology, in certain instances, from IAS 1. The most significant examples are the use of the terms "statement of financial performance," and "net assets/equity" in IPSAS 1. The equivalent terms in IAS 1 are "income statement," and "equity".
- IPSAS 1 does not use the term "income," which in IAS 1 has a broader meaning than the term "revenue."
- IPSAS 1 contains commentary on timeliness of financial statements, because of the lack of an equivalent Framework in IPSASs (paragraph 69). However this may be revised once the Conceptual Framework is finalised.
- IPSAS 1 contains an authoritative summary of qualitative characteristics (based on the IASB framework) in Appendix A. Again, this may be revised once the Conceptual Framework is finalised.

## C. IPSAS 2

#### Cash Flow Statements – IPSAS 2

IPSAS 2 is drawn primarily from International Accounting Standard (IAS) 7, *Cash Flow Statements*. You should note that although cash flow statements are discussed in detail in IPSAS 2, IPSAS 1 on the presentation of financial statements also makes reference to them.

In practice, there are no significant differences between IPSAS 2 and IAS 7. However there are some differences in the detail, namely:

- Commentary additional to that in IAS 7 has been included in IPSAS 2 to clarify the applicability of the standards to accounting by public sector entities. IPSAS 2 uses different terminology, in certain instances, from IAS 7. The most significant examples are the use of the terms "revenue," "statement of financial performance," and "net assets/equity" in IPSAS 2. The equivalent terms in IAS 7 are "income," "income statement," and "equity."
- IPSAS 2 contains a different set of definitions of technical terms from IAS 7 (paragraph 8).
- In common with IAS 7, IPSAS 2 allows either the direct or indirect method to be used to present cash flows from operating activities. Where the direct method is used to present cash flows from operating activities, IPSAS 2 encourages disclosure of a reconciliation of surplus or deficit to operating cash flows in the notes to the financial statements (paragraph 29).

## **D. IPSAS 12**

#### **Inventories - IPSAS 12**

IPSAS 12 ("Inventories") is drawn substantially from IAS 2. As the name suggests, its objective is to prescribe the accounting treatment for inventories. Specifically it provides guidance on the calculation of cost and the subsequent recognition of inventories as expenses when they are consumed or sold. They also provide guidance on the write-down of inventories to their Net Realisable Value (in the case of inventories held for re-sale, defined as the future sales proceeds of any inventory less any future costs that would be incurred to make that sale happen).

The IPSAS outlines a number of situations where the rules outlined do not apply, for example:

- Work-in-progress on construction contracts (specific rules are in IPSAS 11)
- Financial instruments (see IPSASs 28 and 29)
- Biological assets (IPSAS 27)

The basic rule, as it is in IAS 2, is that inventories should be carried in the Statement of Financial Position (sometimes known as the Balance Sheet) until it is used or sold, at which point the inventory will be charged to the Statement of Financial Performance. The accounting is quite simple as the following example shows:

# Entity X, a public sector education establishment buys 20,000,000 RwF of fuel oil in December 2012, which it does not plan to use until 2013:

In the financial statements, the double entry for this transaction (assuming it is paid for in cash when purchased is):

DEBIT Inventories (Statement of Financial Position) 20,000,000 CREDIT Cash (20,000,000) When it is then used in 2013, the double entry would be:

DEBITExpenses (Statement of Financial Performance) 20,000,000 CREDIT Inventories (20,000,000)

Inventories in the public sector may take a number of different forms, some of them quite unusual. These include:

- Ammunition
- Consumable stores
- Maintenance materials
- Energy reserves
- Stocks of unissued currency

The cost of inventories shall comprise all costs of purchase, costs of conversion, and other costs incurred in bringing the inventories to their present location and condition. Costs of purchase includes any non-reclaimable taxes and import duties. If there are any conversion costs, such as would be the case with a publicly-owned manufacturing environment which takes raw materials and turns them into finished goods then any attributable overheads may also be added to the cost as long as these overhead costs are allocated in a systematic fashion.

The accounting treatment in IPSAS 12 is similar to that in IAS 2. Basically, when inventories are sold, exchanged, or distributed, the carrying amount of those inventories shall be recognized as an expense in the period in which the related revenue is recognized. If there is no related revenue, the expense is recognized when the goods are distributed or the related service is rendered.

There are only a few differences between IPSAS 12 and IAS 2. IPSAS 12 requires that where inventories are provided at no charge or for a nominal charge, they are to be valued at the lower of cost and current replacement cost (in the public sector it is not as unusual for inventories to move from one organisation to another on a free-of-charge basis as it is in the private sector). In addition the financial statement known as the 'Statement of Financial Performance' is known as the 'Income Statement' in IAS 2, which also uses the term 'income' rather than 'revenue'.

## E. IPSAS 3

## Accounting Policies, Changes in Accounting Estimates and Errors - IPSAS 3

IPSAS 3 ("Accounting Policies, Changes in Accounting Estimates and Errors") is drawn from IAS 8. The objective of this Standard is to prescribe the criteria for selecting and changing accounting policies, together with the (a) accounting treatment and disclosure of changes in accounting policies, (b) changes in accounting estimates, and (c) the corrections of errors. This Standard is intended to enhance the relevance and reliability of an entity's financial statements, and the comparability of those financial statements over time and with the financial statements of other entities.

In the public, as in the private, sector an entity has some discretion as to the accounting policies it adopts to most fairly represent the financial transactions of the business. Therefore it is important that there is some guidance laid out to ensure that there is an appropriate methodology for the adoption of accounting policies and also around how they are changed. Equally, mistakes will from time to time be made in the preparation of financial statements and they may not always be picked up in the audit subsequently. Therefore guidance is also required to ensure that if errors are not discovered until after the financial statements have been formally approved then there are appropriate measures adopted to react to the situation.

It should be noted that one of the allowable reasons for changing an accounting policy is the publication of a new IPSAS. Entities will always have a transition period during which they may move from the existing accounting treatment to that which is required by the new IPSAS. On the other hand the management of the entity may feel that a different policy is required because of changes that have taken place within the entity itself. Changes of accounting policy, which usually require restatement of comparative figures and opening balances should not be confused with changes in accounting estimate, which do not.

Estimates may often be used in government accounting for example estimated amounts of tax revenues, estimated bad debt provisions for uncollected debts or the obsolescence of inventory. When these estimates turn out to be in need of correction – and remember that an estimate is almost certain to be incorrect to some extent because the outcome is uncertain. These estimates should be corrected in the current financial period and not previous ones.

Errors can arise in respect of the recognition, measurement, presentation, or disclosure of elements of financial statements. Financial statements do not comply with IPSASs if they contain either material errors, or immaterial errors made intentionally to achieve a particular presentation of an entity's financial position, financial performance, or cash flows. Nevertheless some financial statements may inadvertently contain material errors which are not picked up. If they do and the financial statements have not yet been finalised then the drafts of these should of course be collected before publication. However if they are only picked up once the financial statements are approved then the correct accounting treatment is to adjust the comparative figures in the next year's financial statements and adjust the opening balances accordingly.

Once more the major differences between IPSAS 3 and IAS 8 mainly revolve around terminology. IPSAS 3 uses the terms 'Statement of Financial Performance', accumulated surplus or deficit and net assets/equity whereas in IAS 8 these are termed 'income statement', 'retained earnings' and 'equity'. Also IPSAS 3 talks of 'revenue', which is called 'income' in IAS 8. In addition, unlike IAS 8 IPSAS 3 does not require disclosures about earnings per share, which are not normally relevant in a public sector context.

## F. IPSAS 14

**Events after the reporting date - IPSAS 14** 

IPSAS 14, "Events after the reporting date", is drawn from IAS 10, "Events after the balance sheet date". Its objective is to prescribe;

- a) When an entity should adjust its financial statements for events after the reporting date: and
- b) The disclosures that an entity should give about the date when the financial statements were authorized for issue, and about events after the reporting date.

It also requires that an entity should not prepare its financial statements on a going concern basis if events subsequent to the reporting date mean that this is not appropriate.

Events after the reporting date may be analysed into adjusting and non-adjusting in nature. Adjusting events occur when information is received after the reporting date which gives more evidence about a condition that already existed at the reporting date. One example would be when a court case has been commenced against the entity where, say, a provision of 30,000,000 RwF has been established. If the court case is decided after the reporting date but before the financial statements are organised and the court finds that the entity is liable to make payments of 40,000,000 RwF then the financial statements should be adjusted accordingly.

Non-adjusting events are those which occur after the reporting date and, although significant, do not normally give evidence of a condition existing at the balance sheet date. Examples given by IPSAS 14 include a major fire after the reporting date that destroys a substantial asset, a major acquisition or disposal, changes in tax rates or tax laws, large falls in asset values or big foreign exchange losses. These non-adjusting events do not require the financial statements to be re-stated but they should be disclosed in the notes to the financial statements if they are material.

There are no major differences in principle between IPSAS 14 and IAS 10, although some extra guidance is given in the former to explain better how it applies to the private sector. Other than that the differences are once more largely in terminology.

## **G. IPSAS 17**

## **Property, Plant and Equipment - IPSAS 17**

IPSAS 17 ("Property, Plant and Equipment") is drawn primarily from IAS 16, which has the same name. It provides one of the major challenges when public sector accounting moves from a cash to an accruals basis for the first time. It is often a major exercise to assemble all the information required to accurately state an entity's Property, Plant and Equipment (PPE) values for the first time. It is also necessary to establish policies on depreciation, that is allocating the cost of the asset over the period in which it is expected to have a useful life and amortisation, which is effectively a write-down that must be made when an asset suffers a permanent diminution in value.

The objective of IPSAS 17 is to prescribe the accounting treatment for property, plant, and equipment so that users of financial statements can discern information about an entity's investment in this and the changes in such investment. The principal issues in accounting for

property, plant, and equipment are (a) the recognition of the assets, (b) the determination of their carrying amounts (a carrying amount is the value that the asset has in the Statement of Financial Position), and (c) the depreciation charges and impairment losses to be recognized in relation to them.

The Standard applies to all assets (except some which are specifically dealt with by other IPSAS) including some that are quite specific to the public sector such as specialist military equipment and infrastructure assets (these would be for example roads or bridges). It does not however apply to mining activities when mineral reserves such as oil or gas are depleted by uses. It does not apply either to biological assets (these include animals kept for resale or slaughter or crops grown for harvesting) which are dealt with by IPSAS 27. Other IPSAS also deal with assets in specific situations, such as IPSAS 16, which deals with properties held for investment purposes, or IPSAS 13 on leased assets.

As in private sector accounting, the general rules are that the cost of an item of property, plant, and equipment shall be recognized as an asset if, and only if:

- (a) It is probable that future economic benefits or service potential associated with the item will flow to the entity; and
- (b) The cost or fair value of the item can be measured reliably (fair value is the price at which the property could be exchanged between knowledgeable, willing parties in an arm's length transaction).

The cost of an item of property, plant, and equipment comprises:

- (a) Its purchase price, including import duties and non-refundable purchase taxes, after deducting trade discounts and rebates.
- (b) Any costs directly attributable to bringing the asset to the location and condition necessary for it to be capable of operating in the manner intended by management.
- (c) The initial estimate of the costs of dismantling and removing the item and restoring the site on which it is located, the obligation for which an entity incurs either when the item is acquired, or as a consequence of having used the item during a particular period for purposes other than to produce inventories during that period.

Only directly attributable costs may be capitalised as part of the asset value. IPSAS 17 says that these include:

- (a) The costs of employee benefits (as defined in the relevant international or national accounting standard dealing with employee benefits the IPSAS dealing with this is IPSAS 25) arising directly from the construction or acquisition of the item of property, plant, and equipment;
- (b) Costs of site preparation;
- (c) Initial delivery and handling costs;
- (d) Installation and assembly costs;
- (e) Costs of testing whether the asset is functioning properly, after deducting the net proceeds from selling any items produced while bringing the asset to that location and condition (such as samples produced when testing equipment); and
- (f) Professional fees.

An important element of IPSAS 17 is that entities that are making the transition to accruals accounting based on IPSAS for the first time have a five-year period to make that transition as far as the recognition of plant, property and equipment under this particular Standard is concerned.

Further, an entity that adopts accrual accounting for the first time in accordance with IPSASs shall initially recognize property, plant, and equipment at cost or fair value. For items of property, plant, and equipment that were acquired at no cost, or for a nominal cost, cost is the item's fair value as at the date of acquisition (this might be the case if for example an asset was gifted as part of a legacy or was transferred at no cost from another government department).

In such situations, the entity shall recognize the effect of the initial recognition of property, plant, and equipment as an adjustment to the opening balance of accumulated surpluses or deficits for the period in which the property, plant, and equipment is initially recognized.

Although IPSAS 17 is drawn primarily from IAS 16, *Property, Plant and Equipment*, as amended by IAS 16 (part of the *Improvements to IFRSs* which was issued in May 2008) there are some differences between the private and public sector versions of the Standard. As one detailed example, at the time of issuing IPSAS 17, the IPSASB has not yet considered the applicability of IFRS 5, *Non-current Assets Held for Sale and Discontinued Operations* to public sector entities; therefore, IPSAS 17 does not reflect amendments made to IAS 16 consequent upon the issue of IFRS 5.

However, the main differences between IPSAS 17 and IAS 16 (2003) are as follows:

- IPSAS 17 does not require or prohibit the recognition of heritage assets. An entity that recognizes heritage assets is required to comply with the disclosure requirements of this Standard with respect to those heritage assets that have been recognized and may, but is not required to, comply with other requirements of this Standard in respect of those heritage assets. IAS 16 does not have a similar exclusion. (A heritage asset is one which has particular historic or cultural significance, such as a Parliament building or an archaeological site which makes the use of conventional asset valuation rules of limited relevance)
- IAS 16 requires items of property, plant, and equipment to be initially measured at cost. IPSAS 17 states that where an item is acquired at no cost, or for a nominal cost, its cost is its fair value as at the date it is acquired.
- IAS 16 requires, where an enterprise adopts the revaluation model and carries items of property, plant, and equipment at revalued amounts, the equivalent historical cost amounts should be disclosed. This requirement is not included in IPSAS 17.
- Under IAS 16, revaluation increases and decreases may only be matched on an individual item basis. Under IPSAS 17, revaluation increases and decreases are offset on a class of asset basis (this could make a significant difference).
- IPSAS 17 contains transitional provisions for both the first time adoption and changeover from the previous version of IPSAS 17. IAS 16 only contains transitional provisions for entities that have already used IFRSs. Specifically, IPSAS 17 contains transitional provisions allowing entities to not recognize property, plant, and

equipment for reporting periods beginning on a date within five years following the date of first adoption of accrual accounting in accordance with IPSASs. The transitional provisions also allow entities to recognize property, plant, and equipment at fair value on first adopting this Standard. IAS 16 does not include these transitional provisions. This is an important concession in that it can sometimes be very difficult to assemble all the necessary data to allow the transition to an accruals-based approach to asset accounting and it allows public sector entities a significant amount of time to do so.

- IPSAS 17 contains definitions of "impairment loss of a non-cash-generating asset" and "recoverable service amount." IAS 16 does not contain these definitions. This is an important distinction. A non-cash generating asset is one that is not held for the generation of a commercial return and there are a number of these in use in the public sector which would not be the case in the private sector.
- IPSAS 17 uses different terminology, in certain instances, from IAS 16. The most significant examples are the use of the terms "statement of financial performance," and "net assets/equity" in IPSAS 17. The equivalent terms in IAS 16 are "income statement" and "equity." IPSAS 17 does not use the term "income," which in IAS 16 has a broader meaning than the term "revenue."

# H. INTANGIBLE ASSTS – IPSAS 31

This is one of the most recent IPSASs to be created and is based on International Accounting Standard (IAS) 38, *Intangible Assets* published by the International Accounting Standards Board (IASB). It also contains extracts from the Standing Interpretations Committee Interpretation 32 (SIC 32), *Intangible Assets—Web Site Costs*. It includes useful application guidance on how to deal with website costs and has a number of illustrative examples which show how accounting for intangible assets could be applied in various situations such as when a patent, copyright or license is acquired from a public sector entity.

The main differences between IPSAS 31 and IAS 38 are as follows:

- IPSAS 31 incorporates the guidance contained in the Standing Interpretation Committee's Interpretation 32, *Intangible Assets—Web Site Costs* as Application Guidance to illustrate the relevant accounting principles.
- IPSAS 31 does not require or prohibit the recognition of intangible heritage assets (as is also the case with tangible assets dealt with by IPSAS 17). An entity that recognizes intangible heritage assets is required to comply with the disclosure requirements of this Standard with respect to those intangible heritage assets that have been recognized and may, but is not required to, comply with other requirements of this Standard in respect of those intangible heritage assets. IAS 38 does not have similar guidance.
- IAS 38 contains requirements and guidance on goodwill and intangible assets acquired in a business combination. IPSAS 31 does not include this guidance.
- IAS 38 contains guidance on intangible assets acquired by way of a government grant.
   Paragraphs 50–51 of IPSAS 31 modify this guidance to refer to intangible assets acquired through non-exchange transactions. IPSAS 31 states that where an intangible

asset is acquired through a non-exchange transaction, the cost is its fair value as at the date it is acquired.

- IAS 38 provides guidance on exchanges of assets when an exchange transaction lacks commercial substance. IPSAS 31 does not include this guidance.
- The examples included in IAS 38 have been modified to better address public sector circumstances.
- IPSAS 31 uses different terminology, in certain instances, from IAS 38. The most significant examples are the use of the terms "revenue," "statement of financial performance," "surplus or deficit," "future economic benefits or service potential," "accumulated surpluses or deficits," "operating/operation," "rights from binding arrangements (including rights from contracts or other legal rights)," and "net assets/equity" in IPSAS 31. The equivalent terms in IAS 38 are "income," "statement of comprehensive income," "profit or loss," "future economic benefits," "retained earnings," "business," "contractual or other legal rights," and "equity."

## I. IPSAS 16

## **Investment Property – IPSAS 16**

IPSAS 16 is drawn primarily from International Accounting Standard (IAS) 40 (Revised 2003), *Investment Property*. In common with some other IPSASs, there are some transitional arrangements that apply when an entity adopts accrual accounting for the first time in accordance with IPSASs. These state that in such circumstances the entity shall initially recognize investment property at cost or fair value. For investment properties that were acquired at no cost, or for a nominal cost, cost is the investment property's fair value as at the date of acquisition. The entity should recognize the effect of the initial recognition of investment property as an adjustment to the opening balance of accumulated surpluses or deficits for the period in which accrual accounting is first adopted in accordance with IPSASs.

In terms of the comparison of IPSAS 16 to IAS 40 (2003), *Investment Property*, the IPSAS notes that the IPSASB has not yet considered the applicability of IFRS 4, *Insurance Contracts*, and IFRS 5, *Non-current Assets* 

Held for Sale and Discontinued Operations, to public sector entities; therefore IPSAS 16 does not reflect amendments made to IAS 40 consequent upon the issue of those IFRSs.

The other main differences between IPSAS 16 and IAS 40 are as follows:

- IPSAS 16 requires that investment property initially be measured at cost and specifies that where an asset is acquired for no cost or for a nominal cost, its cost is its fair value as at the date of acquisition. IAS 40 requires investment property to be initially measured at cost.
- There is additional commentary to make clear that IPSAS 16 does not apply to property held to deliver a social service that also generates cash inflows. Such property is accounted for in accordance with IPSAS 17, *Property, Plant, and Equipment*.

- IPSAS 16 contains transitional provisions for both the first time adoption and changeover from the previous version of IPSAS 16. IAS 40 only contains transitional provisions for entities that have already used IFRSs.
- IFRS 1 deals with first time adoption of IFRSs. IPSAS 16 includes additional transitional provisions that specify that when an entity adopts the accrual basis of accounting for the first time and recognizes investment property that was previously unrecognized, the adjustment should be reported in the opening balance of accumulated surpluses or deficits.
- Commentary additional to that in IAS 40 has been included in IPSAS 16 to clarify the applicability of the standards to accounting by public sector entities.
- IPSAS 16 uses different terminology, in certain instances, from IAS 40. The most significant example is the use of the term "statement of financial performance" in IPSAS 16. The equivalent term in IAS 40 is "income statement." In addition, IPSAS 16 does not use the term "income," which in IAS 40 has a broader meaning than the term "revenue."

## J. IPSAS 19

## Provisions, Contingent Liabilities and Contingent Assets – IPSAS 19

This International Public Sector Accounting Standard (IPSAS) is drawn primarily from International Accounting Standard (IAS) 37 (1998), *Provisions, Contingent Liabilities and Contingent Assets*. It includes guidance on what action should be taken when transitioning to using IPSAS 19 for the first time, namely that the effect of adopting this Standard shall be reported as an adjustment to the opening balance of accumulated surpluses/(deficits) for the period in which the Standard is first adopted. Entities are encouraged, but not required, to (a) adjust the opening balance of accumulated surpluses/(deficits) for the earliest period presented, and (b) to restate comparative information. If comparative information is not restated, this fact shall be disclosed.

There are some differences between IPSAS 19 and IAS 37 as follows:

- IPSAS 19 includes commentary additional to that in IAS 37 to clarify the applicability of the standards to accounting by public sector entities. In particular, the scope of IPSAS 19 clarifies that it does not apply to provisions and contingent liabilities arising from social benefits provided by an entity for which it does not receive consideration that is approximately equal to the value of the goods and services provided directly in return from recipients of those benefits (this is to take account of the fact that public sector entities often provide goods or services that are "free at the point of delivery" to the end user or at least provided in return for consideration that is below normal market values). However, if the entity elects to recognize provisions for social benefits, IPSAS 19 requires certain disclosures in this respect.
  - The scope paragraph in IPSAS 19 makes it clear that while provisions, contingent liabilities, and contingent assets arising from employee benefits are excluded from the scope of the Standard, the Standard, however, applies to provisions, contingent liabilities, and contingent assets arising from termination benefits that result from a restructuring dealt with in the Standard.

- IPSAS 19 uses different terminology, in certain instances, from IAS 37. The most significant examples are the use of the terms "revenue" and "statement of financial performance" in IPSAS 19. The equivalent terms in IAS 37 are "income" and "income statement."
- The Implementation Guidance included in IPSAS 19 has been amended to be more reflective of the public sector.
- IPSAS 19 contains an Illustrated Example that illustrates the journal entries for recognition of the change in the value of a provision over time, due to the impact of the discount factor (the discount factor measures the way that time affects the value of money and is built into the calculations of long-term provisions).

## K. IPSASs 9 and 23

# Accounting for revenues in the public sector (IPSASs 9 and 23)

There are two IPSASs in particular that focus on accounting for revenues in the public sector. IPSAS 9 deals with accounting for what is known as exchange transactions and IPSAS 23 deals with accounting for non-exchange transactions, especially taxes and transfers. As IPSAS 23 has no IFRS equivalent it will be necessary to discuss this in more detail than some other IPSASs.

# What is the difference between exchange and a non-exchange transactions?

Exchange transactions are transactions in which one entity receives assets or services, or has liabilities extinguished, and directly gives approximately equal value (primarily in the form of cash, goods, services, or use of assets) to another entity in exchange. This might be thought of as being equivalent to a commercial transactions which explains why this IPSAS is based on an IFRS (IAS 18, *Revenue*). So when, for example, a public sector provides goods and/or services for which it receives in return a payment that is related to their market value then it should apply IPSAS 9 in its accounting treatment.

If on the other hand there is no exchange of approximately equal value then IPSAS 23 will apply – such transactions will be described as 'non-exchange' in nature. This will be the case for many public sector transactions. For example when governments raise taxation revenues, there is no direct correlation between them and consequent expenditures. Although the taxpayer will rightly expect 'value' from their tax contributions, it is not normally possible to directly match their individual contributions to say expenditures on health, education, defence or many other public services.

# **IPSAS 9 – Exchange Transactions**

As already mentioned these have a similar nature to commercial transactions and are therefore based on IAS 18. IPSAS 9 reminds us that revenue is recognised when it is probable that future economic benefits or service potential will flow to the entity and when such benefits can be measured reliably.

There are no significant variations between IPSAS 9 and IAS 18, with the differences in detail being as follows:

- The title of IPSAS 9 differs from that of IAS 18, and this difference clarifies that IPSAS 9 does not deal with revenue from non-exchange transactions.
- The definition of "revenue" adopted in IPSAS 9 is similar to the definition adopted in IAS 18. The main difference is that the definition in IAS 18 refers to ordinary activities (IPSAS 9 makes no such distinction).
- Commentary additional to that in IAS 18 has also been included in IPSAS 9 to clarify the applicability of the standards to accounting by public sector entities.
- IPSAS 9 uses different terminology, in certain instances, from IAS 18. The most significant example is the use of the term "net assets/equity" in IPSAS 9. The equivalent term in IAS 18 is "equity."

## **IPSAS 23 – Non-Exchange Transactions**

The introduction to IPSAS 23 notes that the majority of government revenues is generated in the form of taxes and transfers but that, until the passing of the Standard, there was no specific guidance in how to deal with transactions involving such items.

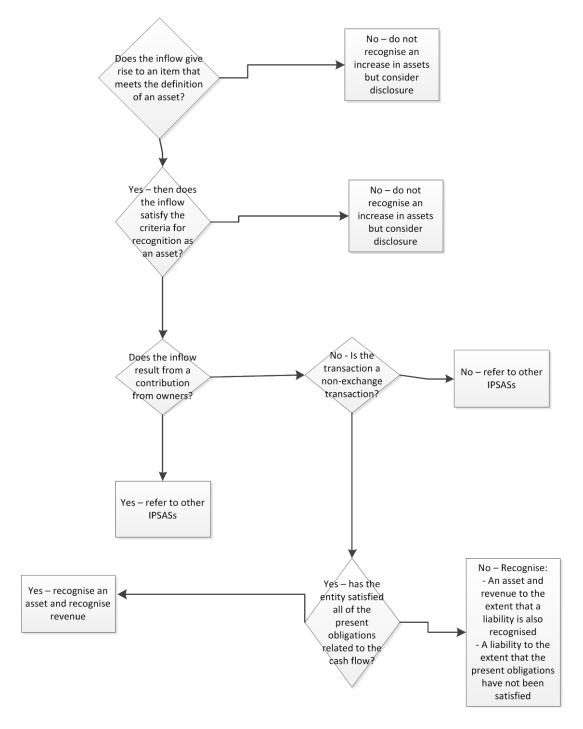
## In summary, IPSAS 23:

- (a) Takes a transactional analysis approach whereby entities are required to analyse inflows of resources from non-exchange transactions to determine if they meet the definition of an asset and the criteria for recognition as an asset, and if they do, determine whether a liability is also required to be recognized;
- (b) Requires that assets recognized as a result of a non-exchange transaction initially be measured at their fair value as at the date of acquisition;
- (c) Requires that liabilities recognized as a result of a non-exchange transaction be recognized in accordance with the principles established in IPSAS 19, *Provisions, Contingent Liabilities and Contingent Assets*;
- (d) Requires that revenue equal to the increase in net assets associated with an inflow of resources be recognized;
- (e) Provides specific guidance that addresses:
  - (i) Taxes; and
  - (ii) Transfers, including:
  - a. Debt forgiveness and assumption of liabilities;
  - b. Fines:
  - c. Bequests;
  - d. Gifts and Donations, including goods in-kind;
  - e. Services in-kind;
- (f) Permits, but does not require, the recognition of services in-kind; and
- (g) Requires disclosures to be made in respect of revenue from non-exchange transactions.

An entity will recognize an asset arising from a non-exchange transaction when it gains control of resources that meet the definition of an asset and satisfy the recognition criteria. Contributions from owners do not give rise to revenue, so each type of transaction is analysed, and any contributions from owners are accounted for separately. Consistent with

the approach set out in this Standard, entities will analyse non-exchange transactions to determine which elements of general purpose financial statements will be recognized as a result of the transactions.

Two kinds of revenue transaction are relevant within the framework of IPSAS 23. The first is when an asset comes under the control of an entity without an approximately equivalent exchange taking place in return. This would be the case when for example an asset is transferred to an organisation free of charge (or, if there is a charge, it is significantly below market value). In such circumstances a simple yes/no decision tree needs to be followed which is illustrated below.



Simplistically summarised, the flowchart shows that in certain circumstances when a non-exchange transaction takes place then it creates both an asset and also revenue. For example, if an entity were given an asset for which they paid nothing but its market value was worth 5,000,000 RwF then the double entry for this would be to create an asset of 5,000,000 RwF and to recognise revenue (as a credit entry) also of 5,000,000 RwF. However, if the entity incurs a liability for that asset which is below its market value then the revenue should be reduced to the extent of that liability.

#### Revenue from taxes

The general rule is that an entity shall recognize an asset in respect of taxes when the taxable event occurs and the asset recognition criteria are met. The definition of an asset is met when the entity controls the resources as a result of a past event (the taxable event) and expects to receive future economic benefits or service potential from those resources. In addition, it must be probable that the inflow of resources will occur and that their fair value can be reliably measured.

Taxation revenue arises only for the government that imposes the tax, and not for other entities. For example, where the Rwandan government imposes a tax that is collected by the RRA, assets and revenue accrue to the government, not the taxation agency which is effectively acting as a collection agency on behalf of government.

Taxes do not satisfy the definition of contributions from owners, because the payment of taxes does not give the taxpayers a right to receive (a) distributions of future economic benefits or service potential by the entity during its life, or (b) distribution of any excess of assets over liabilities in the event of the government being wound up. Nor does the payment of taxes provide taxpayers with an ownership right in the government that can be sold, exchanged, transferred, or redeemed.

On the other hand, taxes satisfy the definition of a non-exchange transaction because the taxpayer transfers resources to the government, without receiving approximately equal value directly in exchange. While the taxpayer may benefit from a range of social policies established by the government, these are not provided directly in exchange as consideration for the payment of taxes.

Recognition of taxation revenue is based on the time at which the taxable event takes place, examples of which are when:

- (a) Income tax is the earning of assessable income during the taxation period by the taxpayer;
- (b) Value-added tax is the undertaking of taxable activity during the taxation period by the taxpayer;
- (c) Goods and services tax is the purchase or sale of taxable goods and services during the taxation period;
- (d) Customs duty is the movement of dutiable goods or services across the customs boundary;
- (e) Property tax is the passing of the date on which the tax is levied, or the period for which the tax is levied, if the tax is levied on a periodic basis.

## Other types of non-exchange revenue

**Fines** are economic benefits or service potential received or receivable by a public sector entity, from an individual or other entity, as determined by a court or other law enforcement body, as a consequence of the individual or other entity breaching the requirements of laws or regulations.

Fines normally require an entity to transfer a fixed amount of cash to the government, and do not impose on the government any obligations which may be recognized as a liability. As such, fines are recognized as revenue when the receivable meets the definition of an asset and satisfies the criteria for recognition as an asset which have already been discussed. Where an entity collects fines in the capacity of an agent, the fine will not be revenue of the collecting entity. Assets arising from fines are measured at the best estimate of the inflow of resources to the entity.

Sometimes a **bequest** may be made to a government entity. A bequest is a transfer made according to the provisions of a deceased person's will. The past event giving rise to the control of resources embodying future economic benefits or service potential for a bequest occurs when the entity has an enforceable claim, for example on the death of the person making the bequest.

.

Bequests that satisfy the definition of an asset are recognized as assets and revenue when it is probable that the future economic benefits or service potential will flow to the entity, and the fair value of the assets can be measured reliably. Determining the probability of an inflow of future economic benefits or service potential may be problematic if a period of time elapses between the death of the testator and the entity receiving any assets.

The entity will need to determine if the deceased person's estate is sufficient to meet all claims on it, and satisfy all bequests. If the will is disputed, this will also affect the probability of assets flowing to the entity. Therefore it can be seen that asset and revenue recognition is not always a straightforward situation with bequests. It is necessary to obtain an estimate of the fair value of bequeathed assets, for example by obtaining the latest market values for assets bequeathed.

#### **Disclosures**

Both IFRSs and IPSASs are as much about disclosure as they are about accounting treatment. IPSAS 23 has a list of disclosure requirements that apply specifically to non-exchange transactions. These include a requirement to disclose the following details:

- Either on the face of, or in the notes to, the general purpose financial statements:
  - (a) The amount of revenue from non-exchange transactions recognized during the period by major classes showing separately:
  - (i) Taxes, showing separately major classes of taxes; and
  - (ii) Transfers, showing separately major classes of transfer revenue.
  - (b) The amount of receivables recognized in respect of non-exchange revenue;
  - (c) The amount of liabilities recognized in respect of transferred assets subject to conditions
  - (d) The amount of assets recognized that are subject to restrictions and the nature of those restrictions; and
  - (e) The existence and amounts of any advance receipts in respect of non-exchange transactions.
- An entity shall disclose in the notes to the general purpose financial statements:

- (a) The accounting policies adopted for the recognition of revenue from non-exchange transactions;
- (b) For major classes of revenue from non-exchange transactions, the basis on which the fair value of inflowing resources was measured;
- (c) For major classes of taxation revenue that the entity cannot measure reliably during the period in which the taxable event occurs, information about the nature of the tax; and
- (d) The nature and type of major classes of bequests, gifts, and donations.